Day Break

Wednesday, 10 May 2017



Economy

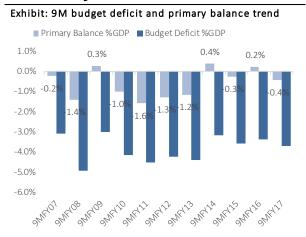


Exhibit: Tax Revenue Collection trend (PKRtrn)

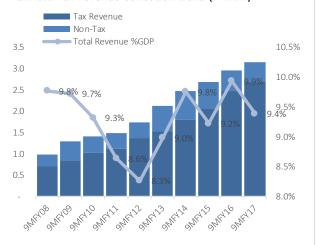
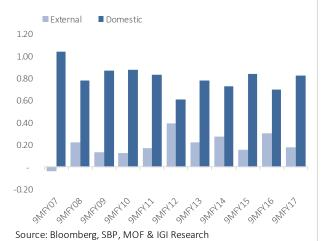


Exhibit: Budget Financing



Analyst

Syed Daniyal Adil daniyal.adil@igi.com.pk Tel: (+92-21) 111-234-234 Ext.: 973

Fiscal Balance

Non-tax revenue sourcing the risk on fiscal side

- Fiscal deficit for the 9MFY17 period rose by +22.65%YoY to PKR 1.24tn (or +3.7% of GDP) compared to PKR 1.01tn (or +3.4% of the GDP) in 9MFY16.
- Reflecting sluggish growth in economic activity and onset of deflationary pressures, country's total revenue in 9MFY17 rose to PKR 3.15tn (or +9.4% of GDP); growing by +6.2%YoY compared to a growth of +10.4%YoY in 9MFY16 (or +9.9% of GDP).
- Total expenditure swelled to PKR 4.38trn (+13.1% of GDP), growing by +10.4%YoY compared to a growth rate of +6.4%YoY in the same period FY16
- Disregarding the base effect, the burden of financing the deficit is being shifted from the external to domestic sources, with banks being the largest source of funding.

Fiscal deficit deteriorates on sluggish tax revenue collection

Fiscal deficit for the 9MFY17 period rose by +22.65%YoY to PKR 1.24tn (or +3.7% of GDP) compared to PKR 1.01tn (or +3.4% of the GDP) in 9MFY16. Higher development and security related expenditure amidst declining tax/non-tax revenue, led to increase in overall fiscal deficit. We foresee higher probability of government exceeding its fiscal deficit target of PKR 1.28trn (or 3.8% of GDP) in FY17.

Exhibit:

Budget Balance

•						
PKRbn	9MFY17	9MFY16	%YoY	3QFY17	2QFY17	1QFY17
Budget Deficit	1,238	1,009	23%	439	361	438
Financing	1,238	1,009	23%	439	361	438
External	220	223	-1%	- 21	172	69
Domestic	1,018	786	29%	460	189	369
As a %GDP						
Budget Deficit	3.7%	3.4%		1.3%	1.1%	1.3%
Financing	3.7%	3.4%		1.3%	1.1%	1.3%
External	0.7%	0.7%		-0.1%	0.5%	0.2%
Domestic	3.0%	2.6%		1.4%	0.6%	1.1%

Sluggish growth in non-tax revenue hampered total revenue generation...

Reflecting sluggish growth in economic activity and onset of deflationary pressures, country's total revenue in 9MFY17 rose to PKR 3.15tn (or +9.4% of GDP); growing by +6.2%YoY compared to a growth of +10.4%YoY in 9MFY16 (or +9.9% of GDP). The slowdown in overall revenue growth is attributed to the decline witnessed in non-tax revenues, which slipped by -6.2%YoY. Major drag on non-tax revenues came from reduction in surplus from State Bank of Pakistan (SBP) profits (down by 18%YoY, to PKR 145bn), despite receiving USD ~550mn (PKR 58bn) under Coalition Support Fund (CSF). On a quarterly basis, total revenue stood at +3.4% of GDP (PKR 9.53tn) compared to +3.4% in 2QFY17 and +2.6% in 1QFY17.



Exhibit:

Revenue

PKRbn	9MFY17	9MFY16	%YoY	3QFY17	2QFY17	1QFY17
Total Revenue	3,146	2,962	6%	1,155	1,128	862
Tax Revenue	2,694	2,481	9%	953	991	751
Non-Tax	451	481	-6%	202	138	112
As a %GDP						
Total Revenue	9.4%	9.9%		3.4%	3.4%	2.6%
Tax Revenue	8.0%	8.3%		2.8%	3.0%	2.2%
Non-Tax	1.3%	1.6%		0.6%	0.4%	0.3%

...and expenditure edged higher on the back of rising PSDP expenditure

In 9MFY17, total expenditure swelled to PKR 4.38trn (+13.1% of GDP), growing by +10.4%YoY compared to a growth rate of +6.4%YoY in the same period FY16. The hike in growth rate has primarily been influenced by Public Sector Development Projects (PSDP) expenditure, which grew by +19.8%YoY – total PSDP utilisation against the budgeted amount of PKR 1.67trn stood at ~44%. Current expenditure grew by +5.8%YoY and dropped to +10.8% of GDP compared to +11.4% in 9MFY16. On a quarterly basis, total expenditure as a percentage of GDP stood at +4.8% in 3QFY17 compared to +4.4% in 2QFY17 and +3.9% in 1QFY17.

Exhibit:

Expenditure booked

PKRbn	9MFY17	9MFY16	%YoY	3QFY17	2QFY17	1QFY17
Total	4,384	3,971	10%	1,594	1,490	1,300
Current	3,605	3,407	6%	1,364	1,171	1,071
Interest	1,094	1,079	1%	447	233	414
Defense	536	483	11%	199	185	151
Development	770	710	8%	279	300	191
PSDP	747	623	20%	301	279	167
As a %GDP						
Total	13.1%	13.3%		4.8%	4.4%	3.9%
Current	10.8%	11.4%		4.1%	3.5%	3.2%
Interest	3.3%	3.6%		1.3%	0.7%	1.2%
Defense	1.6%	1.6%		0.6%	0.6%	0.5%
Development	2.3%	2.4%		0.8%	0.9%	0.6%
PSDP	2.2%	2.1%		0.9%	0.8%	0.5%

Domestic sector funding the major chunk of deficit

Disregarding the base effect, the burden of financing the deficit is being shifted from the external to domestic sources, with banks being the largest source of funding. In 9MFY17, external financing decreased by -1.24%YoY whereas domestic financing increased by +29.42%. Within the domestic sector, both banks and non-bank sources increased financing by about ~+30%YoY each. However, it is worth noting that financing from the external sector increased by more than ~+60%YoY last year same period. Thus, the decrease in growth rate of external financing does not necessarily indicate a shift.



Rising primary deficit to burden country's public debt

For the 9MFY17, country's primary balance recorded a deficit of 0.4% of the GDP compared to a surplus of 0.2% in 9MFY16. Key reason, as we highlighted, is sluggish growth in tax revenue. Going forward, although 4Q is expected to record higher growth in tax revenues, but so would the country's expenditure given low utilisation of PSDP funds. As per government FY17 budget target of total expenditure at PKR 4.39trn, PKR 4.38trn or 99.7% have been used. Henceforth, for government to contain budget deficit under 4% (budget deficit target of 3.8% in FY17) seems relatively unachievable.

Moreover, with primary balance in deficit; low nominal growth rate estimated in FY17 will add pressure on government debt. As of latest, country's gross public debt as at Dec-16 stood at PKR 20.3trn. In terms of funding the deficit, we see banks to be major financier primarily in the view of declining foreign debt inflows.



Important Disclaimer and Disclosures

Research Analyst(s) Certification: The Research Analyst(s) hereby certify that the views about the company/companies and the security/securities discussed in this report accurately reflect his or her or their personal views and that he/she has not received and will not receive direct or indirect compensation in exchange for expressing specific recommendations or views in this report. The analyst(s) is principally responsible for the preparation of this research report and that he/she or his/her close family/relative does not own 1% or more of a class of common equity securities of the following company/companies covered in this report.

Disclaimer: The information and opinions contained herein are prepared by IGI Finex Securities Limited and is for information purposes only. Whilst every effort has been made to ensure that all the information (including any recommendations or opinions expressed) contained in this document (the information) is not misleading or unreliable, IGI Finex Securities Limited makes no representation as to the accuracy or completeness of the information. Neither, IGI Finex Securities Limited nor any director, officer or employee of IGI Finex Securities Limited shall in any manner be liable or responsible for any loss that may be occasioned as consequence of a party relying on the information. This document takes no account of the investment objectives, financial situation and particular needs of investors, who shall seek further professional advice before making any investment decision. This document and the information may not be reproduced, distributed or published by any recipient for any purpose. This report is not directed or intended for distribution to, or use by any person or entity not a client of IGI Finex Securities Limited, else directed for distribution.

Rating system: IGI Finex Securities employs three tier ratings system, depending upon expected total return (return is defined as capital gain exclusive of tax) of the security in stated time period, as follows:

Recommendation	ecommendation Rating System		
Buy	If target price on aforementioned security(ies) is more than 10%, from its last closing price(s)		
Hold	If target priceon aforementioned security(ies) is in between -10% and 10%, from its last closing price(s)		
Sell	If target price on aforementioned security(ies) is less than -10%, from its last closing price(s)		

Risk: Investment in securities are subject to economic risk, market risk, interest rate risks, currency risks, credit risks, political and geopolitical risks. The performance of company(ies) covered herein mightunfavorably be affected by multiple factors including, business, economic, and political conditions. Hence, there is no assurance or guarantee that estimates, recommendation, opinion, etc. given about the security(ies)/company(ies) in the report will be achieved.

Basic Definitions and Terminologies used: Target Price: A price target is the projected price level of a financial security stated by an investment analyst or advisor. It represents a security's price that, if achieved, results in a trader recognizing the best possible outcome for his investment. Market Cap.: Market capitalization is calculated by multiplying a company's shares outstanding by current trading price. ROE: Return on equity is the amount of net income returned as a percentage of shareholders' equity. P/E: Price to Earnings ratio of a company's share price to its per-share earnings. P/B: Price to Book ratio used to compare a stock's market value to its book value. DY: The dividend yield is dividend per share, divided by the price per share.

IGI Finex Securities Limited Research Analyst(s)

Research Identity Number: BRP009 © Copyright 2016 IGI Finex Securities Limited





Contact Details

Research Team

Saad Khan Deputy Head of Research Tel: (+92-21) 111-234-234 Ext: 810 saad.khan@igi.com.pk Abdullah Farhan Research Analyst Tel: (+92-21) 111-234-234 Ext: 912 abdullah.farhan@igi.com.pk Jawad Ameer Ali Research Analyst Tel: (+92-21) 111-234-234 Ext: 816 jawad.ameer@igi.com.pk Anjali Kukreja Research Analyst Tel: (+92-21) 111-234-234 Ext: 957 anjali.kukreja@igi.com.pk Umesh Solanki Database Manager Tel: (+92-21) 111-234-234 Ext: 974 umesh.solanki@igi.com.pk

Equity Sales

Faisal Jawed Khan Head of Equities Tel: (+92-21) 35301779 faisal.jawed@igi.com.pk Zaeem Haider Khan Regional Head (North) Tel: (+92-42) 35777863-70 zaeem.haider@igi.com.pk Muhammad Naveed Tel: (+92-51) 2604861-62 muhammad.naveed@igi.com.pk Branch Manager (Islamabad) Branch Manager (Faisalabad) gul.hussain@igi.com.pk Gul Hussain Tel: (+92-41) 2540843-45 Asif Saleem Branch Manager (RY Khan) Tel: (+92-68) 5871652-56 asif.saleem@igi.com.pk Mehtab Ali Branch Manager (Multan) Tel: (+92-61) 4512003 mahtab.ali@igi.com.pk Zeeshan Kayani Branch Manager (Abbottabad) Tel: (+92-992) 408243-44 zeeshan.kayani@igi.com.pk

IGI Finex Securities Limited

Trading Rights Entitlement Certificate (TREC) Holder of Pakistan Stock Exchange Limited | Corporate member of Pakistan Mercantile Exchange Limited

Head Office

Suite No 701-713, 7th Floor, The Forum, G-20, Khayaban-e-Jami Block-09, Clifton, Karachi-75600 UAN: (+92-21) 111-444-001 | (+92-21) 111-234-234 Fax: (+92-21) 35309169, 35301780

Website: w w w .igisecurities.com.pk

Stock Exchange Office

Room # 719, 7th Floor, KSE Building, Stock Exchange Road, Karachi. Tel: (+92-21) 32429613-4, 32462651-2 , Fax: (+92-21) 32429607

Lahore Office

5-F.C.C. Ground Floor, Syed Maratib Ali Road, Gulberg II, Lahore Tel: (+92-42) 35777863-70, 35876075-76 Fax: (+92-42) 35763542

Faisalabad Office

Room #: 515-516, 5th Floor, State Life Building, 2- Liaqat Road, Faisalabad Tel: (+92-41) 2540843-45 Fax: (+92-41) 2540815

Multan Office

Mezzanine Floor, Abdali Tower, Abdali Road, Multan Phone: (92-992) 408243 - 44

Islamabad Office

Mezzanine Floor, Office 5, 6 & 7, Kashmir Plaza, Block- B, Jinnah Avenue, Blue Area, Islamabad Tel: (+92-51) 2604861-2, 2604864, 2273439 Fax: (+92-51) 2273861

Rahim Yar Khan Office

Plot # 12, Basement of Khalid Market, Model Town, Town Hall Road, Rahim Yar Khan Tel: (+92-68) 5871653-6, 5871652 Fax: (+92-68) 5871651

Abbottabad Office

Ground Floor, Al Fatah ShoppinigCenter , Opp. Radio Station, MansehraRoad, Abbottabad Phone: (+92-99) 2408243 - 44



A Packages Group Company