# **Day Break**

Monday, 25 November 2019



# **Economy**

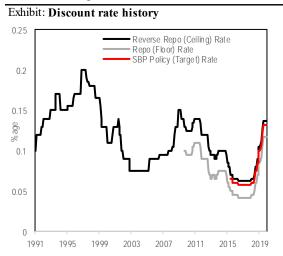


Exhibit: Policy rate decision				
Date	Ceiling	Floor	Target Rate	Chg. (bps)
11'14	9.50%	7.00%		
01'15	8.50%	6.00%		
03'15	8.00%	5.50%		
05'15	7.00%	5.00%	6.50%	
09'15	6.50%	4.50%	6.00%	-50
05'16	6.25%	4.25%	5.75%	-25
01'18	6.50%	4.50%	6.00%	25
05'18	7.00%	5.00%	6.50%	50
07'18	8.00%	6.00%	7.50%	100
10'18	9.00%	7.00%	8.50%	100
12'18	10.50%	8.50%	10.00%	150
02'19	10.75%	8.75%	10.25%	25
04'19	11.25%	9.25%	10.75%	50
05'19	12.75%	10.75%	12.25%	150
07'19	13.75%	11.75%	13.25%	100
11'19	13.75%	11.75%	13.25%	0

## **Monetary Policy**

# Staying Cautious Policy Rate Kept Unchanged For Now; Monetary Easing Likely To Start From Mar-20 Onwards

- In latest Monetary Policy Committee (MPC) meeting held on 22nd Nov, 2019 the State Bank of Pakistan (SBP) left the policy rate unchanged at 13.25%.
- Nevertheless, the motivation behind the current decision is rather precautionary in nature, which comes despite mild improvements witnessed in general economic indicators. In addition to this SBP inflation projections remain relatively unchanged at 11-12% despite rebased and changed methodology in CPI index.
- On inflation outlook we expect headline CPI to average 10-10.5% compared to SBP target of 11-12% and IMF revised target of 11%. While from Mar-20 onwards, inflation is expected to drop close to single digit, henceforth we are of the view that SBP is likely to start policy rate reversal from Mar-20 onwards.

#### SBP left key policy rate unchanged at 13.25%

In latest Monetary Policy Committee (MPC) meeting held on 22nd Nov, 2019 the State Bank of Pakistan (SBP) left the policy rate unchanged at 13.25%. To recall, the current monetary tightening cycle had begun from Jan-18 at 6.0% to 13.25% currently, making it one of the prolonged monetary tightening cycle. Nevertheless, the motivation behind the current decision is rather precautionary in nature, which comes despite significant improvements witnessed in general economic indicators.

In addition to this SBP inflation projections remain unchanged at 11-12% despite rebased and changed methodology in CPI index. Moreover, future guidance on interest rates remain tilted toward anchoring down inflation and its expectations. In addition to MPC the SBP governor later held a meeting discussing country's current economic dynamics and the decision making at MPC. While addressing SBP governor notified on fiscal accounts

#### Inflation outlook remain benign...

- High m/m changes in headline inflation was largely fueled by 'temporary factors' led by food supply disruption and then partly due to second round effects of administrative price increases.

Exhibit: m/m Food Prices (%age)

	10'19	09'19	08'19	07'19	06'19	05'19	04'19	03'19	02'19	01'19	12'18	11'18	10'18
Food (Urban)	1.40	2.00	3.10	1.00	-0.30	1.30	1.30	2.50	2.30	0.30	-1.80	-0.20	2.60
Food (Rural)	2.60	1.80	2.90	1.70	0.70	0.60	0.60	3.30	1.70	0.00	-1.40	-0.70	3.00
WPI (food)	1.70	3.50	1.10	-0.30	0.10	1.60	2.90	2.40	1.00	0.70	-0.20	-0.70	1.80
SPI	2.20	1.50	2.50	2.80	0.80	0.70	0.70	2.30	2.00	-0.20	-0.20	0.00	3.30

Source: PBS, IGI Research

Source: SBP, PBS, IGI Research

Analyst Saad Khan

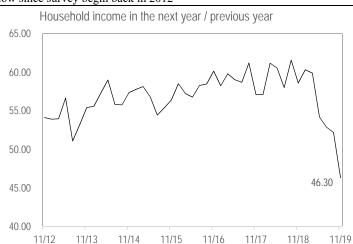
Saad.khan@igi.com.pk Tel: (+92-21) 111 234 234 Ext: 810 SBP was of the view that these food prices in particularly perishable food items prices are likely to revert back going forward. However, these temporary factors are beyond control of monetary policy and what worry is that these could potentially lead to wage-price spiral.



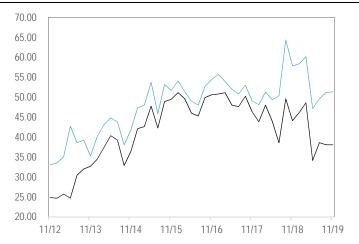




**Exhibit**: Household Income expectations in the next year are at record low since survey begin back in 2012



**Exhibit**: ...while business confidence index is somewhat improved, meagerly (economic conditions in next 6-months)

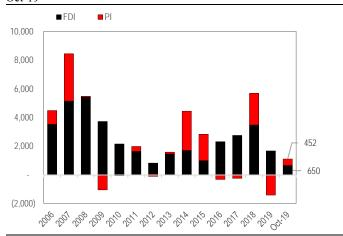


Source: SBP, IGI Research

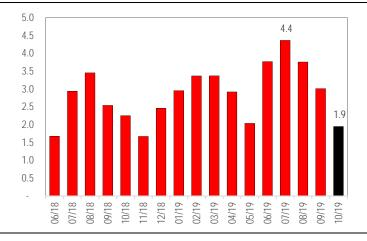
# Both fiscal and external accounts data points to a supportive monetary regime going forward

- While there has been some improvement witnessed, particularly on external account; such as i) C/a balance turned to a surplus (USD 99mn in Oct-19), ii) country's import cover have significantly improved starting FY20 and overall REER (Real-effective Exchange Rate) is close to competitor and SBP comfort zone, which aid wells towards exports growth going forward.
- In addition, Pakistan has been able to attract foreign inflows both in form of portfolio and direct, which along with reduced forward FX liabilities have helped build-up FX reserves, causing some stability to PKR. Steady PKR has also induced de-dollarisation in the economy depicted by reduced foreign currency deposits.

**Exhibit**: Cumulative investment in FDI and PI reached PKR 1.0bn by Oct-19



**Exhibit:** 3-month forward FX liability reduced significantly over the period, with Oct-19 at USD 1.95bn from a high of USD 4.44bn



Source: SBP, IGI Research



- Similarly, on fiscal side provisional tax collection data also suggests broad-based improvements. FBR tax collection grew by ~16%y/y in 5m FY20 compared to 6.4% y/y last year same period and non-development spending has been curtailed which allowed FBR to meet its deficit target.
- Moreover, better fiscal discipline has allowed for not only higher disbursement of development expenditure which more than doubled during 5m Fy20 to PKR 257bn (compared to PKR 105bn 5m FY19) but also zero fresh borrowing from SBP. In future, SBP governor said they will ensure zero fresh borrowing from SBP to continue which will certainly anchor down inflation expectations.

#### When can we see monetary rate cycle reversal?

However, keeping in mind, SBP also highlighted an ill but closely monitor area, the real sector. As per the MPC report, SBP expects no change in growth outlook; 3.5% in FY20 regardless of contracting LSM (Large-Scale Manufacturing) growth – LSM contracted by 6.04% in Jul-Aug 2020, SBP view 2h 2020 with help of higher PSDP disbursement should allow for LSM growth to normalize.

Moreover, private sector contraction has been limited than initially feared at PKR 4.1bn during 4m 2020 compared to an expansion of PKR 223bn last year same period. However, we note much of the credit disbursement starting FY20 is largely explained by working capital management but fixed investments have also started to show some meagre growth points thanks to LT financing facility.

Nonetheless, this is one area where we think a faster contraction in aggregate demand could potentially trigger an earlier rate reversal cycle.

Inflation target remain at 10.0-10.5%, leading to 3m fwd real rates of +2.0% On inflation outlook we expect headline CPI to average 10-10.5% compared to SBP target of 11-12% and IMF revised target of 11%.

Based on this 3m forward real interest rates are likely to remain in positive territory close to +2.0% which in-line with historical average of  $\sim 2.0\%$ . While Mar-20 onwards, inflation is expected to drop close to single digit, leaving sufficient room for authorities to cut key policy rate.

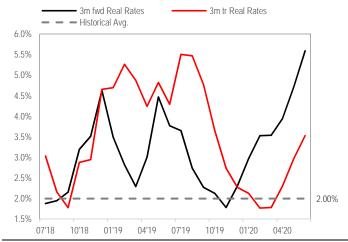
#### Outlook: Rate cycle to expected reverse from Mar-20 onwards

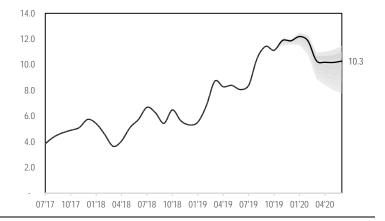
Henceforth we are of the view that SBP is likely to start policy rate reversal from Mar-20 onwards.



#### Exhibit: 3m forward and trailing Real rates

Exhibit: Inflation expected to average +10-10.5% in FY20; compared to SBP target of 11-12%





Source: PBS, SBP, IGI Research



# **Important Disclaimer and Disclosures**

Research Analyst(s) Certification: The Research Analyst(s) hereby certify that the views about the company/companies and the security/securities discussed in this report accurately reflect his or her or their personal views and that he/she has not received and will not receive direct or indirect compensation in exchange for expressing specific recommendations or views in this report. The analyst(s) is principally responsible for the preparation of this research report and that he/she or his/her close family/relative does not own 1% or more of a class of common equity securities of the following company/companies covered in this report.

Disclaimer: The information and opinions contained herein are prepared by IGI Finex Securities Limited and is for information purposes only. Whilst every effort has been made to ensure that all the information (including any recommendations or opinions expressed) contained in this document (the information) is not misleading or unreliable, IGI Finex Securities Limited makes no representation as to the accuracy or completeness of the information. Neither, IGI Finex Securities Limited nor any director, officer or employee of IGI Finex Securities Limited shall in any manner be liable or responsible for any loss that may be occasioned as consequence of a party relying on the information. This document takes no account of the investment objectives, financial situation and particular needs of investors, who shall seek further professional advice before making any investment decision. The subject Company (ies) is a client of the IGI Finex Securities Limited and IGI Finex Securities offers brokerage services to subject company (ies) on a regular basis, in line with industry practice. This document and the information may not be reproduced, distributed or published by any recipient for any purpose. This report is not directed or intended for distribution to, or use by any person or entity not a client of IGI Finex Securities Limited, else directed for distribution.

Rating system: IGI Finex Securities employs three tier ratings system, depending upon expected total return (return is defined as capital gain exclusive of tax) of the security in stated time period, as follows:

Recommendation	Rating System
Buy	If target price on aforementioned security(ies) is more than 10%, from its last closing price(s)
Hold	If target price on aforementioned security(ies) is in between -10% and 10%, from its last closing price(s)
Sell	If target price on aforementioned security(ies) is less than -10%, from its last closing price(s)

Risk: Investment in securities are subject to economic risk, market risk, interest rate risks, currency risks, and credit risks, political and geopolitical risks. The performance of company (ies) covered herein might unfavorably be affected by multiple factors including, business, economic, and political conditions. Hence, there is no assurance or guarantee that estimates, recommendation, opinion, etc. given about the security (ies)/company (ies) in the report will be achieved.

Basic Definitions and Terminologies used: Target Price: A price target is the projected price level of a financial security stated by an investment analyst or advisor. It represents a security's price that, if achieved, results in a trader recognizing the best possible outcome for his investment, Last Closing: Latest closing price, Market Cap.: Market capitalization is calculated by multiplying a company's shares outstanding by current trading price. EPS: Earnings per Share. DPS: Dividend per Share. ROE: Return on equity is the amount of net income returned as a percentage of shareholders' equity. P/E: Price to Earnings ratio of a company's share price to its per-share earnings. P/B: Price to Book ratio used to compare a stock's market value to its book value. DY: The dividend yield is dividend per share, divided by the price per share.

IGI Finex Securities Limited

Research Analyst(s)

Research Identity Number: BRP009 © Copyright 2018 IGI Finex Securities Limited







## **Contact Details**

#### **Research Team**

Saad Khan	Head of Research	Tel: (+92-21) 111-234-234 Ext: 810	saad.khan@igi.com.pk
Abdullah Farhan	Senior Analyst	Tel: (+92-21) 111-234-234 Ext: 912	abdullah.farhan@igi.com.pk
Suleman Ashraf	Research Analyst	Tel: (+92-21) 111-234-234 Ext: 957	suleman.ashraf@igi.com.pk
Muhammad Saad	Research Analyst	Tel: (+92-21) 111-234-234 Ext: 816	muhammad.saad@igi.com.pk
Bharat Kishore	Database Officer	Tel: (+92-21) 111-234-234 Ext: 974	bharat.kishore@igi.com.pk

#### **Equity Sales**

Faisal Jawed Khan	Head of Equities	Tel: (+92-21) 35301779	faisal.jawed@igi.com.pk
Zaeem Haider Khan	Regional Head (North)	Tel: (+92-42) 38303559-68	zaeem.haider@igi.com.pk
Muhammad Naveed	Regional Manager (Islamabad & Upper North)	Tel: (+92-51) 2604861-62	muhammad.naveed@igi.com.pk
Irfan Ali	Regional Manager (Faisalabad)	Tel: (+92-41) 2540843-45	irfan.ali@igi.com.pk
Asif Saleem	Branch Manager (RY Khan)	Tel: (+92-68) 5871652-56	asif.saleem@igi.com.pk
Mehtab Ali	Branch Manager (Multan)	Tel: (+92-61) 4512003	mahtab.ali@igi.com.pk
Zeeshan Kayani	Branch Manager (Abbottabad)	Tel: (+92-992) 408243-44	zeeshan.kayani@igi.com.pk

**Lahore Office** 

#### **IGI Finex Securities Limited**

Trading Rights Entitlement Certificate (TREC) Holder of Pakistan Stock Exchange Limited |
Corporate member of Pakistan Mercantile Exchange Limited

#### **Head Office**

Suite No 701-713, 7th Floor, The Forum, G-20, Khayaban-e-Jami Block-09, Clifton, Karachi-75600 UAN: (+92-21) 111-444-001 | (+92-21) 111-234-234

Fax: (+92-21) 35309169, 35301780 Website: www.igisecurities.com.pk

#### Stock Exchange Office

Room # 134, 3rd Floor, Stock Exchange Building, Stock Exchange Road, Karachi.

Tel: (+92-21) 32429613-4, 32462651-2

Fax: (+92-21) 32429607

Shop # G-009, Ground Floor,	Mezzanine Floor, Office 5, 6 & 7, Kashmir Plaza,
Packages Mall	Block- B, Jinnah Avenue, Blue Area
Tel: (+92-42) 38303560-69	Tel: (+92-51) 2604861-2, 2604864, 2273439
Fax: (+92-42) 38303559	Fax: (+92-51) 2273861
Faisalabad Office	Rahim Yar Khan Office
Room #: 515-516, 5th Floor, State Life	Plot # 12, Basement of Khalid Market,
Building, 2- Liaqat Road	Model Town, Town Hall Road
Tel: (+92-41) 2540843-45	Tel: (+92-68) 5871652-3
Fax: (+92-41) 2540815	Fax: (+92-68) 5871651
Multan Office	Abbottabad Office
Mezzanine Floor, Abdali Tower,	Ground Floor, Al Fatah Shopping Center,
Abdali Road	Opp. Radio Station, Mansehra Road
Tel: (92-61) 4512003, 4571183	Tel: (+92-99) 2408243 - 44

IGI Finex Securities Limited

Research Analyst(s)

Research Identity Number: BRP009 © Copyright 2019 IGI Finex Securities Limited



Islamabad Office

