Day Break

Wednesday, 20 September 2017



Economy

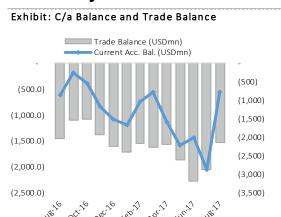
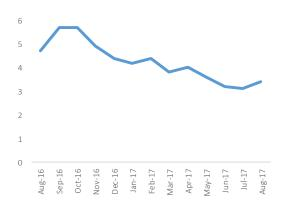
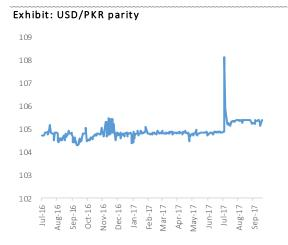


Exhibit: Declining Import Cover





Source: PBS & IGI Research

Syed Daniyal Adil

Research Analyst daniyal.adil@igi.com.pk Tel: (+92-21) 111-234-234 Ext.: 973

Economy

Despite encouraging Aug-17 c/a data, external account pressure to persist in coming months

- As per latest external account numbers, country's Current Account deficit (c/a) reduced to USD 550mn compared to last month's USD 2.1bn.
- Major improvement in Aug-17 data points came from the decline in trade deficit owing to the rise of +15%MoM in country's exports to USD 2.1bn compared to a decline of 10%MoM in country's import bill.
- Jul-17 remittances clocked in at USD 1.5bn (up +16%YoY). Similarly, Eid-ul-Adha season led to an increase in worker's remittances to USD 2.0bn, up by +27%MoM, in the Month of Aug-17.
- Foreign Direct Investments (FDI) increased to USD 0.5bn, up by +1.5x times, during 2MFY18 – Aug-17 FDI recorded an inflow of USD 0.24bn.
- we suspect higher c/a deficit and subsequent drawdowns on FX reserves in wake of weak foreign inflows will certainly test PKR stability.

Current Account deficit for the month of Aug-17, down to USD 550mn from USD 2.1bn in Jul-17

As per latest external account numbers, country's Current Account deficit (c/a) reduced to USD 550mn compared to last month's USD 2.1bn. However, on a yearly basis, c/a deficit is still at elevated levels with 2MFY18 deficit almost doubling to USD 2.6bn versus USD 1.3bn in 2MFY17.

Exhibit:

External Accounts Snapshot

USDbn	FY16	FY17	Jul-17	Aug-17	2MFY18	2MFY17	YoY
C/a Bal.	(4.9)	(12.1)	(2.1)	(0.5)	(2.6)	(1.3)	
Exports	22.0	21.7	1.8	2.1	3.9	3.3	18%
Imports	41.3	48.6	4.7	4.3	9.0	7.0	28%
Trade Bal.	(19.3)	(26.9)	(2.9)	(2.2)	(5.1)	(3.7)	37%
Services Bal.	(3.4)	(3.6)	(0.5)	(0.5)	(1.0)	(0.7)	49%
Pr/Sec. Income Bal.	17.8	18.4	1.3	2.1	3.4	3.1	12%
of Which: Remittances	19.9	19.3	1.5	2.0	3.5	3.1	13%
Capital Account	0.3	0.3	0.0	0.0	0.1	0.1	-27%
Financial Account	(6.8)	(9.6)	(0.5)	(0.6)	(1.0)	(1.1)	-9%
- FDI	2.31	2.41	0.22	0.24	0.46	0.18	1.5x
- Portfolio Investments	(0.33)	(0.25)	(0.01)	(0.15)	(0.16)	0.04	n.m.
Overall Bal.	(2.7)	1.9	1.5	(0.1)	1.4	0.0	
%age of GDP							
C/a Bal.	-1.7%	-4.0%	-7.2%	-1.9%	-4.6%	-2.5%	
Overall Bal.	-1.0%	0.6%	5.4%	-0.5%	2.4%	0.0%	

Source: SBP, IGI Research

Rapid Current Account deterioration halted by modest Aug figures

To recall, country's c/a recorded a deficit of USD 12.1bn (or 4.0% of the GDP) in FY17 compared to USD 4.9bn (or 1.7% of the GDP) in FY16, owing to widening trade deficit and a slowdown in country's remittances. Moreover, for the month of Jul-17 alone, the country's c/a deficit reached USD 2.1bn (or 7.2% of the GDP).



Subsequent impact external imbalance was anticipated on country's exchange rate and foreign exchange reserves, which by Jul-17 end stood at USD 20.2bn.

Aug-17 provided the much needed relief on external account...

However, relief on external account was witnessed in Aug-17 data points, wherein, c/a deficit receded a meager figure of USD 0.55bn, bringing 2MFY18 cumulative deficit to USD 2.6bn compared to USD 1.3bn last year same period.

...But is led by one-off events

Major improvement in Aug-17 data points came from the decline in trade deficit owing to the rise of +15%MoM in country's exports to USD 2.1bn compared to a decline of 10%MoM in country's import bill, slightly improving country's import cover to 3.4months from 3.1months in last month. As a result, overall trade deficit reduced to USD 2.2bn in Aug-17, down by 25%MoM. Moreover, worker's remittances also improved to USD 2.0bn, up by +27%MoM, lifting overall income balance to USD 2.1bn versus USD 1.3bn in Jul-17. For the month of Aug-17, notable improvement in country's foreign direct investments (FDI) was also witnessed, wherein, total FDI inflows amounted to USD 0.5bn in 2MFY18 compared to USD 0.2bn in 2MFY17.

Lower POL imports and textile package helped reduce overall trade deficit

For the period 2MFY18, country's trade deficit widened to USD 5.1bn, up by +37%YoY, led by rising import bill – up by +28%YoY compared to +18%YoY growth in exports. For the month of Aug-17, we highlight reduced POL imports (imports down by 7%MoM) as one of the reasons for declining monthly imports, while the exports are rising as a result of policy implementation related to textile sector.

Remittances rise on back of Seasonal demand of Eid-ul-Adha

To recall, country's remittances fell by nearly 3%YoY in FY17 to USD 19.3bn as economic slowdown in UAE and KSA impacted Pakistani workers abroad. Starting FY18, the trend reversed, wherein, Jul-17 remittances clocked in at USD 1.5bn (up +16%YoY). Similarly, Eid-ul-Adha season led to an increase in worker's remittances to USD 2.0bn, up by +27%MoM, in the month of Aug-17. Major remitting countries that posted an increase during the month include Dubai, UK and USA with total remittances received from the said three countries amounting to USD 0.85bn.

FDI continues to show strong signs of improvement

Foreign Direct Investments (FDI) increased to USD 0.5bn, up by +1.5x, during 2MFY18 – Aug-17 FDI recorded an inflow of USD 0.24bn. Major FDI came from China and Malaysia (likely due to telecom deal held in Jul-17), investing USD 259.5mn and USD 110.8mn into the country. However, the impact of FDI was partially mitigated by portfolio outflows amounting to USD 149mn compared inflow of USD 79mn in the same period last year.



Outlook: c/a balance likely to deteriorate in coming months post one-off events; testing times for PKR

While Aug-17 numbers are encouraging, we posit that the reduced c/a deficit for the month had a few one-off items. POL imports are likely to recover in coming months, as inventory level restores to required level. Similarly, remittances are likely to fall post Eid season end. On financial account, FDI inflow looks encouraging, but outgoing debt payments will certainly test overall balance. Although PKR has exhibited stability in the previous months following higher c/a deficit numbers, we suspect higher c/a deficit and subsequent drawdowns on FX reserves in wake of weak foreign inflows will certainly test PKR stability.



Important Disclaimer and Disclosures

Research Analyst(s) Certification: The Research Analyst(s) hereby certify that the views about the company/companies and the security/securities discussed in this report accurately reflect his or her or their personal views and that he/she has not received and will not receive direct or indirect compensation in exchange for expressing specific recommendations or views in this report. The analyst(s) is principally responsible for the preparation of this research report and that he/she or his/her close family/relative does not own 1% or more of a class of common equity securities of the following company/companies covered in this report.

Disclaimer: The information and opinions contained herein are prepared by IGI Finex Securities Limited and is for information purposes only. Whilst every effort has been made to ensure that all the information (including any recommendations or opinions expressed) contained in this document (the information) is not misleading or unreliable, IGI Finex Securities Limited makes no representation as to the accuracy or completeness of the information. Neither, IGI Finex Securities Limited nor any director, officer or employee of IGI Finex Securities Limited shall in any manner be liable or responsible for any loss that may be occasioned as consequence of a party relying on the information. This document takes no account of the investment objectives, financial situation and particular needs of investors, who shall seek further professional advice before making any investment decision. This document and the information may not be reproduced, distributed or published by any recipient for any purpose. This report is not directed or intended for distribution to, or use by any person or entity not a client of IGI Finex Securities Limited, else directed for distribution.

Rating system: IGI Finex Securities employs three tier ratings system, depending upon expected total return (return is defined as capital gain exclusive of tax) of the security in stated time period, as follows:

Recommendation	Rating System
Buy	If target price on aforementioned security(ies) is more than 10%, from its last closing price(s)
Hold	If target price on aforementioned security(ies) is in between -10% and 10%, from its last closing price(s)
Sell	If target price on aforementioned security(ies) is less than -10%, from its last closing price(s)

Risk: Investment in securities are subject to economic risk, market risk, interest rate risks, currency risks, credit risks, political and geopolitical risks. The performance of company(ies) covered herein mightunfavorably be affected by multiple factors including, business, economic, and political conditions. Hence, there is no assurance or guarantee that estimates, recommendation, opinion, etc. given about the security(ies)/company(ies) in the report will be achieved.

Basic Definitions and Terminologies used: Target Price: A price target is the projected price level of a financial security stated by an investment analyst or advisor. It represents a security's price that, if achieved, results in a trader recognizing the best possible outcome for his investment. Market Cap.: Market capitalization is calculated by multiplying a company's shares outstanding by current trading price. ROE: Return on equity is the amount of net income returned as a percentage of shareholders' equity. P/E: Price to Earnings ratio of a company's share price to its per-share earnings. P/B: Price to Book ratio used to compare a stock's market value to its book value. DY: The dividend yield is dividend per share, divided by the price per share.

IGI Finex Securities Limited

Research Analyst(s)

Research Identity Number: BRP009 © Copyright 2017 IGI Finex Securities Limited







Contact Details

Research Team

Saad Khan	Head of Research	Tel: (+92-21) 111-234-234 Ext: 810	saad.khan@igi.com.pk
Abdullah Farhan	Senior Analyst	Tel: (+92-21) 111-234-234 Ext: 912	abdullah.farhan@igi.com.pk
Syed Daniyal Adil	Research Analyst	Tel: (+92-21) 111-234-234 Ext: 973	daniyal.adil@igi.com.pk
Suleman Ashraf	Research Analyst	Tel: (+92-21) 111-234-234 Ext: 957	suleman.ashraf@igi.com.pk
Muhammad Saad	Research Analyst	Tel: (+92-21) 111-234-234 Ext: 973	muhammad.saad@igi.com.pk
Tanweer Kabeer	Research/Fund Select	Tel: (+92-21) 111-234-234 Ext: 966	tanweer.kabeer@igi.com.pk
Umesh Solanki	Database Manager	Tel: (+92-21) 111-234-234 Ext: 974	umesh.solanki@igi.com.pk

Equity Sales

• •			
Faisal Jawed Khan	Head of Equities	Tel: (+92-21) 35301779	faisal.jawed@igi.com.pk
Zaeem Haider Khan	Regional Head (North)	Tel: (+92-42) 35777863-70	zaeem.haider@igi.com.pk
Muhammad Naveed	Regional Manager (Islamabad & Upper North)	Tel: (+92-51) 2604861-62	muhammad.naveed@igi.com.pk
Ejaz Rana	Regional Manager (Faisalabad)	Tel: (+92-41) 2540843-45	ejaz.rana@igi.com.pk
Asif Saleem	Branch Manager (RY Khan)	Tel: (+92-68) 5871652-56	asif.saleem@igi.com.pk
Mehtab Ali	Branch Manager (Multan)	Tel: (+92-61) 4512003	mahtab.ali@igi.com.pk
Zeeshan Kayani	Branch Manager (Abbottabad)	Tel: (+92-992) 408243-44	zees han.kayani@igi.com.pk
Ihsan Mohammad	Branch Manager (Peshawar)	Tel: (92-91) 5253035	ihsan.mohammad@igi.com.pk

IGI Finex Securities Limited

Trading Rights Entitlement Certificate (TREC) Holder of Pakistan Stock Exchange Limited |
Corporate member of Pakistan Mercantile Exchange Limited

Head Office

Suite No 701-713, 7th Floor, The Forum, G-20, Khayaban-e-Jami Block-09, Clifton, Karachi-75600 UAN: (+92-21) 111-444-001 | (+92-21) 111-234-234 Fax: (+92-21) 35309169, 35301780 Website: www.igisecurities.com.pk

Stock Exchange Office

Room # 719, 7th Floor, PSX Building, Stock Exchange Road, Karachi. Tel: (+92-21) 32429613-4, 32462651-2 , Fax: (+92-21) 32429607

	1
Lahore Office	Islamabad Office
5-F.C.C. Ground Floor, Syed Maratib Ali Road,	Mezzanine Floor, Office 5, 6 & 7, Kashmir Plaza,
Gulberg II, Lahore	Block- B, Jinnah Avenue, Blue Area, Islamabad
Tel: (+92-42) 35777863-70, 35876075-76	Tel: (+92-51) 2604861-2, 2604864, 2273439
Fax: (+92-42) 35763542	Fax: (+92-51) 2273861
Faisalabad Office	Rahim Yar Khan Office
Room #: 515-516, 5th Floor, State Life	Plot # 12, Basement of Khalid Market,
Building, 2- Liaqat Road, Faisalabad	Model Town, Town Hall Road, Rahim Yar Khan
Tel: (+92-41) 2540843-45	Tel: (+92-68) 5871653-6, 5871652
Fax: (+92-41) 2540815	Fax: (+92-68) 5871651
Multan Office	Abbottabad Office
Mezzanine Floor, Abdali Tower,	Ground Floor, Al Fatah Shoppinig Center, Opp. Rad
Abdali Road, Multan	Station, Mansehra Road, Abbottabad
Tel: (92-992) 408243 - 44	Tel: (+92-99) 2408243 - 44
Peshawar Office	Sialkot Office
2nd Floor, The Mall Tower,	Suite No. 10 & 11, 1st Floor, Soni Square,
35 The Mall Peshawar Cantt.	Mubarik Pura, Sialkot.
Tel: (92-91) 5253035, 5278448	Tel: (+92-52) 3258437, 3258762



www.jamapunji.pk

