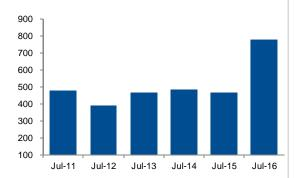
Day Break

Monday, 29 August 2016

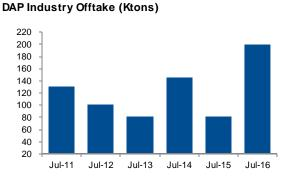
Sector Update

Industry Offtake (000'tons)					
	Jun-16	YoY	7MCY16	YoY	
Urea	778	66%	2,602	-22%	
Dap	199	144%	687	5%	

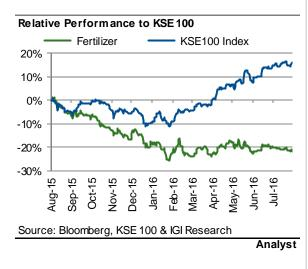
Urea Industry Offtake (Ktons)



Source: NDFC & IGI Research



Source: NDFC & IGI Research



Rashmina Lalani rashmina.lalani@igi.com.pk Tel: (+92-21) 111-234-234 Ext.: 826



Fertilizer Review

Healthy Offtake Led by Fertilizer Price Decline

- Urea offtake rebounded by +66%YoY/+32%MoM to 770k tons for the month of Jul-16, highest growth reported in CY16TD and largest offtake in July for past 6 years, whereas production has gone up by +9%YoY to 528k tons.
- Continuing the trend in CY16TD, FFBL witnessed highest increase of +194%YoY in urea offtake to 85k tons Jul-16, followed by +73%YoY rise in EFERT's offtake. AGL and DAWH also witnessed healthy growth in offtake. However for FATIMA, urea sales declined by 29%YoY to mere 29k tons in Jul-16.
- Fertilizer Sector (IGI Universe) has negatively performed by 9% in CY16TD as compared to +22% returns by KSE-100. EFERT remains our favorite pick in the sector with Dec-16 target price of PKR 97/share, offering +33% upside from last close.

Urea Offtake bounced back by +66%YoY/+32%MoM in Jul-16

Urea offtake rebounded by +66%YoY/+32%MoM to 770k tons for the month of Jul-16, highest growth reported in CY16TD and largest offtake in July for past 6 years, whereas production has gone up by +9%YoY to 528k tons. Due to healthy offtake in Jul-16, ending inventory level is also down by 15%MoM to 1.4mn tons, lowest level in past 4 months. We conclude that the increase in offtake is led by a) decline in Urea prices to PKR 1,400/bag from PKR 1,810/bag earlier, b) post Ramadan period demand and, c) rebound in prices of some crops. Meanwhile, production increased as a result of a) better gas supply, b) import of LNG by fertilizer sector and, c) increased production by Dawood Hercules.

For 7MCY16, Urea offtake declined by 22%YoY to 2.6mn tons whereas production increased by+18%YoYto 3.5mn tons.

FFBL taking the Lead

Continuing the trend in CY16TD, FFBL witnessed highest increase of +194%YoY in urea offtake to 85k tons Jul-16, followed by +73%YoY rise in EFERT's offtake.AGL and DAWH also witnessed healthy growth in offtake. However for FATIMA, urea sales declined by 29%YoY to mere 29k tons in Jul-16.For 7MCY16, AGL, DAWH, and FFBL reported healthy growth in urea sales, whereas FFC, EFERT and FATIMA posted negative trend in offtake.

DAP Offtake Surging up

DAP offtake surged by +2.4xYoY/+4.6xMoM to 199k tons in Jul-16, on the back of pickup in demand led by PKR 300/bag subsidy announced in the Federal Budget-17, implemented from Jul-16 onwards. Sales augmented by +26%YoY to 687k tons in 7MCY16.

Exhibit: Company wise Offtake							
kTons	Jun-16	Jun-15	YoY	MoM	6MCY16	6MCY15	YoY
FFC							
Urea	351	220	59%	197%	941	1,219	-23%
FFBL							
Urea	77	26	200%	191%	155	87	78%
DAP	17	66	-74%	-60%	167	242	-31%
EFERT							
Urea	119	182	-35%	72%	528	934	-43%
NP & NPK	4	13	-70%	-59%	30	64	-52%
DAP	15	32	-52%	-52%	122	119	2%
Fatima							
Urea	8	74	-89%	-24%	74	213	-65%
NP	37	8	362%	-31%	208	169	23%
CAN	14	79	-83%	-59%	128	235	-46%
AGL							
Urea	15	4	292%	-36%	81	8	868%
NFML							
Urea	-	55	-100%	-100%	14	347	-96%

Source: NFDC & IGI Research

Outlook

With urea prices at PKR 1400/bag, where sales tax on urea has been slashed by 12% to 5% from Jul-16 and heavy discounts on imported urea by NFML, we expect offtake to pick up further in 2HCY16. However, DAP offtake is foreseen to jack up in 4QCY16 owing to higher demand during the quarter. We assume gas prices to remain at current levels for rest of CY16.

Recommendation

Fertilizer Sector (IGI Universe) has negatively performed by 9% in CY16TD as compared to +22% returns by KSE-100. EFERT remains our favorite pick in the sector with Dec-16 target price of PKR 97/share, offering +33% upside from last close.

www.jamapunji.pk

BRP - 009



Analyst Certification

The analyst[^] hereby certify that the views about the company/companies and the security/securities discussed in this report are accurately expressed and that he/she has not received and will not receive direct or indirect compensation in exchange for expressing specific recommendations or views in this report. The analyst is principally responsible for the preparation of this research report and that he/she or his/her close family/relative does not own 1% or more of a class of common equity securities of the following company/companies covered in this report.

Disclaimer

This document has been prepared by IGI Finex Securities Limited and is for information purposes only. Whilst every effort has been made to ensure that all the information (including any recommendations or opinions expressed) contained in this document (the information) is not misleading or unreliable, IGI Finex Securities Limited makes no representation as to the accuracy or completeness of the information. Neither, IGI Finex Securities Limited nor any director, officer or employee of IGI Finex Securities Limited shall in any manner be liable or responsible for any loss that may be occasioned as consequence of a party relying on the information. This document takes no account of the investment objectives, financial situation and particular needs of investors, who shall seek further professional advice before making any investment decision. This document and the information may not be reproduced, distributed or published by any recipient for any purpose.

Rating system

IGI Finex Securities employs three tier ratings system, depending upon expected total return (return is defined as capital gain exclusive of tax) of the security in stated time period, as follows:

Recommendation	Rating System
Buy	If return on aforementioned security(ies) is more than 10%, from its last closing price(s)
Hold	If return on aforementioned security(ies) is in between -10% and 10%, from its last closing price(s)
Sell	If return on aforementioned security(ies) is more than -10%, from its last closing price(s)

Valuation Methodology

The analyst^ has used following valuation methodology to arrive at the target price of the said security (ies):

DCF (Discounted Cash Flow)

Time Horizon

Dec - 2016

Risk

- Changes in State Bank of Pakistan Policy Rate
- Changes in country (Pakistan) macro-economic environment
- Changes in Company(ies) operating structure
- Change in Exchange Rate (USDPKR)





Contact Details

Research Team

Deputy Head of Research Senior Research Analyst Research Analyst Research Analyst Database Database Assistant Tel: (+92-21) 111-234-234 Ext.: 810 Tel: (+92-21) 111-234-234 Ext.: 826 Tel: (+92-21) 111-234-234 Ext.: 912 Tel: (+92-21) 111-234-234 Ext.: 973 Tel: (+92-21) 111-234-234 Ext.: 974 Tel: (+92-21) 111-234-234 Ext.: 966 saad.khan@igi.com.pk rashmina.lalani@igi.com.pk abdullah.farhan@igi.com.pk yawar.saeed@igi.com.pk abdul.sajid@igi.com.pk umesh.solanki@igi.com.pk

Equity Sales

Faisal Jawed Khan	Head of Equities	Tel: (+92-21) 35301779	faisal.jawed@igi.com.pk
Zaeem Haider Khan	Regional Head (North)	Tel: (+92-42) 35777863-70	zaeem.haider@igi.com.pk
Muhammad Naveed	Branch Manager (Islamabad)	Tel: (+92-51) 2604861-2	muhammad.naveed@igi.com.pk
Gul Hussain	Branch Manager (Faisalabad)	Tel: (+92-41) 2540843-45	gul.hussain@igi.com.pk
Asif Saleem	Branch Manager (RY Khan)	Tel: (+92-68) 5871652-6	asif.saleem@igi.com.pk
Mehtab Ali	Branch Manager (Multan)	Tel: (+92-61) 4512003	mahtab.ali@igi.com.pk
Zeeshan Kayani	Branch Manager (Abbotabad)	Tel: (92-992) 408243-44	zeeshan.kayani@igi.com.pk

IGI Finex Securities Limited

Trading Rights Entitlement Certificate (TREC) Holder of Karachi Stock Exchange Limited and Lahore Stock Exchange Limited | Corporate member of Pakistan Mercantile Exchange Limited

Head Office

Suite No 701-713, 7th Floor, The Forum, G-20, Khayaban-e-Jami Block-09, Clifton, Karachi-75600 UAN: (+92-21) 111-444-001 | (+92-21) 111-234-234 Fax: (+92-21) 35309169, 35301780 Website: w w w.igisecurities.com.pk

Stock Exchange Office

Part of IGI Financial Services

Room # 719, 7th Floor, KSE Building, Stock Exchange Road, Karachi. Fax: (+92-41) 2540815 Tel: (+92-21) 32429613-4, 32462651-2 , Fax: (+92-21) 32429607

Lahore Office

5-F.C.C. Ground Floor, Syed Maratib Ali Road, Gulberg II, Lahore Tel: (+92-42) 35777863-70, 35876075-76 Fax: (+92-42) 35763542

Faisalabad Office

Room #: 515-516, 5th Floor, State Life Building, 2- Liaqat Road, Faisalabad Tel: (+92-41) 2540843-45 Fax: (+92-41) 2540815

Is lam abad Office

Mezzanine Floor, Office 5, 6 & 7, Kashmir Plaza, Block- B, Jinnah Avenue, Blue Area, Islamabad Tel: (+92-51) 2604861-2, 2604864, 2273439 Fax: (+92-51) 2273861

Rahim Yar Khan Office

Plot # 12, Basement of Khalid Market, Model Tow n, Tow n Hall Road, Rahim Yar Khan Tel: (+92-68) 5871653-6, 5871652 Fax: (+92-68) 5871651



