# **Day Break**

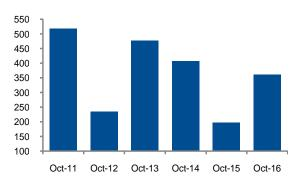
Friday, 25 November 2016



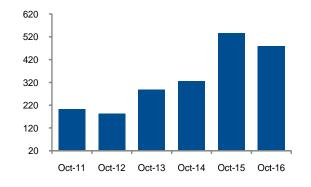
## Sector Update

Industry Offtake (000'tons)						
	Oct-16	YoY	10MCY16	YoY		
Urea	360	83%	3,833	-8%		
Dap	479	-11%	1,408	25%		

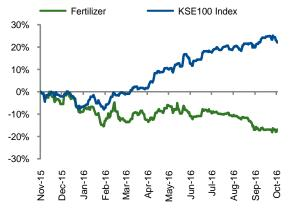
#### Urea Industry Offtake (Ktons)



DAP Industry Offtake (Ktons)



#### Relative Performance to KSE 100



Source: Bloomberg, KSE 100 & IGI Research Analyst

#### Anjali Kukreja

anjali.kukreja@igi.com.pk Tel: (+92-21) 111-234-234 Ext.: 957

Part of IGI Financial Services



# Fertilizer Review

# Urea Offtake clocks in at 360k tons, up by +83%YoY in Oct-16

- For the month of Oct-16, urea offtake augmented by +83%YoY to 360k tons, however production decreased by 2%YoY to 497k tons.
- The approval of urea export by Government of Pakistan (GOP) is still pending. However, we are of the view that recent increasing trend in international urea prices – Urea prices up by +18%MoM in Nov-16 to USD 250/ton compared to local price PKR 1,371/bag, or USD 261/ton – export of urea seems likely in near term, benefiting manufacturers in reducing overall inventory level.
- Fertilizer Sector (IGI Universe) has underperformed by 15% in CY16TD as compared to +29% returns by KSE-100. Our favorite pick in the sector remains EFERT with Jun-17 target price of PKR 96/share, offering +50% upside from last close.

#### Uptick in Urea Offtake in Oct-16

For the month of Oct-16, urea offtake augmented by +83%YoY to 360k tons, however production decreased by 2%YoY to 497k tons. This increase in sales is on the back of lower base effect witnessed in Oct-15 as urea prices were higher due to rise in feed and fuel gas prices by +63%MoM and +23%MoM in Sep-15 to PKR 200/mmbtu and PKR 600/mmbtu (which was unchanged since Jan-13), respectively. On monthly basis, urea offtake surged by +21%MoM largely on the back of seasonal demand and lower urea prices, whereas production decreased by 4%MoM due to higher inventory level.

#### **Company-wise Urea Offtake**

FFC witnessed highest offtake growth by +102%YoY to 197k tons in Oct-16, followed by +69%YoY and +10%YoY rise in EFERT's and FFBL's offtake to 63k ton and 28k ton, respectively. Whereas, on monthly basis, offtake for FFBL and FFC accelerated by +86%MoM and +73%MoM in Oct-16, respectively.

#### Depressed DAP Offtake in Oct-16

DAP offtake declined by 11%YoY to 479k tons in Oct-16 due to base effect, where announcement of subsidy by Prime Minister caused higher offtake in Oct-15. FFBL's offtake deteriorated by 3%YoY to 218k tons. However, EFERT's offtake posted a growth of +54%YoY due to discount offered to the tune of PKR150/bag. On monthly basis, FFBL's and EFERT's offtake surged by +9xMoM and +4.5xMoM, respectively.





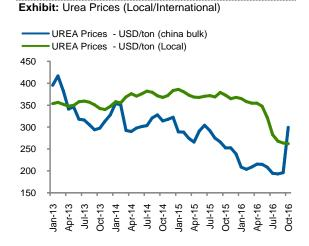
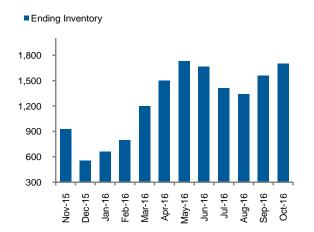


Exhibit: Urea Inventory - Monthly (kTons)



#### Outlook

According to our channel checks, Urea manufacturers have given discounts of 50-70/bag for the month of Nov-16 in order to reduce piled up inventory which has increased by +9%MoM to 1.7mn tons in Oct-16 and to meet year-end sales target. The approval of urea export by Government of Pakistan (GOP) is still pending. However, we are of the view that recent increasing trend in international urea prices – Urea prices up by +18%MoM in Nov-16 to USD 250/ton compared to local price PKR 1,371/bag, or USD 261/ton – export of urea seems likely in near term, benefiting manufacturers in reducing overall inventory level.

Exhibit: Company wise Offtake							
kTons	Oct-16	Oct-15	YoY	MoM	10MCY16	10MCY15	YoY
FFC							
Urea	197	97	102%	73%	1,793	1,793	0%
FFBL							
Urea	28	26	10%	86%	339	195	74%
DAP	218	223	-3%	765%	308	317	-3%
EFERT							
Urea	63	37	69%	-13%	1,086	1,332	-18%
NP & NPK	12	29	-58%	-5%	81	107	-25%
DAP	122	79	54%	351%	358	230	56%
Fatima							
Urea	21	16	32%	-56%	245	359	-32%
NP	29	41	-30%	118%	338	238	42%
CAN	24	9	180%	-48%	279	307	-9%
DAWH							
Urea	20	0	N/a	-21%	141	6	2186%
AGL							
Urea	21	3	517%	43%	193	33	487%
NFML							
Urea	3	6	-60%	218%	18	490	-96%
· ·							

Source: NFDC & IGI Research

#### Recommendation

Fertilizer Sector (IGI Universe) has underperformed by 15% in CY16TD as compared to +29% returns by KSE-100. Our favorite pick in the sector remains EFERT with Jun-17 target price of PKR 96/share, offering +50% upside from last close.



## **Important Disclaimer and Disclosures**

**Research Analyst(s) Certification:** The Research Analyst(s) hereby certify that the views about the company/companies and the security/securities discussed in this report accurately reflect his or her or their personal views and that he/she has not received and will not receive direct or indirect compensation in exchange for expressing specific recommendations or views in this report. The analyst(s) is principally responsible for the preparation of this research report and that he/she or his/her close family/relative does not own 1% or more of a class of common equity securities of the following company/companies covered in this report.

**Disclaimer:** The information and opinions contained herein are prepared by IGI Finex Securities Limited and is for information purposes only. Whilst every effort has been made to ensure that all the information (including any recommendations or opinions expressed) contained in this document (the information) is not misleading or unreliable, IGI Finex Securities Limited makes no representation as to the accuracy or completeness of the information. Neither, IGI Finex Securities Limited nor any director, officer or employee of IGI Finex Securities Limited shall in any manner be liable or responsible for any loss that may be occasioned as consequence of a party relying on the information. This document takes no account of the investment objectives, financial situation and particular needs of investors, who shall seek further professional advice before making any investment decision. This document and the information may not be reproduced, distributed or published by any recipient for any purpose. This report is not directed or intended for distribution to, or use by any person or entity not a client of IGI Finex Securities Limited, else directed for distribution.

**Rating system:** IGI Finex Securities employs three tier ratings system, depending upon expected total return (return is defined as capital gain exclusive of tax) of the security in stated time period, as follows:

Recommendation	Rating System
Buy	If target price on aforementioned security(ies) is more than 10%, from its last closing price(s)
Hold	If target priceon aforementioned security(ies) is in between -10% and 10%, from its last closing price(s)
Sell	If target price on aforementioned security(ies) is less than -10%, from its last closing price(s)

#### Time Horizon: Jun - 2017

Valuation Methodology: The analyst(s) has used following valuation methodology to arrive at the target price of the said security (ies):

DCF (Discounted Cash Flow)

**Risk:** Investment in securities are subject to economic risk, market risk, interest rate risks, currency risks, credit risks, political and geopolitical risks. The performance of company(ies) covered herein mightunfavorably be affected by multiple factors including, business, economic, and political conditions. Hence, there is no assurance or guarantee that estimates, recommendation, opinion, etc. given about the security(ies)/company(ies) in the report will be achieved.

**Basic Definitions and Terminologies used: Target Price**: A price target is the projected price level of a financial security stated by an investment analyst or advisor. It represents a security's price that, if achieved, results in a trader recognizing the best possible outcome for his investment. **Market Cap::** Market capitalization is calculated by multiplying a company's shares outstanding by current trading price. **ROE:** Return on equity is the amount of net income returned as a percentage of shareholders' equity. **P/E:** Price to Earnings ratio of a company's share price to its per-share earnings. **P/B**: Price to Book ratio used to compare a stock's market value to its book value. **DY**: The dividend yield is dividend per share, divided by the price per share.

IGI Finex Securities Limited **Research Analyst(s)** Research Identity Number: BRP009 © Copyright 2016 IGI Finex Securities Limited







### **Contact Details**

#### **Research Team**

Saad Khan Rashmina Lalani Abdullah Farhan Yawar Saeed Anjali Kukreja Jawad Ameer Ali Abdul Sajid Umesh Solanki Deputy Head of Research Senior Research Analyst Research Analyst Research Analyst Research Analyst Research Analyst Database Database Assistant Tel: (+92-21) 111-234-234 Ext.: 810 Tel: (+92-21) 111-234-234 Ext.: 826 Tel: (+92-21) 111-234-234 Ext.: 912 Tel: (+92-21) 111-234-234 Ext.: 973 Tel: (+92-21) 111-234-234 Ext.: 957 Tel: (+92-21) 111-234-234 Ext.: 816 Tel: (+92-21) 111-234-234 Ext.: 974 Tel: (+92-21) 111-234-234 Ext.: 966 saad.khan@igi.com.pk rashmina.lalani@igi.com.pk abdullah.farhan@igi.com.pk yawar.saeed@igi.com.pk anjali.kukreja@igi.com.pk jawad.ameer@igi.com.pk abdul.sajid@igi.com.pk umesh.solanki@igi.com.pk

#### Equity Sales

Faisal Jawed Khan	Head of Equities	Tel: (+92-21) 35301779	faisal.jawed@igi.com.pk
Zaeem Haider Khan	Regional Head (North)	Tel: (+92-42) 35777863-70	zaeem.haider@igi.com.pk
Muhammad Naveed	Branch Manager (Islamabad)	Tel: (+92-51) 2604861-2	muhammad.naveed@igi.com.pk
Gul Hussain	Branch Manager (Faisalabad)	Tel: (+92-41) 2540843-45	gul.hussain@igi.com.pk
Asif Saleem	Branch Manager (RY Khan)	Tel: (+92-68) 5871652-6	asif.saleem@igi.com.pk
Mehtab Ali	Branch Manager (Multan)	Tel: (+92-61) 4512003	mahtab.ali@igi.com.pk
Zeeshan Kayani	Branch Manager (Abbotabad)	Tel: (92-992) 408243-44	zeeshan.kayani@igi.com.pk

#### **IGI Finex Securities Limited**

Trading Rights Entitlement Certificate (TREC) Holder of Karachi Stock Exchange Limited and Lahore Stock Exchange Limited | Corporate member of Pakistan Mercantile Exchange Limited

#### Head Office

Suite No 701-713, 7th Floor, The Forum, G-20, Khayaban-e-Jami Block-09, Clifton, Karachi-75600 UAN: (+92-21) 111-444-001 | (+92-21) 111-234-234 Fax: (+92-21) 35309169, 35301780 Website: w w w.igisecurities.com.pk

#### Stock Exchange Office

Part of IGI Financial Services

Room # 719, 7th Floor, KSE Building, Stock Exchange Road, Karachi. Fax: (+92-41) 2540815 Tel: (+92-21) 32429613-4, 32462651-2 , Fax: (+92-21) 32429607

#### Lahore Office

5-F.C.C. Ground Floor, Syed Maratib Ali Road, Gulberg II, Lahore Tel: (+92-42) 35777863-70, 35876075-76 Fax: (+92-42) 35763542

#### Faisalabad Office

Room #: 515-516, 5th Floor, State Life Building, 2- Liaqat Road, Faisalabad Tel: (+92-41) 2540843-45 Fax: (+92-41) 2540815

#### Is lam abad Office

Mezzanine Floor, Office 5, 6 & 7, Kashmir Plaza, Block- B, Jinnah Avenue, Blue Area, Islamabad Tel: (+92-51) 2604861-2, 2604864, 2273439 Fax: (+92-51) 2273861

#### Rahim Yar Khan Office

Plot # 12, Basement of Khalid Market, Model Tow n, Tow n Hall Road, Rahim Yar Khan Tel: (+92-68) 5871653-6, 5871652 Fax: (+92-68) 5871651



www.jamapunji.pk