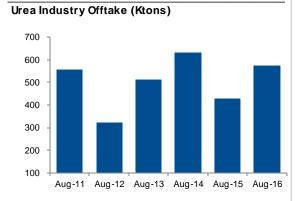
# **Day Break**

Friday, 30 September 2016

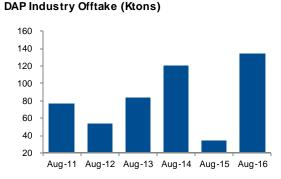


# **Sector Update**

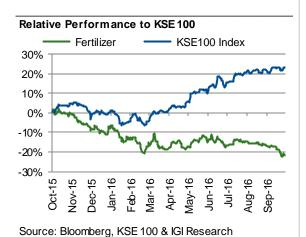
Industry Offtake (000'tons)							
	Aug-16	YoY	8MCY16	YoY			
Urea	574	34%	3,175	-16%			
Dap	134	291%	822	41%			



Source: NDFC & IGI Research



Source: NDFC & IGI Research



Rashmina Lalani/Anjali Kukreja

Analyst

rashmina.lalani@igi.com.pk Tel: (+92-21) 111-234-234 Ext.: 826

# Fertilizer Review

# Monthly slowdown in Offtake Amid Slow Demand

- Urea offtake for the month of Aug-16 went up by +34%YoY to 574k, whereas it declined by 26%MoM. Production leaped up by +8%YoY to 503k tons. With increased momentum of urea sales, inventory level has eased off at 1.3mn tons in Aug-16 from a high of 1.7mn tons in May-16.
- DAP offtake surged by +3.9xYoY to 134k tons in Aug-16, on the back of lower prices of DAP (PKR 2600/bag in Aug-16 as compared to PKR 3700/bag in Aug-15) and seasonal demand pickup. DAP offtake has soared by +41%YoY to 822k tons in 8MFY16.
- Fertilizer Sector (IGI Universe) has negatively performed by 15% in CY16TD as compared to +23% returns by KSE-100. EFERT remains our favorite pick in the sector with Dec-16 target price of PKR 97/share, offering +33% upside from last close.

### Urea Offtake went up by +34%YoY in Aug-16

Urea offtake for the month of Aug-16 went up by +34%YoY to 574k, whereas it declined by 26%MoM. Production leaped up by +8%YoY to 503k tons. With increased momentum of urea sales, inventory level has eased off at 1.3mn tons in Aug-16 from a high of 1.7mn tons in May-16.

For 8MCY16, Urea offtake faltered by 16%YoY to 3.2mn tons from 3.8mn tons in same period last year. This decline can be attributed to weak agri-economics on the back of higher urea prices in 1HCY16 and feeble international crop prices. On the other hand, production jumped up by +16%YoY to ~4mn tons in 8MCY16, from 3.4mn tons in same period last year.

### FATIMA posted the highest growth in Aug-16

FATIMA has recorded the highest growth of 4.9xYoY in urea offtake, whereas sales for FFC, FFBL and EFERT increased by +19%YoY, +34%YoY and +2%YoY in Aug-16, respectively. For 8MCY16, DAWH and AGL came out as star performers due to +16xYoY and +7xYoY rise in urea sales, on the back of better availability of gas to their plants.

## **Higher DAP offtake-Subsidy and Seasonal Demand**

DAP offtake surged by +3.9xYoY to 134k tons in Aug-16, on the back of lower prices of DAP (PKR 2600/bag in Aug-16 as compared to PKR 3700/bag in Aug-15) and seasonal demand pickup. DAP offtake has



soared by +41%YoY to 822k tons in 8MFY16. However, average DAP Margins for 8MCY16 have declined to USD 154/ton from USD 234/ton in same period last year. Currently DAP margin is hovering around USD 110/ton as compared to USD 220/ton in Sept-15.

Exhibit: Co	mpany wis	se Offtake					
K tons	Aug-16	Aug-15	YoY	MoM	8MCY16	8MCY15	YoY
FFC							
Urea	230	194	19%	-34%	1,483	1,622	-9%
FFBL							
Urea	55	41	34%	-28%	295	165	79%
DAP	49	24	105%	179%	283	314	-10%
EFERT							
Urea	150	147	2%	27%	950	1,238	-23%
NP & NPK	8	3	143%	99%	56	71	-21%
DAP	19	6	236%	22%	209	149	40%
Fatima							
Urea	72	15	390%	790%	175	269	-35%
NP	23	4	437%	-39%	296	195	52%
CAN	54	27	102%	293%	209	295	-29%
DAWH							
Urea	32	0	N/a		96	6	1462%
AGL							
Urea	31	-	N/a	206%	157	24	561%
NFML							
Urea	0	17	-99%	N/a	14	434	-97%

Source: NFDC & IGI Research

### Outlook

With urea prices at PKR 1400/bag, where sales tax on urea has been slashed from 17% to 5% from July-16 and heavy discounts on imported urea by NFML, we expect offtake to pick up further in last 4MCY16. However, DAP offtake is foreseen to jack up in 4QCY16 owing to higher demand during the quarter. We assume gas prices to remain at current levels for rest of CY16.

### Recommendation

Fertilizer Sector (IGI Universe) has negatively performed by 15% in CY16TD as compared to +23% returns by KSE-100. EFERT remains our favorite pick in the sector with Dec-16 target price of PKR 97/share, offering +33% upside from last close.



# **Important Disclaimer and Disclosures**

Research Analyst(s) Certification: The Research Analyst(s) hereby certify that the views about the company/companies and the security/securities discussed in this report accurately reflect his or her or their personal views and that he/she has not received and will not receive direct or indirect compensation in exchange for expressing specific recommendations or views in this report. The analyst(s) is principally responsible for the preparation of this research report and that he/she or his/her close family/relative does not own 1% or more of a class of common equity securities of the following company/companies covered in this report.

**Disclaimer:** The information and opinions contained herein are prepared by IGI Finex Securities Limited and is for information purposes only. Whilst every effort has been made to ensure that all the information (including any recommendations or opinions expressed) contained in this document (the information) is not misleading or unreliable, IGI Finex Securities Limited makes no representation as to the accuracy or completeness of the information. Neither, IGI Finex Securities Limited nor any director, officer or employee of IGI Finex Securities Limited shall in any manner be liable or responsible for any loss that may be occasioned as consequence of a party relying on the information. This document takes no account of the investment objectives, financial situation and particular needs of investors, who shall seek further professional advice before making any investment decision. This document and the information may not be reproduced, distributed or published by any recipient for any purpose. This report is not directed or intended for distribution to, or use by any person or entity not a client of IGI Finex Securities Limited, else directed for distribution.

Rating system: IGI Finex Securities employs three tier ratings system, depending upon expected total return (return is defined as capital gain exclusive of tax) of the security in stated time period, as follows:

Recommendation	Rating System
Buy	If target price on aforementioned security(ies) is more than 10%, from its last closing price(s)
Hold	If target priceon aforementioned security(ies) is in between -10% and 10%, from its last closing price(s)
Sell	If target priceon aforementioned security(ies) is more than -10%, from its last closing price(s)

Time Horizon: Dec - 2016

Valuation Methodology: The analyst(s) has used following valuation methodology to arrive at the target price of the said security (ies):

DCF (Discounted Cash Flow)

**Risk:** Investment in securities are subject to economic risk, market risk, interest rate risks, currency risks, credit risks, political and geopolitical risks. The performance of company(ies) covered herein mightunfavorably be affected by multiple factors including, business, economic, and political conditions. Hence, there is no assurance or guarantee that estimates, recommendation, opinion, etc. given about the security(ies)/company(ies) in the report will be achieved.

Basic Definitions and Terminologies used: Target Price: A price target is the projected price level of a financial security stated by an investment analyst or advisor. It represents a security's price that, if achieved, results in a trader recognizing the best possible outcome for his investment. Market Cap.: Market capitalization is calculated by multiplying a company's shares outstanding by current trading price. ROE: Return on equity is the amount of net income returned as a percentage of shareholders' equity. P/E: Price to Earnings ratio of a company's share price to its per-share earnings. P/B: Price to Book ratio used to compare a stock's market value to its book value. DY: The dividend yield is dividend per share, divided by the price per share.

IGI Finex Securities Limited

Research Analyst(s)

Research Identity Number: BRP009 © Copyright 2016 IGI Finex Securities Limited







# **Contact Details**

### **Research Team**

Saad Khan Tel: (+92-21) 111-234-234 Ext.: 810 Deputy Head of Research saad.khan@igi.com.pk Rashmina Lalani Senior Research Analyst Tel: (+92-21) 111-234-234 Ext.: 826 rashmina.lalani@igi.com.pk Abdullah Farhan Research Analyst Tel: (+92-21) 111-234-234 Ext.: 912 abdullah.farhan@igi.com.pk Yawar Saeed Research Analyst Tel: (+92-21) 111-234-234 Ext.: 973 yawar.saeed@igi.com.pk Abdul Sajid Database Tel: (+92-21) 111-234-234 Ext.: 974 abdul.sajid@igi.com.pk Umesh Solanki **Database Assistant** Tel: (+92-21) 111-234-234 Ext.: 966 umesh.solanki@igi.com.pk

### **Equity Sales**

Faisal Jawed Khan Head of Equities Tel: (+92-21) 35301779 faisal.jawed@igi.com.pk Zaeem Haider Khan zaeem.haider@igi.com.pk Regional Head (North) Tel: (+92-42) 35777863-70 Muhammad Naveed Branch Manager (Islamabad) muhammad.naveed@igi.com.pk Tel: (+92-51) 2604861-2 Gul Hussain Branch Manager (Faisalabad) Tel: (+92-41) 2540843-45 gul.hussain@igi.com.pk Asif Saleem Branch Manager (RY Khan) Tel: (+92-68) 5871652-6 asif.saleem@igi.com.pk Mehtab Ali Tel: (+92-61) 4512003 Branch Manager (Multan) mahtab.ali@igi.com.pk Zeeshan Kayani Branch Manager (Abbotabad) Tel: (92-992) 408243-44 zeeshan.kayani@igi.com.pk

### IGI Finex Securities Limited

Trading Rights Entitlement Certificate (TREC) Holder of Karachi Stock Exchange Limited and Lahore Stock Exchange Limited | Corporate member of Pakistan Mercantile Exchange Limited

### **Head Office**

Suite No 701-713, 7th Floor, The Forum, G-20, Khayaban-e-Jami Block-09, Clifton, Karachi-75600 UAN: (+92-21) 111-444-001 | (+92-21) 111-234-234 Fax: (+92-21) 35309169, 35301780 Website: w w w .igisecurities.com.pk

### Stock Exchange Office

Room # 719, 7th Floor, KSE Building, Stock Exchange Road, Karachi. Tel: (+92-21) 32429613-4, 32462651-2 , Fax: (+92-21) 32429607

## Lahore Office

5-F.C.C. Ground Floor, Syed Maratib Ali Road, Gulberg II, Lahore

Tel: (+92-42) 35777863-70, 35876075-76

Fax: (+92-42) 35763542

### Faisalabad Office

Room #: 515-516, 5th Floor, State Life Building, 2- Liaqat Road, Faisalabad Tel: (+92-41) 2540843-45 Fax: (+92-41) 2540815

### Islam abad Office

Mezzanine Floor, Office 5, 6 & 7, Kashmir Plaza, Block- B, Jinnah Avenue, Blue Area, Islamabad Tel: (+92-51) 2604861-2, 2604864, 2273439 Fax: (+92-51) 2273861

### Rahim Yar Khan Office

Plot # 12, Basement of Khalid Market, Model Town, Town Hall Road, Rahim Yar Khan Tel: (+92-68) 5871653-6, 5871652

Fax: (+92-68) 5871651



www.jamapunji.pk