## **Day Break**

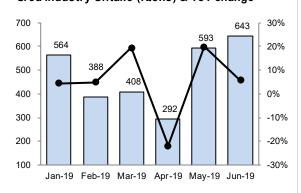
Friday, 26 July 2019

## Securities SERVING YOU SINCE 1994

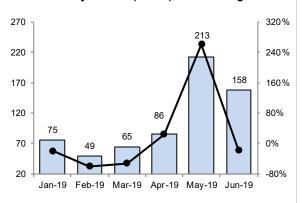
## **Sector Update**

UREA/DAP Offtake (Ktons)								
	6MCY19	YoY	5MCY19	YoY				
Urea	2,888	6%	2,245	6%				
DAP	646	-3%	488	2%				

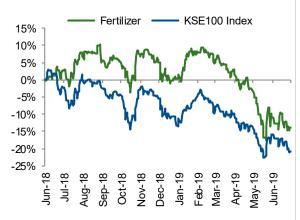
## Urea Industry Offtake (Ktons) & YoY change



#### DAP Industry Offtake (Ktons) & YoY change



#### Relative Performance to KSE 100



Source: Bloomberg, PSX & IGI Research

### Analyst Suleman Ashraf

suleman.ashraf@igi.com.pk Tel: (+92-21) 111-234-234 Ext.: 957

## **Fertilizer**

# Jun-19: Strong demand keeping urea offtake afloat; 6MCY19 sales up by +6%YoY to 2.9mntons

- As per the latest available data by NFDC for the month of Jun-19, urea offtake rose by +6%YoY to 643k tons while on a sequential basis, increased by +8%MoM.
- For DAP, offtake witnessed a decline of +67%YoY to 158k tons with total sales for 6MCY19 inching down by 3%YoY to 646k tons.
- We have a "**HOLD**" call on EFERT, based on our Dec-19 target price of PKR 71.6/share, offering +9% upside from its last closing. The company is currently trading at CY19E P/E of 5.46 x and offers a dividend yield of 16.8%.

#### Urea offtake increased by +6%YoY to 643k tons

As per the latest available data by NFDC for the month of Jun-19, urea offtake rose by +6%YoY to 643k tons while on a sequential basis increased by +8%MoM. We attribute the increase in offtake owing to pre-buying done by dealers in anticipation of price hike, resulting from proposed gas price increase and start of Kharif season. On a cumulative basis for 6MCY19, total industry offtake increased by +6%YoY to 2.89mn tons.

On an individual basis, FFC led the industry offtake at 263k tons, up by +22%YoY.However, EFERT's offtake declined by 28%YoY to 176k tons while witnessing a rebound of +24%MoM. Similarly, FFBL's urea offtake witnessed an increase of +5%MoM to 83k tons and increasing substantially by +47%YoY.

With respect to market share, FFC's share decreased to 41% during 6MCY19 with EFERT witnessing a hefty drop to 31% compared to 36% during the same period last year. Similarly, FFBL's share also declined to 7% compared to 9% during the 6months period. We attribute the decline in share of our coverage companies owing to resumption of production by Fatima (DHCL) and Agritech, contributing 11% to the total industry sales.

#### ...while DAP sales retreated by 67%YoY

For DAP, offtake reduced by 67%YoY/26%MoM to 158k tons with cumulative sales for 6MCY19 inching down by 3%YoY to 646k tons. For our coverage companies, offtake was down on sequential basis with EFERT/FFC/FFBL, reporting a drop of 50%/34%/20% to 30k/23k/61k tons. However, for the same period last year, FFBL reported an incline of +59%YoY while EFERT and FFC's sales declined by 53%/66%YoY.

With respect to market share, EFERT grabbed a share of 28% (compared to 26% in the same period last year) with FFCs' share weakened to 13% from 28%. FFBL's share, however, remained intact at 31% during 6MCY19.

Exhibit: Industry data

Industry data								
000'Tons	Jun-19	May-19	MoM	Jun-18	YoY	6MCY19	6MCY18	YoY
UREA								
Production	558	527	6%	446	25%	2,904	2,591	12%
Offtake	643	593	8%	608	6%	2,888	2,728	6%
Est. Inventory	178	266	-33%	237	-25%	-	-	n.m
DAP								
Production	71	76	-6%	72	0	387	331	17%
Offtake	158	213	-26%	190	-67%	646	667	-3%
Import	83	21	3.95x	142	-42%	267	575	-54%
Est. Inventory	504	503	0%	406	24%	-	-	n.m

Source: NFDC,IGI Research



Exhibit:

Company	wise off-take
---------	---------------

000'Tons	Jun-19	May-19	MoM	Jun-18	YoY	6MCY19	6MCY18	YoY
FFC								
Urea	263	271	-3%	215	22%	1,183	1,226	-4%
Dap	23	34	-34%	66	-66%	83	186	-55%
EFERT								
Urea	176	141	24%	245	-28%	897	994	-10%
Dap	30	60	-50%	64	-53%	181	174	4%
Np & Npk	7	10	-30%	4	74%	29	27	5%
FFBL								
Urea	83	79	5%	56	47%	214	255	-16%
Dap	61	77	-20%	39	59%	202	208	-3%
FATIMA								
Np	18	58	-68%	21	-14%	214	208	3%
Can	22	45	-52%	24	-9%	255	280	-9%
Urea	25	36	-31%	91	-73%	204	244	-16%

Source: NFDC,IGI Research

Exhibit:

Company wise urea inventory levels

	,				
000'Tons	Jun-19	May-19	MoM	Jun-18	YoY
FFC	29.7	77.4	-62%	20.3	1.47x
EFERT	14.8	3.0	5.0x	90.1	-84%
FFBL	1.4	18.5	-92.4%	0.5	2.71x
FATIMA	44.5	39.9	12%	118.0	-62%
FATIMA (DHCL)	48.9	49.1	0%	3.4	14.28x
AGRITECH-PAFL	38.9	18.6	2.0x	0.5	74.36x

Source: NFDC,IGI Research

## Recommendation

We have a "HOLD" call on EFERT, based on our Dec-19 target price of PKR 71.6/share, offering +9% upside from its last closing. The company is currently trading at CY19E P/E of 5.46x and offers a dividend yield of 16.9%.



## **Important Disclaimer and Disclosures**

Research Analyst(s) Certification: The Research Analyst(s) hereby certify that the views about the company/companies and the security/securities discussed in this report accurately reflect his or her or their personal views and that he/she has not received and will not receive direct or indirect compensation in exchange for expressing specific recommendations or views in this report. The analyst(s) is principally responsible for the preparation of this research report and that he/she or his/her close family/relative does not own 1% or more of a class of common equity securities of the following company/companies covered in this report.

Disclaimer: The information and opinions contained herein are prepared by IGI Finex Securities Limited and is for information purposes only. Whilst every effort has been made to ensure that all the information (including any recommendations or opinions expressed) contained in this document (the information) is not misleading or unreliable, IGI Finex Securities Limited makes no representation as to the accuracy or completeness of the information. Neither, IGI Finex Securities Limited nor any director, officer or employee of IGI Finex Securities Limited shall in any manner be liable or responsible for any loss that may be occasioned as consequence of a party relying on the information. This document takes no account of the investment objectives, financial situation and particular needs of investors, who shall seek further professional advice before making any investment decision. The subject Company (ies) is a client of the IGI Finex Securities Limited and IGI Finex Securities offers brokerage services to subject company (ies) on a regular basis, in line with industry practice. This document and the information may not be reproduced, distributed or published by any recipient for any purpose. This report is not directed or intended for distribution to, or use by any person or entity not a client of IGI Finex Securities Limited, else directed for distribution.

Rating system: IGI Finex Securities employs three tier ratings system, depending upon expected total return (return is defined as capital gain exclusive of tax) of the security in stated time period, as follows:

Recommendation	Rating System
Buy	If target price on aforementioned security(ies) is more than 10%, from its last closing price(s)
Hold	If target price on aforementioned security(ies) is in between -10% and 10%, from its last closing price(s)
Sell	If target price on aforementioned security(ies) is less than -10%, from its last closing price(s)

Time Horizon: Dec – 2019

Valuation Methodology: The analyst(s) has used following valuation methodology to arrive at the target price of the said

security (ies):

(Reserve Based DCF Valuation)

**Risk:** Investment in securities are subject to economic risk, market risk, interest rate risks, currency risks, and credit risks, political and geopolitical risks. The performance of company (ies) covered herein might unfavorably be affected by multiple factors including, business, economic, and political conditions. Hence, there is no assurance or guarantee that estimates, recommendation, opinion, etc. given about the security (ies)/company (ies) in the report will be achieved.

Basic Definitions and Terminologies used: Target Price: A price target is the projected price level of a financial security stated by an investment analyst or advisor. It represents a security's price that, if achieved, results in a trader recognizing the best possible outcome for his investment, Last Closing: Latest closing price, Market Cap.: Market capitalization is calculated by multiplying a company's shares outstanding by current trading price. EPS: Earnings per Share. DPS: Dividend per Share. ROE: Return on equity is the amount of net income returned as a percentage of shareholders' equity. P/E: Price to Earnings ratio of a company's share price to its per-share earnings. P/B: Price to Book ratio used to compare a stock's market value to its book value. DY: The dividend yield is dividend per share, divided by the price per share.



Research Analyst(s)

Research Identity Number: BRP009 © Copyright 2018 IGI Finex Securities Limited







## **Contact Details**

D		h	Tes	
к	esea	ırch	1 69	ım

Saad Khan	Head of Research	Tel: (+92-21) 111-234-234 Ext: 810	saad.khan@igi.com.pk
Abdullah Farhan	Senior Analyst	Tel: (+92-21) 111-234-234 Ext: 912	abdullah.farhan@igi.com.pk
Suleman Ashraf	Research Analyst	Tel: (+92-21) 111-234-234 Ext: 957	suleman.ashraf@igi.com.pk
Muhammad Saad	Research Analyst	Tel: (+92-21) 111-234-234 Ext: 816	muhammad.saad@igi.com.pk
Bharat Kishore	Database Officer	Tel: (+92-21) 111-234-234 Ext: 974	bharat.kishore@igi.com.pk

### **Equity Sales**

Faisal Jawed Khan	Head of Equities	Tel: (+92-21) 35301779	faisal.jawed@igi.com.pk
Zaeem Haider Khan	Regional Head (North)	Tel: (+92-42) 38303559-68	zaeem.haider@igi.com.pk
Muhammad Naveed	Regional Manager (Islamabad & Upper North)	Tel: (+92-51) 2604861-62	muhammad.naveed@igi.com.pk
Irfan Ali	Regional Manager (Faisalabad)	Tel: (+92-41) 2540843-45	irfan.ali@igi.com.pk
Asif Saleem	Branch Manager (RY Khan)	Tel: (+92-68) 5871652-56	asif.saleem@igi.com.pk
Mehtab Ali	Branch Manager (Multan)	Tel: (+92-61) 4512003	mahtab.ali@igi.com.pk
Zeeshan Kayani	Branch Manager (Abbottabad)	Tel: (+92-992) 408243-44	zeeshan.kayani@igi.com.pk
Ihsan Mohammad	Branch Manager (Peshawar)	Tel: (92-91) 5253035	ihsan.mohammad@igi.com.pk

IGI	Finex	Seci	ırities	Liı	mited

Trading Rights Entitlement Certificate (TREC) Holder of Pakistan Stock Exchange Limited | Corporate member of Pakistan Mercantile Exchange Limited

#### **Head Office**

Suite No 701-713, 7th Floor, The Forum, G-20, Khayaban-e-Jami Block-09, Clifton, Karachi-75600 UAN: (+92-21) 111-444-001 | (+92-21) 111-234-234

Fax: (+92-21) 35309169, 35301780 Website: www.igisecurities.com.pk

#### **Stock Exchange Office**

Room # 134, 3rd Floor, Stock Exchange Building, Stock Exchange Road, Karachi. Tel: (+92-21) 32429613-4, 32462651-2

Fax: (+92-21) 32429607

Lahore Office	
Shop # G-009, Ground Floor,	M
Packages Mall	
Tel: (+92-42) 38303560-69	
Fax: (+92-42) 38303559	

Faisalabad Office

Room #: 515-516, 5th Floor, State Life
Building, 2- Liaqat Road
Tel: (+92-41) 2540843-45
Fax: (+92-41) 2540815

Multan Office

Mezzanine Floor, Abdali Tower,
Abdali Road

Tel: (92-61) 4512003, 4571183

## Peshawar Office

2nd Floor, The Mall Tower, 35 The Mall Saddar Cantt. Tel: (92-91) 5273035, 5223882

#### Islamabad Office

Mezzanine Floor, Office 5, 6 & 7, Kashmir Plaza, Block- B, Jinnah Avenue, Blue Area Tel: (+92-51) 2604861-2, 2604864, 2273439 Fax: (+92-51) 2273861

## Rahim Yar Khan Office

Plot # 12, Basement of Khalid Market, Model Town, Town Hall Road Tel: (+92-68) 5871652-3 Fax: (+92-68) 5871651

## **Abbottabad Office**

Ground Floor, Al Fatah Shopping Center, Opp. Radio Station, Mansehra Road Tel: (+92-99) 2408243 - 44

IGI Finex Securities Limited

Research Analyst(s)

Research Identity Number: BRP009 © Copyright 2019 IGI Finex Securities Limited



