Day Break

Thursday, 23 January 2020



COMPANY UPDATE

Mari Petroleum Company Limited

Oil & Gas Exploration Companies

Recommend	ation	BUY
Target Price:	Dec/20	1,774.9
Last Closing:	22-Jan-20	1,454.5
Upside:		22.0
Valuation Meth	nodology:	Reserve based - Discounted
		Cash Flow (DCF)
Time Horizon:		11M

М	ar	k۵	+	Da	ta

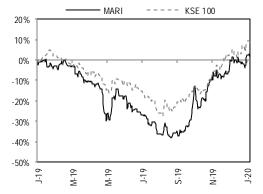
Market Data			
Bloomberg Tkr.			MARIPA
Shares (mn)			133.4
Free Float Shares (mn)		26.7	
Free Float Shares (%)		20.0%	
Market Cap (PKRbn US	194.0	1,253.3	
Exchange		•	KSE 100
Price Info.	90D	06M	12M
Abs. Return	25.7	38.7	1.4
Lo	1,015.4	830.0	830.0
Hi	1,374.2	1,374.2	1,374.2

Key Company Financials

Period End: Jun

i choa Lia. Jan					
PKRbn	FY19a	FY20e	FY21f	FY22f	
Total Revenue	59.4	71.0	75.7	75.1	
Net Income	24.3	31.7	32.6	32.6	
EPS (PKR)	182.4	237.8	244.7	244.3	
DPS (PKR)	6.0	6.5	6.6	6.7	
Total Assets	220.1	255.3	258.1	259.0	
Total Equity	63.6	95.9	127.7	159.5	
Key Financial Ratios					
ROE(%)	46.8	46.9	39.8	29.2	
P/E (x)	8.0	6.1	5.9	6.0	
P/B (x)	4.8	3.1	2.0	1.5	
DY (%)	0.4	0.4	0.5	0.5	

Relative Price Performance



Source: Bloomberg, PSX & IGI Research

Abdullah Farhan

Analyst Abdullah.farhan@igi.com.pk Tel: (+92-21) 111-234-234 Ext.: 912

Oil & Gas Exploration Companies

MARI: PKR depreciation and higher well head gas price for Mari field to lift 2QFY20 EPS by +8%YoY

- ✓ Mari Petroleum Company Limited's (MARI) board meeting is scheduled on 24th Jan-20 to announce financial result for 2QFY20, where we expect the company to post earnings of PKR 6.37bn (EPS PKR 47.71), up by +8%YoY,
- ✓ We estimate incline in earnings on the back a) 16%YoY depreciation of PKR against greenback despite 5%YoY drop in oil prices, b) higher wellhead gas price for Mari field and, c) higher other income on account of increased income on bank deposit and short term investments,
- ✓ On quarterly basis, earnings are expected to drop by 15%QoQ on the back of 21%QoQ drop in revenues led by 11%QoQ drop in Mari gas field production,
- ✓ We recommend a 'BUY" stance on MARI with our Dec-20 target price of PKR 1,774.9/share offering 22% upside from last close. The company is currently trading at FY20 P/E of 6.1x.

Earnings to clock in at PKR 47.71/share for 2QFY20, up by +8%YoY

Mari Petroleum Company Limited's (MARI) board meeting is scheduled on 24th Jan-20 to announce financial result for 2QFY20, where we expect the company to post earnings of PKR 6.37bn (EPS PKR 47.71), up by +8%YoY, compared to PKR 5.92bn (EPS PKR 44.35) in the same period last year. We estimate incline in earnings on the back a) 16%YoY depreciation of PKR against greenback despite 5%YoY drop in oil prices, b) higher wellhead gas price for Mari field reaching 100% of the applicable price and, c) higher other income on account of increased income on bank deposit and short term investments. However exploration cost is likely to remain high due to increased prospecting expense in Bannu West, Kalchas and Block-28 blocks which is expected to limit earnings growth during 2QFY20. To note, MARI did not incur any dry well cost during the quarter.

Exhibit: Financial Highlights						
PKRmn	2QFY20E	2QFY19	YoY	1HFY20E	1HFY19	YoY
Net Sales	14,020	14,646	-4%	31,869	28,987	10%
Royalty	1,786	1,857	-4%	4,043	3,685	10%
Operating Expense	2,594	2,889	-10%	5,849	5,657	3%
Exploration Expense	1,568	971	62%	3,610	2,647	36%
Gross Profit	7,498	8,317	-10%	16,983	15,799	7%
EBIT	7,858	8,449	-7%	17,633	16,170	9%
Finance Income	1,237	336	268%	2,420	604	301%
Finance Cost	239	51	369%	488	338	44%
PBT	8,857	8,734	1%	19,565	16,435	19%
PAT	6,365	5,916	8%	13,828	11,058	25%
EPS (PKR)	47.71	44.35		103.66	82.89	
DPS (PKR)	4.00	4.00		4.00	4.00	
Source: IGI Research and Company Financials No of Shares: 133.4mm				33.4mn		

Mari gas field production down substantially during 2QFY20

Total gas production for the Company fell down by 13%YoY on the back of nearly 13%YoY drop in flows from Mari gas field. This was primarily on the back of planned shut-down of FFC plant, lower offtake from FPDCL and reduced



requirement from WAPDA. Although during planned shutdown of customer plant, Mari field benchmark production for Petroleum Policy 2012 (PP12) pricing is lower, but substantial drop in production is likely to reduce incremental production entitled for PP12 by 41%YoY (44%QoQ).

Lower gas production to drag earnings down on quarterly basis

On a quarterly basis, earnings are expected to drop by 15%QoQ on the back of 21%QoQ drop in revenues led by 11%QoQ drop in Mari gas field production. Oil production declined by 2%QoQ on the back of lower flows from Mari, Sujal and Dharian.

Exhibit: MARI gas production (mmcfd)

Lower gas production from Mari field during 2QFY20 dragged total gas production

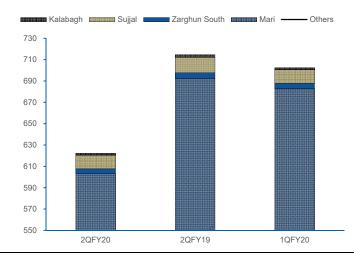
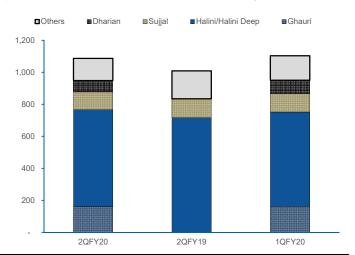


Exhibit: MARI oil production (bopd)

Oil production remained stable on the back of addition of Dharian oil discovery



Recommendation

We recommend a 'BUY" stance on MARI with our Dec-20 target price of PKR 1,774.9/share offering 22% upside from last close. The company is currently trading at FY20 P/E of 6.1x.



Important Disclaimer and Disclosures

Research Analyst(s) Certification: The Research Analyst(s) hereby certify that the views about the company/companies and the security/securities discussed in this report accurately reflect his or her or their personal views and that he/she has not received and will not receive direct or indirect compensation in exchange for expressing specific recommendations or views in this report. The analyst(s) is principally responsible for the preparation of this research report and that he/she or his/her close family/relative does not own 1% or more of a class of common equity securities of the following company/companies covered in this report.

Disclaimer: The information and opinions contained herein are prepared by IGI Finex Securities Limited and is for information purposes only. Whilst every effort has been made to ensure that all the information (including any recommendations or opinions expressed) contained in this document (the information) is not misleading or unreliable, IGI Finex Securities Limited makes no representation as to the accuracy or completeness of the information. Neither, IGI Finex Securities Limited nor any director, officer or employee of IGI Finex Securities Limited shall in any manner be liable or responsible for any loss that may be occasioned as consequence of a party relying on the information. This document takes no account of the investment objectives, financial situation and particular needs of investors, who shall seek further professional advice before making any investment decision. The subject Company is a client of the brokerage house and revenue from such service on regular basis is received in line with industry practice. This document and the information may not be reproduced, distributed or published by any recipient for any purpose. This report is not directed or intended for distribution to, or use by any person or entity not a client of IGI Finex Securities Limited, else directed for distribution.

Rating system: IGI Finex Securities employs three tier ratings system, depending upon expected total return (return is defined as capital gain exclusive of tax) of the security in stated time period, as follows:

Recommendation	Rating System
Buy	If target price on aforementioned security(ies) is more than 10%, from its last closing price(s)
Hold	If target price on aforementioned security(ies) is in between -10% and 10%, from its last closing price(s)
Sell	If target price on aforementioned security(ies) is less than -10%, from its last closing price(s)

Time Horizon: Dec – 2019

Valuation Methodology: The analyst(s) has used following valuation methodology to arrive at the target price of the said

security (ies):

(Reserve Based DCF Valuation)

Risk: Investment in securities are subject to economic risk, market risk, interest rate risks, currency risks, and credit risks, political and geopolitical risks. The performance of company (ies) covered herein might unfavorably be affected by multiple factors including, business, economic, and political conditions. Hence, there is no assurance or guarantee that estimates, recommendation, opinion, etc. given about the security (ies)/company (ies) in the report will be achieved.

Basic Definitions and Terminologies used: Target Price: A price target is the projected price level of a financial security stated by an investment analyst or advisor. It represents a security's price that, if achieved, results in a trader recognizing the best possible outcome for his investment, Last Closing: Latest closing price, Market Cap.: Market capitalization is calculated by multiplying a company's shares outstanding by current trading price. EPS: Earnings per Share. DPS: Dividend per Share. ROE: Return on equity is the amount of net income returned as a percentage of shareholders' equity. P/E: Price to Earnings ratio of a company's share price to its per-share earnings. P/B: Price to Book ratio used to compare a stock's market value to its book value. DY: The dividend yield is dividend per share, divided by the price per share.





Contact Details

Saad Khan	Head of Research	Tel: (+92-21) 111-234-234 Ext: 810	saad.khan@igi.com.pk
Abdullah Farhan	Senior Analyst	Tel: (+92-21) 111-234-234 Ext: 912	abdullah.farhan@igi.com.pk
Suleman Ashraf	Research Analyst	Tel: (+92-21) 111-234-234 Ext: 957	suleman.ashraf@igi.com.pk
Muhammad Saad	Research Analyst	Tel: (+92-21) 111-234-234 Ext: 816	muhammad.saad@igi.com.pk
Bharat Kishore	Database Officer	Tel: (+92-21) 111-234-234 Ext: 974	bharat.kishore@igi.com.pk

Equity Sales

Faisal Jawed Khan	Head of Equities	Tel: (+92-21) 35301779	faisal.jawed@igi.com.pk
Zaeem Haider Khan	Regional Head (North)	Tel: (+92-42) 38303559-68	zaeem.haider@igi.com.pk
Muhammad Naveed	Regional Manager (Islamabad & Upper North)	Tel: (+92-51) 2604861-62	muhammad.naveed@igi.com.pk
Irfan Ali	Regional Manager (Faisalabad)	Tel: (+92-41) 2540843-45	irfan.ali@igi.com.pk
Asif Saleem	Branch Manager (RY Khan)	Tel: (+92-68) 5871652-56	asif.saleem@igi.com.pk
Mehtab Ali	Branch Manager (Multan)	Tel: (+92-61) 4512003	mahtab.ali@igi.com.pk
Zeeshan Kayani	Branch Manager (Abbottabad)	Tel: (+92-992) 408243-44	zeeshan.kayani@igi.com.pk

Lahore Office

IGI Finex Securities Lim	hati

Trading Rights Entitlement Certificate (TREC) Holder of Pakistan Stock Exchange Limited |
Corporate member of Pakistan Mercantile Exchange Limited

Head Office

Suite No 701-713, 7th Floor, The Forum, G-20, Khayaban-e-Jami Block-09, Clifton, Karachi-75600 UAN: (+92-21) 111-444-001 | (+92-21) 111-234-234

Fax: (+92-21) 35309169, 35301780 Website: www.igisecurities.com.pk

Stock Exchange Office

Room # 134, 3rd Floor, Stock Exchange Building, Stock Exchange Road, Karachi.

Tel: (+92-21) 32429613-4, 32462651-2

Fax: (+92-21) 32429607

Shop # G-009, Ground Floor,	Mezzanine Floor, Office 5, 6 & 7, Kashmir Plaza,
Packages Mall	Block- B, Jinnah Avenue, Blue Area
Tel: (+92-42) 38303560-69	Tel: (+92-51) 2604861-2, 2604864, 2273439
Fax: (+92-42) 38303559	Fax: (+92-51) 2273861
Faisalabad Office	Rahim Yar Khan Office
Room #: 515-516, 5th Floor, State Life	Plot # 12, Basement of Khalid Market,
Building, 2- Liaqat Road	Model Town, Town Hall Road
Tel: (+92-41) 2540843-45	Tel: (+92-68) 5871652-3
Fax: (+92-41) 2540815	Fax: (+92-68) 5871651
Multan Office	Abbottabad Office
Mezzanine Floor, Abdali Tower,	Ground Floor, Al Fatah Shopping Center,
Abdali Road	Opp. Radio Station, Mansehra Road
Tel: (92-61) 4512003, 4571183	Tel: (+92-99) 2408243 - 44

IGI Finex Securities Limited

Research Analyst(s)

Research Identity Number: BRP009 © Copyright 2019 IGI Finex Securities Limited



Islamabad Office

