Day Break

Wednesday, 29 March 2017



COMPANY UPDATE

PAKISTAN PETROLEUM LIMITED OIL & GAS EXPLORATION COMPANIES

Recommendation	BUY
Target Price	205.4
Last Closing 28-Mar-17	152.9
Upside	34.4
Market Data	
Bloomberg Tkr.	PPL PA
Shares (mn)	1,971.7
Free Float Shares (mn)	481.3
Free Float Shares (%)	24.4%
Market Cap (PKRbn USDmn)	301.4 2,875.2
Exchange	KSE 100

90D

(18.1)

155.0

193.3

180D

148.4

193.3

(2.3)

365D

19.5 127.4

193.3

Key Company Financials

Period End: Jun

Price Info.

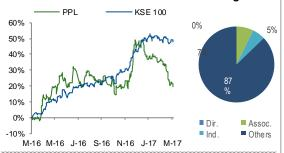
Abs. Return

I ow

High

Perioa Ena: Jun						
PKRbn	FY16A	FY17E	FY18F	FY19F		
Total Revenue	80.2	93.0	109.8	106.4		
Net Income	17.24	27.9	34.3	32.1		
EPS (PKR)	8.7	14.2	17.4	16.3		
DPS (PKR)	5.8	6.3	7.8	7.3		
Total Assets	272.5	284.6	304.4	322.9		
Total Equity	272.5	284.6	304.4	322.9		
Key Financial Ratios						
ROE (%)	6.3	9.8	11.3	10.0		
P/E (x)	17.5	10.8	8.8	9.4		
P/B (x)	1.1	1.1	1.0	0.9		
DY (%)	3.8	4.1	5.1	4.7		

Relative Price Performance & Shareholding



About the Company

The Company was incorporated in Pakistan in 1950 with the main objectives of conducting exploration, prospecting, development and production of oil and natural gas resources.

Source: Bloomberg, KSE 100 & IGI Research

Abdullah Farhan

Research Analyst abdullah.farhan@igi.com.pk Tel: (+92-21) 111-234-234 Ext.: 912

Oil & Gas – Exploration Companies

PPL: Despite Downward Earning Revision, Fundamental depict a Strong "BUY"

- We have revised our earnings for Pakistan Petroleum Limited (PPL) for FY17E and FY18F down by 24%YoY and 15%YoY to PKR 14.4/share and PKR 17.4/share, respectively.
- However, we believe production enhancement through new discoveries and development wells such as Sui, Adhi and Nashpa warrant a +64%YoY and +21%YoY growth in earning in FY17E and FY18F, respectively.
- We maintain our "BUY" call on PPL with our Dec-17 target price of PKR 205/share, offering +34% upside from its last closing. The company is currently trading at a FY17E P/E of 10.8x and offers a dividend yield of 4.1%.

Earnings revised down based on delay in production commencement from new discoveries...

We have revised our earnings for Pakistan Petroleum Limited (PPL) for FY17E and FY18F down by 24%YoY and 15%YoY to PKR 14.4/share and PKR 17.4/share, respectively. The downside in our earnings emanates from a) delay in production commencement of new discoveries from Gambat South and Dhok Sultan, b) delay in official announcement of new Gas Price Agreement (GPA) for Sui field, c) higher exploration cost due to aggressive drilling plans, and d) lower other income as a result of maturity of PIBs in Aug-16. However, other operating expenses are expected to drop as impairment from the date of acquisition of PPL's subsidiary has been recorded in preceding years.

$... despite \ delayed \ commencement, strong \ fundamentals \ should \ accrete \ high \ earning \ growth$

We believe production enhancement through new discoveries and development wells such as Sui, Adhi and Nashpa warrant a +64%YoY and +21%YoY growth in earning in FY17E and FY18F, respectively.

While absence of impairment loss, should allow for lower other expense in FY17E...

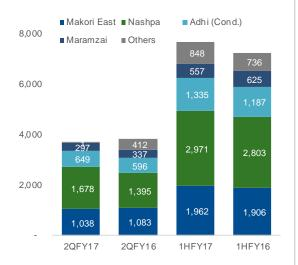
The company along with its FY16 financial results announced total impairment loss of PKR 6.6bn as calculated by Messrs. RPS Energy Consultants Limited. Total value of investment was evaluated at PKR 9.1bn (including working capital) by the consultant as against PKR 15.7bn determined by internal technical team of the company. The company had previously charged impairment loss of PKR 5.4bn during FY15 and additional charge comes at PKR 1.2bn (total impairment of PKR 6.6bn). Impairment charge has been excluded from FY15 profitability and has been booked against FY13/14 earnings. Henceforth, in the absence of further impairment loss other operating expenses are estimated to come down.



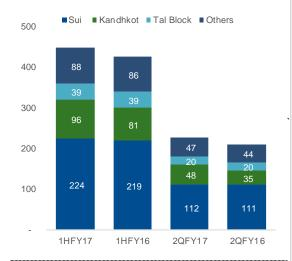




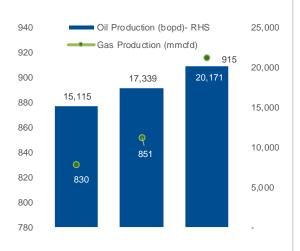
Total Oil Production in 1HFY17 (bopd)



Total Gas Production in 1HFY17 (mmcfd)



Total Estimated Oil and Gas Production



Source: Company Financials, PPIS & IGI Research

...and new GPA offering higher wellhead price for Sui field will serve as key earning catalyst

While in addition to revised wellhead gas price for Sui field (yet to be incorporated) will serve as a key catalyst. We estimate wellhead price for Sui field under new GPA to have annualized earnings impact of PKR 3.62/share (after tax) and will lift our target price for PPL to PKR 237.6/share, providing an upside of +15.4% from current target price of PKR 205.9/share. Although an agreement has been signed between Federal Government, Government of Baluchistan and Ministry of Power and Natural Resources (MPNR), we still await formal notification from the company and OGRA to incorporate in our assumptions. We have removed revised wellhead price for Sui field from our assumption and incorporate once official notice is circulated.

However, higher exploration cost along with lower other income will keep earnings growth in FY17 in check

PPL spudded 12 exploratory and 11 development wells in FY16, resulting in six discoveries in company operated fields while four in partner operated. The company plans on spudding 13 exploratory and 9 development wells in FY17 out of which 4 exploratory and 6 development wells have been spudded so far. Whereas PPL has incurred 3 dry well cost up until Feb-17. As a result we foresee higher exploration cost to dilute earnings in FY17 while other income is expected to come down by 13%YoY in FY17 as a result of maturity of PIBs.

...as well as, delay in production commencement from new discoveries in Gambat South and Dhok Sultan

New discoveries in Gambat South and Dhok Sultan with a cumulative expected oil and gas production of 771bopd and 104mmcfd, respectively is yet to commence production. As a result of delayed production start, we have moved our estimated production commencement date to 4QFY17 and 1QFY18, respectively. Whereby, we expect upcoming production from new discoveries to add PKR 1.99/share and PKR 5.57/share to company's earnings in FY17E and FY18F, respectively.

Recommendation

We maintain our **"BUY"** call on PPL with our Dec-17 target price of PKR 205/share, offering +34% upside from its last closing. The company is currently trading at a FY17E P/E of 10.8x and offers a dividend yield of 4.1%.

Exhibit

Financial Highlights

PKRmn	2QFY17	2QFY16	YoY	1HFY17	1HFY16	YoY
Net Sales	21,215	20,702	2%	40,025	41,312	-3%
Field Expenditure	11,338	9,052	25%	20,103	20,042	0%
Gross Profit	7,406	9,251	-20%	15,225	16,477	-8%
Other Income	1,111	1,512	-27%	2,235	3,043	-27%
Other Expense	227	2,624	-91%	868	3,058	-72%
Finance Cost	116	164	-30%	232	328	-29%
PBT	8,175	7,975	3%	16,360	16,133	1%
PAT	6,048	5,980	1%	11,797	11,896	-1%
EPS (PKR)	3.07	3.03	1%	5.98	6.03	-1%
DPS (PKR)	3.00	2.25		3.00	2.25	

Source: IGI Research and Company Financials



Important Disclaimer and Disclosures

Research Analyst(s) Certification: The Research Analyst(s) hereby certify that the views about the company/companies and the security/securities discussed in this report accurately reflect his or her or their personal views and that he/she has not received and will not receive direct or indirect compensation in exchange for expressing specific recommendations or views in this report. The analyst(s) is principally responsible for the preparation of this research report and that he/she or his/her close family/relative does not own 1% or more of a class of common equity securities of the following company/companies covered in this report.

Disclaimer: The information and opinions contained herein are prepared by IGI Finex Securities Limited and is for information purposes only. Whilst every effort has been made to ensure that all the information (including any recommendations or opinions expressed) contained in this document (the information) is not misleading or unreliable, IGI Finex Securities Limited makes no representation as to the accuracy or completeness of the information. Neither, IGI Finex Securities Limited nor any director, officer or employee of IGI Finex Securities Limited shall in any manner be liable or responsible for any loss that may be occasioned as consequence of a party relying on the information. This document takes no account of the investment objectives, financial situation and particular needs of investors, who shall seek further professional advice before making any investment decision. This document and the information may not be reproduced, distributed or published by any recipient for any purpose. This report is not directed or intended for distribution to, or use by any person or entity not a client of IGI Finex Securities Limited, else directed for distribution.

Rating system: IGI Finex Securities employs three tier ratings system, depending upon expected total return (return is defined as capital gain exclusive of tax) of the security in stated time period, as follows:

Recommendation	Rating System
Buy	If target price on aforementioned security(ies) is more than 10%, from its last closing price(s)
Hold	If target priceon aforementioned security(ies) is in between -10% and 10%, from its last closing price(s)
Sell	If target price on aforementioned security(ies) is less than -10%, from its last closing price(s)

Time Horizon: Dec - 2017

Valuation Methodology: The analyst(s) has used following valuation methodology to arrive at the target price of the said security (ies):

(Reserve Based DCF Valuation)

Risk: Investment in securities are subject to economic risk, market risk, interest rate risks, currency risks, credit risks, political and geopolitical risks. The performance of company(ies) covered herein mightunfavorably be affected by multiple factors including, business, economic, and political conditions. Hence, there is no assurance or guarantee that estimates, recommendation, opinion, etc. given about the security(ies)/company(ies) in the report will be achieved.

Basic Definitions and Terminologies used: Target Price: A price target is the projected price level of a financial security stated by an investment analyst or advisor. It represents a security's price that, if achieved, results in a trader recognizing the best possible outcome for his investment. Market Cap.: Market capitalization is calculated by multiplying a company's shares outstanding by current trading price. ROE: Return on equity is the amount of net income returned as a percentage of shareholders' equity. P/E: Price to Earnings ratio of a company's share price to its per-share earnings. P/B: Price to Book ratio used to compare a stock's market value to its book value. DY: The dividend yield is dividend per share, divided by the price per share.

IGI Finex Securities Limited

Research Analyst(s)

Research Identity Number: BRP009
© Copyright 2016 IGI Finex Securities Limited







Contact Details

Research Team

Saad Khan Deputy Head of Research Tel: (+92-21) 111-234-234 Ext: 810 saad.khan@igi.com.pk Abdullah Farhan Research Analyst Tel: (+92-21) 111-234-234 Ext: 912 abdullah.farhan@igi.com.pk Jawad Ameer Ali Research Analyst Tel: (+92-21) 111-234-234 Ext: 816 jawad.ameer@igi.com.pk Anjali Kukreja Research Analyst Tel: (+92-21) 111-234-234 Ext: 957 anjali.kukreja@igi.com.pk Umesh Solanki Database Manager Tel: (+92-21) 111-234-234 Ext: 974 umesh.solanki@igi.com.pk

Equity Sales

Faisal Jawed Khan Head of Equities Tel: (+92-21) 35301779 faisal.jawed@igi.com.pk Zaeem Haider Khan Regional Head (North) Tel: (+92-42) 35777863-70 zaeem.haider@igi.com.pk Muhammad Naveed Tel: (+92-51) 2604861-62 muhammad.naveed@igi.com.pk Branch Manager (Islamabad) Branch Manager (Faisalabad) gul.hussain@igi.com.pk Gul Hussain Tel: (+92-41) 2540843-45 Asif Saleem Branch Manager (RY Khan) Tel: (+92-68) 5871652-56 asif.saleem@igi.com.pk Mehtab Ali Branch Manager (Multan) Tel: (+92-61) 4512003 mahtab.ali@igi.com.pk Zeeshan Kayani Branch Manager (Abbottabad) Tel: (+92-992) 408243-44 zeeshan.kayani@igi.com.pk

IGI Finex Securities Limited

Trading Rights Entitlement Certificate (TREC) Holder of Pakistan Stock Exchange Limited | Corporate member of Pakistan Mercantile Exchange Limited

Head Office

Suite No 701-713, 7th Floor, The Forum, G-20, Khayaban-e-Jami Block-09, Clifton, Karachi-75600 UAN: (+92-21) 111-444-001 | (+92-21) 111-234-234 Fax: (+92-21) 35309169, 35301780

Website: w w w .igisecurities.com.pk

Stock Exchange Office

Room # 719, 7th Floor, KSE Building, Stock Exchange Road, Karachi. Tel: (+92-21) 32429613-4, 32462651-2, Fax: (+92-21) 32429607

Lahore Office

5-F.C.C. Ground Floor, Syed Maratib Ali Road, Gulberg II, Lahore Tel: (+92-42) 35777863-70, 35876075-76 Fax: (+92-42) 35763542

Faisalabad Office

Room #: 515-516. 5th Floor. State Life Building, 2- Liaqat Road, Faisalabad Tel: (+92-41) 2540843-45 Fax: (+92-41) 2540815

Multan Office

Mezzanine Floor, Abdali Tower, Abdali Road, Multan Phone: (92-992) 408243 - 44

Islamabad Office

Mezzanine Floor, Office 5, 6 & 7, Kashmir Plaza, Block- B, Jinnah Avenue, Blue Area, Islamabad Tel: (+92-51) 2604861-2, 2604864, 2273439 Fax: (+92-51) 2273861

Rahim Yar Khan Office

Plot # 12. Basement of Khalid Market. Model Town, Town Hall Road, Rahim Yar Khan Tel: (+92-68) 5871653-6, 5871652 Fax: (+92-68) 5871651

Abbottabad Office

Ground Floor, Al Fatah ShoppinigCenter, Opp. Radio Station, MansehraRoad, Abbottabad Phone: (+92-99) 2408243 - 44



www.jamapunji.pk

