# **Day Break**

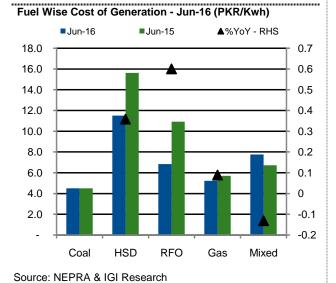
Tuesday, 16 August 2016



## **Sector Update**

Monthly Power Generation MIX (Jun-16) - Gwn						
Source	Jun-16	Jun-15	YoY	May-16	MoM	
Hydel	3,740	3,973	-6%	3,584	4%	
RFO	3,421	2,484	38%	2,733	25%	
Gas	2,667	2,722	-2%	2,964	-10%	
HSD	198	127	56%	23	778%	
Others	711	621	15%	700	2%	
Total	10.737	9.927	8%	10.003	7%	

## Fuel Wise Generation Mix (%) ■ Others ■HSD ■ Gas ■ RFO ■ Hydel 100% 90% 80% 70% 60% 50% 40% 30% 20% 10% 0% Feb-14 Apr-14 Jun-14 Aug-14 Oct-14 Feb-15 Apr-15



Analyst

#### Abdullah Farhan

abdullah.farhan@igi.com.pk Tel: (+92-21) 111-234-234 Ext.: 912

# Power Generation & Distribution

# Generation up by +4%YoY in FY16

- As per latest data available at NEPRA, overall power generation during the month of Jun-16 surged by +8%YoY. Power production through RFO jumped up massively by +38%YoY while generation through Hydel/Gas declined by 6%YoY/2%YoY during Jun-16.
- As per Nepra, power cost on RFO is up by +15%MoM to PKR 6.83/Kwh which is higher than PKR 5.24/Kwh for gas, since international FO prices kept rising from Feb-16.
- We expect generation on gas to increase due to higher LNG import going forward. RFO based generation is expected to decline in Jul-16 owing in to increase in generation cost and increase in hydel based power production during monsoon season.

#### Power Production Depicts +8%YoY Growth in Jun-16

As per latest data available at NEPRA, overall power generation during the month of Jun-16 surged by +8%YoY. Power production through RFO jumped up massively by +38%YoY while generation through Hydel/Gas declined by 6%YoY/2%YoY during Jun-16.

### FO: Generation up substantially by +38%YoY in Jun-16

Power generation through RFO in Jun-16 leaped up massively by +38%YoY to 2,733Gwh, owing to a) +71%YoY (up by 191Gwh) higher generation from KAPCO block-II, b) Pakgen Power's plant coming online post replacement of transformer, c) +42%YoY (up by 55.8 Gwh) increase in generation from AES Lalpir.

# Gas: Lower Output from KAPCO drags Generation down by 2%YoY

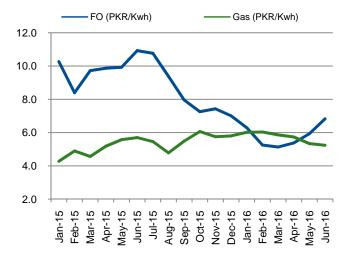
Gas based power generation dropped by 2%YoY in Jun-16 owing to 99%YoY/86%YoY decline in production from KAPCO Block-II/Block-III. Power production from Saif Power and Halmore commenced production owing to availability of gas through LNG supply.

#### Generation Cost on RFO Further Mounts to PKR 6.83/Kwh

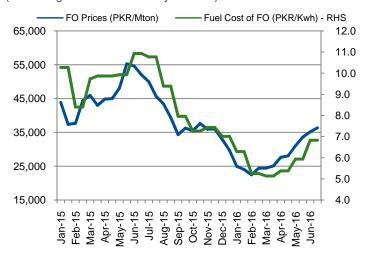
As per Nepra, power cost on RFO is up by +15%MoM to PKR 6.83/Kwh which is higher than PKR 5.24/Kwh for gas, since international FO prices kept rising from Feb-16, whereas gas prices remained constant. For the month of Jul-16, international RF0 (180cst bunker fuel) prices have averaged out at USD 245/MTon as compared to USD 238/MTon in Jun-16.







**Exhibit:** FO Prices (PKR/Mton) and Fuel Cost of FO-PKR/Kwh (According to Data released by NEPRA)



Source: IGI Research, NEPRA

#### Generation up by +4%YoY in FY16

Overall power generation was up by+4%YoY to 101,122Gwh in FY16, where a) gas based power production went up by +28%YoY to 28,914Gwh owing to availability of LNG, b) RFO based generation plunged by 4%YoY to 30,286Gwh and, c) generation through Hydel leaped up by +5%YoY to 34,272Gwh.

#### **Outlook**

We expect generation on gas to increase due to higher LNG import going forward. RFO based generation is expected to decline in Jul-16 owing in to increase in generation cost and increase in hydel based power production during monsoon season. Hydel based power is anticipated to improve further from Jul-16 on the back of better availability of water during monsoon season.

Exhibit: Power Generation Mix (Jun-16)								
GWH	Jun-16	Jun-15	YoY	May-16	MoM	FY16	FY15	YoY
Hydel	3,740	3,973	-6%	3,584	4%	34,272	32,563	5%
RFO	3,421	2,484	38%	2,733	25%	30,286	31,642	-4%
Gas	2,667	2,722	-2%	2,964	-10%	28,914	22,517	28%
HSD	198	127	56%	23	778%	1,428	2,916	-51%
Others	711	621	15%	700	2%	6,222	7,358	-15%
Total	10,737	9,927	8%	10,003	7%	101,122	96,996	4%

Source: IGI Research, NEPRA





#### **Analyst Certification**

The analyst^ hereby certify that the views about the company/companies and the security/securities discussed in this report are accurately expressed and that he/she has not received and will not receive direct or indirect compensation in exchange for expressing specific recommendations or views in this report. The analyst is principally responsible for the preparation of this research report and that he/she or his/her close family/relative does not own 1% or more of a class of common equity securities of the following company/companies covered in this report.

#### **Disclaimer**

This document has been prepared by IGI Finex Securities Limited and is for information purposes only. Whilst every effort has been made to ensure that all the information (including any recommendations or opinions expressed) contained in this document (the information) is not misleading or unreliable, IGI Finex Securities Limited makes no representation as to the accuracy or completeness of the information. Neither, IGI Finex Securities Limited nor any director, officer or employee of IGI Finex Securities Limited shall in any manner be liable or responsible for any loss that may be occasioned as consequence of a party relying on the information. This document takes no account of the investment objectives, financial situation and particular needs of investors, who shall seek further professional advice before making any investment decision. This document and the information may not be reproduced, distributed or published by any recipient for any purpose.

#### Rating system

IGI Finex Securities employs three tier ratings system, depending upon expected total return (return is defined as capital gain exclusive of tax) of the security in stated time period, as follows:

Recommendation	Rating System
Buy	If return on aforementioned security(ies) is more than 10%, from its last closing price(s)
Hold	If return on aforementioned security(ies) is in between -10% and 10%, from its last closing price(s)
Sell	If return on aforementioned security(ies) is more than -10%, from its last closing price(s)

A Packages Group Company



## **Contact Details**

#### Research Team

Saad Khan Tel: (+92-21) 111-234-234 Ext.: 810 Deputy Head of Research saad.khan@igi.com.pk Rashmina Lalani Senior Research Analyst Tel: (+92-21) 111-234-234 Ext.: 826 rashmina.lalani@igi.com.pk Abdullah Farhan Research Analyst Tel: (+92-21) 111-234-234 Ext.: 912 abdullah.farhan@igi.com.pk Yawar Saeed Research Analyst Tel: (+92-21) 111-234-234 Ext.: 973 yawar.saeed@igi.com.pk Abdul Sajid Database Tel: (+92-21) 111-234-234 Ext.: 974 abdul.sajid@igi.com.pk Umesh Solanki **Database Assistant** Tel: (+92-21) 111-234-234 Ext.: 966 umesh.solanki@igi.com.pk

#### **Equity Sales**

Faisal Jawed Khan Head of Equities Tel: (+92-21) 35301779 faisal.jawed@igi.com.pk Zaeem Haider Khan zaeem.haider@igi.com.pk Regional Head (North) Tel: (+92-42) 35777863-70 Muhammad Naveed Branch Manager (Islamabad) muhammad.naveed@igi.com.pk Tel: (+92-51) 2604861-2 Gul Hussain Branch Manager (Faisalabad) Tel: (+92-41) 2540843-45 gul.hussain@igi.com.pk Laiq-Ur-Rehman Branch Manager (RY Khan) Tel: (+92-68) 5871653-6 Laiq.qureshi@igi.com.pk

#### IGI Finex Securities Limited

Trading Rights Entitlement Certificate (TREC) Holder of Karachi Stock Exchange Limited and Lahore Stock Exchange Limited | Corporate member of Pakistan Mercantile Exchange Limited

#### **Head Office**

Suite No 701-713, 7th Floor, The Forum, G-20, Khayaban-e-Jami Block-09, Clifton, Karachi-75600 UAN: (+92-21) 111-444-001 | (+92-21) 111-234-234 Fax: (+92-21) 35309169, 35301780 Website: w w w .igisecurities.com.pk

#### Stock Exchange Office

Room# 719, 7th Floor, KSE Building, Stock Exchange Road, Karachi. Fax: (+92-41) 2540815 Tel: (+92-21) 32429613-4, 32462651-2, Fax: (+92-21) 32429607

#### Lahore Office

5-F.C.C. Ground Floor, Syed Maratib Ali Road, Gulberg II, Lahore

Tel: (+92-42) 35777863-70, 35876075-76

Fax: (+92-42) 35763542

#### Faisalabad Office

Room #: 515-516, 5th Floor, State Life Building, 2- Liaqat Road, Faisalabad Tel: (+92-41) 2540843-45

#### Islam abad Office

Mezzanine Floor, Office 5, 6 & 7, Kashmir Plaza, Block- B, Jinnah Avenue, Blue Area, Islamabad Tel: (+92-51) 2604861-2, 2604864, 2273439

Fax: (+92-51) 2273861

#### Rahim Yar Khan Office

Plot # 12, Basement of Khalid Market, Model Town, Town Hall Road, Rahim Yar Khan Tel: (+92-68) 5871653-6, 5871652

Fax: (+92-68) 5871651



www.jamapunji.pk