# **Day Break**

Wednesday, 17 May 2017

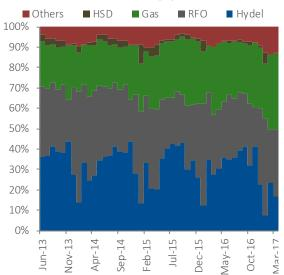
# BRP - 009

# Sector Update

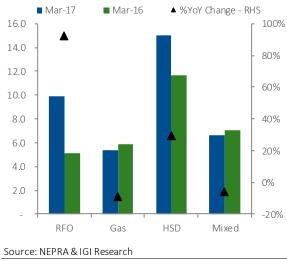
## Monthly Power Generation Mix (Mar-17) - Gwh

Source	Mar-17	Mar-16	YoY	Feb-17	МоМ
Hydel	1,284	1,855	-31%	1,493	-14%
RFO	2,496	1,992	25%	1,678	49%
Gas	2,830	2,231	27%	2,334	21%
HSD	38	12	221%	6	541%
Others	972	645	51%	871	12%
Total	7,620	6,735	13%	6,383	19%

## Fuel Wise Generation Mix (%)



# Fuel Wise Cost of Generation - Mar-17 (PKR/Kwh)



Analyst

Abdullah Farhan

abdullah.farhan@igi.com.pk Tel: (+92-21) 111-234-234 Ext.: 912

Part of IGI Financial Services



# Power Generation & Distribution Generation up by +13%YoY in Mar-17

- As per latest data available on NEPRA's website, overall power generation during the month of Mar-17 surged by +2%YoY to 7,620Gwh.
- Power generation through RFO in Mar-17 augmented by +25%YoY (+504Gwh) to 2,496Gwh owing to higher generation overall from Narowal, Kapco Block-1 AES Lalpir, Saba power, Liberty, Nishat Chunian and Nishat Power with a cumulative production increase of +336Gwh, Gas based power generation augmented by +27%YoY (+599Gwh) to 2,830Gwh in Mar-17 on the back of +4.2xYoY (375Gwh) increased production from Kapco Block-2 & Block-3 during Mar-17.
- We expect generation on gas to increase due to higher LNG import going forward. RFO based generation is expected to slowdown from May-17 onwards as Hydel based generation picks up. However, we believe growth in RFO based generation to remain muted on the back of availability of LNG at cheaper cost than RFO and rebound in FO prices.

## Power production depicts +13%YoY growth in Mar-17

As per latest data available on NEPRA's website, overall power generation during the month of Mar-17 surged by +2%YoY to 7,620Gwh. Power production through RFO/Gas clocked in at 2,496/2,830Gwh up by +25%/+27%YoY, while generation through Hydel decreased by 31%YoY to 1,284Gwh during Mar-17. For FY17TD, generation is up by +4%YoY to 75,735Gwh primarily led by +5%/+6%%YoY rise in production through RFO/Gas contributing 59% of the total power generation while contribution from Hydel based power generation is down to 30% as compared to 32% in FY16TD.

## Exhibit:

# Power Generation Mix (Mar-17)

GWH	Mar-17	Mar-16	YoY	Feb-17	MoM	FY17TD	FY16TD	YoY
Hydel	1,284	1,855	-31%	1,493	-14%	22,944	24,562	-7%
RFO	2,496	1,992	25%	1,678	49%	23,011	21,881	5%
Gas	2,830	2,231	27%	2,334	21%	22,087	20,759	6%
HSD	38	12	221%	6	541%	949	1,194	-21%
Others	972	645	51%	871	12%	6,743	4,170	62%
Total	7,620	6,735	13%	6,383	19%	75,735	72,568	4%

Source: IGI Research, NEPRA

# FO: Generation up by +25%YoY in Mar-17

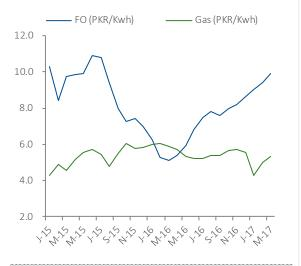
Power generation through RFO in Mar-17 augmented by +25%YoY (+504Gwh) to 2,496Gwh, owing to higher generation overall from Narowal, Kapco Block-1 AES Lalpir, Saba power, Liberty, Nishat Chunian and Nishat Power with a cumulative production increase of +336Gwh. However, generation from Hub plant dropped by 9%YoY in Mar-17 owing to maintenance work.



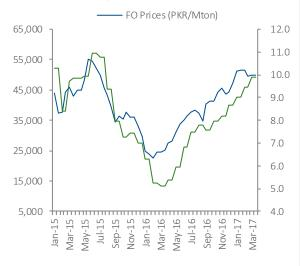
#### Wednesday, 17 May 2017



**Exhibit:** Cost of generation on FO and Gas (According to Data released by NEPRA)



**Exhibit:** FO Prices (PKR/Mton) and Fuel Cost of FO-PKR/Kwh (According to Data released by NEPRA)



# Gas: Higher generation by Kapco Block-1 and Block-2 lifts generation up by +27%YoY

Gas based power generation augmented by +27%YoY (+599Gwh) to 2,830Gwh in Mar-17 on the back of +4.2xYoY (375Gwh) increased production from Kapco Block-2 & Block-3 during Mar-17. Further growth in gas based power production emanated from increased production of 9%YoY (+33Gwh) from Uch Plant and +3.9xYoY (+56Gwh) from Habibullah Plant.

## Generation cost on RFO further mounts to PKR 9.88/Kwh during Mar-17

As per NEPRA, power cost on RFO is up by +5%MoM to PKR 9.88/Kwh as compared to PKR 5.0/Kwh for gas, as international FO prices have been on the rising trajectory since Feb-16, while gas prices are range bound between PKR 5-6/Kwh since Feb-16 owing to lower price of LNG. For the month of Apr-17, international RFO (180cst bunker fuel) prices have averaged out at USD 309/MTon as compared to USD 300/MTon in the preceding month.

## Outlook

We expect generation on gas to increase due to higher LNG import going forward. RFO based generation is expected to slowdown from May-17 onwards as Hydel based generation picks up. However, we believe growth in RFO based generation to remain muted on the back of availability of LNG at cheaper cost than RFO and rebound in FO prices. Hydel based power generation is anticipated to rise from May-17 as monsoon season approaches.

#### Recommendation

We maintain **"HOLD"** call on HUBC and KAPCO with our Dec-17 Target Price of PKR 137/share and PKR 77/share, respectively. HUBC and KAPCO are currently trading at forward FY18F P/E of 12.2x and 6.6x and while offering healthy dividend yield of 7.5% and 13%, respectively.





# **Important Disclaimer and Disclosures**

**Research Analyst(s) Certification:** The Research Analyst(s) hereby certify that the views about the company/companies and the security/securities discussed in this report accurately reflect his or her or their personal views and that he/she has not received and will not receive direct or indirect compensation in exchange for expressing specific recommendations or views in this report. The analyst(s) is principally responsible for the preparation of this research report and that he/she or his/her close family/relative does not own 1% or more of a class of common equity securities of the following company/companies covered in this report.

**Disclaimer:** The information and opinions contained herein are prepared by IGI Finex Securities Limited and is for information purposes only. Whilst every effort has been made to ensure that all the information (including any recommendations or opinions expressed) contained in this document (the information) is not misleading or unreliable, IGI Finex Securities Limited makes no representation as to the accuracy or completeness of the information. Neither, IGI Finex Securities Limited nor any director, officer or employee of IGI Finex Securities Limited shall in any manner be liable or responsible for any loss that may be occasioned as consequence of a party relying on the information. This document takes no account of the investment objectives, financial situation and particular needs of investors, who shall seek further professional advice before making any investment decision. This document and the information may not be reproduced, distributed or published by any recipient for any purpose. This report is not directed or intended for distribution to, or use by any person or entity not a client of IGI Finex Securities Limited, else directed for distribution.

**Rating system:** IGI Finex Securities employs three tier ratings system, depending upon expected total return (return is defined as capital gain exclusive of tax) of the security in stated time period, as follows:

Recommendation	Rating System
Buy	If target price on aforementioned security(ies) is more than 10%, from its last closing price(s)
Hold	If target price on aforementioned security(ies) is in between -10% and 10%, from its last closing price(s)
Sell	If target price on aforementioned security(ies) is less than -10%, from its last closing price(s)

#### Time Horizon: Dec - 2017

Valuation Methodology: The analyst(s) has used following valuation methodology to arrive at the target price of the said security (ies):

DDM (Dividend Discount Model)

**Risk:** Investment in securities are subject to economic risk, market risk, interest rate risks, currency risks, credit risks, political and geopolitical risks. The performance of company(ies) covered herein might unfavorably be affected by multiple factors including, business, economic, and political conditions. Hence, there is no assurance or guarantee that estimates, recommendation, opinion, etc. given about the security(ies)/company(ies) in the report will be achieved.

**Basic Definitions and Terminologies used: Target Price**: A price target is the projected price level of a financial security stated by an investment analyst or advisor. It represents a security's price that, if achieved, results in a trader recognizing the best possible outcome for his investment. **Market Cap::** Market capitalization is calculated by multiplying a company's shares outstanding by current trading price. **ROE:** Return on equity is the amount of net income returned as a percentage of shareholders' equity. **P/E:** Price to Earnings ratio of a company's share price to its per-share earnings. **P/B**: Price to Book ratio used to compare a stock's market value to its book value. **DY**: The dividend yield is dividend per share, divided by the price per share.

IGI Finex Securities Limited **Research Analyst(s)** Research Identity Number: BRP009 © Copyright 2016 IGI Finex Securities Limited







# **Contact Details**

#### **Research Team**

Saad Khan Abdullah Farhan Jawad Ameer Ali Anjali Kukreja Umesh Solanki Deputy Head of Research Research Analyst Research Analyst Research Analyst Database Manager Tel: (+92-21) 111-234-234 Ext: 810 Tel: (+92-21) 111-234-234 Ext: 912 Tel: (+92-21) 111-234-234 Ext: 816 Tel: (+92-21) 111-234-234 Ext: 957 Tel: (+92-21) 111-234-234 Ext: 974 saad.khan@igi.com.pk abdullah.farhan@igi.com.pk jawad.ameer@igi.com.pk anjali.kukreja@igi.com.pk umesh.solanki@igi.com.pk

#### **Equity Sales**

Faisal Jawed Khan Zaeem Haider Khan Muhammad Naveed Gul Hussain Asif Saleem Mehtab Ali Zeeshan Kayani Head of Equities Regional Head (North) Branch Manager (Islamabad) Branch Manager (Faisalabad) Branch Manager (RY Khan) Branch Manager (Multan) Branch Manager (Abbottabad)

Tel: (+92-21) 35301779
Tel: (+92-42) 35777863-70
Tel: (+92-51) 2604861-62
Tel: (+92-41) 2540843-45
Tel: (+92-68) 5871652-56
Tel: (+92-61) 4512003
Tel: (+92-992) 408243-44

faisal.jawed@igi.com.pk zaeem.haider@igi.com.pk muhammad.naveed@igi.com.pk gul.hussain@igi.com.pk asif.saleem@igi.com.pk mahtab.ali@igi.com.pk zeeshan.kayani@igi.com.pk

#### **IGI Finex Securities Limited**

Trading Rights Entitlement Certificate (TREC) Holder of Pakistan Stock Exchange Limited | Corporate member of Pakistan Mercantile Exchange Limited

#### **Head Office**

Suite No 701-713, 7th Floor, The Forum, G-20, Khayaban-e-Jami Block-09, Clifton, Karachi-75600 UAN: (+92-21) 111-444-001 | (+92-21) 111-234-234 Fax: (+92-21) 35309169, 35301780 Website: w w w .igisecurities.com.pk

#### Stock Exchange Office

Room # 719, 7th Floor, KSE Building, Stock Exchange Road, Karachi. Tel: (+92-21) 32429613-4, 32462651-2 , Fax: (+92-21) 32429607

#### Lahore Office

5-F.C.C. Ground Floor, Syed Maratib Ali Road, Gulberg II, Lahore Tel: (+92-42) 35777863-70, 35876075-76 Fax: (+92-42) 35763542 **Faisalabad Office** Room #: 515-516, 5th Floor, State Life Building, 2- Liaqat Road, Faisalabad Tel: (+92-41) 2540843-45 Fax: (+92-41) 2540815 **Multan Office** 

Mezzanine Floor, Abdali Tower, Abdali Road, Multan Phone: (92-992) 408243 - 44

#### Islamabad Office

Mezzanine Floor, Office 5, 6 & 7, Kashmir Plaza, Block- B, Jinnah Avenue, Blue Area, Islamabad Tel: (+92-51) 2604861-2, 2604864, 2273439 Fax: (+92-51) 2273861 **Rahim Yar Khan Office** Plot # 12, Basement of Khalid Market, Model Town, Town Hall Road, Rahim Yar Khan Tel: (+92-68) 5871653-6, 5871652 Fax: (+92-68) 5871651

Abbottabad Office

Ground Floor, Al Fatah ShoppinigCenter , Opp. Radio Station, MansehraRoad, Abbottabad Phone: (+92-99) 2408243 - 44

Part of IGI Financial Services





A Packages Group Company