Day Break

Friday, 11 August 2017



COMPANY UPDATE

HARID DANK HAAITED

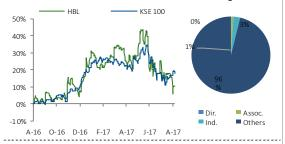
HARIR BANK LIMITED	
COMMERCIAL BANKS	
Recommendation	
Target Price:	304.7
Last Closing: 10-Aug-1	7 229.8
Upside:	32.6
Valuation Methodology:	Asset based Valuation /
	Dividend Discount Model (DDM)

Time Horizon:		Dec-17
Market Data		
Bloomberg Tkr.		HBL PA
Shares (mn)		1,466.9
Free Float Shares (mn)		660.1
Free Float Shares (%)		45.0%
Market Cap (PKRbn USDmn)	337.1	3,199.3
Exchange		KSE 100

Price Info.	90D	180D	365D
Abs. Return	(21.6)	(11.2)	10.3
Lo	227.5	227.5	214.9
Hi	308.6	308.6	308.6
Key Company Financials			

Key Company Period End: Dec	Financials			
PKRbn	CY16A	CY17E	CY18F	CY19F
Total Revenue	113.0	111.7	118.1	132.5
Net Income	34.21	35.1	36.6	41.6
EPS (PKR)	23.3	23.9	24.9	28.4
DPS (PKR)	14.0	14.0	15.0	17.0
Total Assets	2,507.2	2,779.4	3,127.8	3,505.0
Total Equity	196.3	210.8	225.3	242.0
Key Financial F	Ratios			
ROE (%)	17.4	16.6	16.2	17.2
P/E (x)	9.9	9.6	9.2	8.1
P/B (x)	1.7	1.6	1.5	1.4
DY (%)	6.1	6.1	6.5	7.4

Relative Price Performance & Shareholding



About the Company

The Bank is incorporated in Pakistan and is engaged in commercial banking and asset management services in Pakistan and overseas. The Bank operates 1596 branches domestically, 43 Islamic banking branches and 48 branches outside the Country.

Source: Bloomberg, KSE 100 & IGI Research

Saad Khan/Syed Daniyal Adil

Deputy Head of Research/Research Analyst saad.khan@igi.com.pk/daniyal.adil@igi.com.pk
Tel: (+92-21) 111-234-234 Ext.: 810

Commercial Banks

HBL: Despite receding spreads, pretax profits to edge up by 1%QoQ

- On a consolidated basis, we expect bank to post earnings of PKR 7.0bn or (EPS: PKR 4.78) down by 22%QoQ.
- For HBL, we estimate interest income to rise by +4%QoQ to PKR 20.2bn, with annualized NIMs declining by ~4bps on quarterly basis.
- Despite an +8%QoQ growth in fee income and steady capital gains expected, we estimate non-interest income to show negligible growth.
- The major cut in profitability is expected to be a result of super-tax provision wherein, effective tax rate will be up to 51% as compared to 35% in 1QCY17 and profit after tax will fall by 22%QoQ as compared to pretax profit that is expected to rise by 1%QoQ.
- We recommend "BUY" call with our Dec-17 target price of PKR 305/share, offering +33% upside from its last closing.

HBL to post PKR 4.78/share with steady YoY performance

We preview Habib Bank Limited (HBL) financial result for 2QCY17, scheduled to be announced on 11th Aug-17. On a consolidated basis, we expect bank to post earnings of PKR 7.0bn or (EPS: PKR 4.78) down by 22%QoQ. However, despite lower earnings, we expect bank to maintain its payout of PKR 3.5/share cash dividend. This brings 1HCY17 cumulative earnings to PKR 16.0bn (PKR 10.94/share) depicting flattish growth of 1%YoY. For the quarter, decline in earnings is primarily attributed to the one-time provision of super-tax. Disregarding super –tax, bank's pre-tax income is estimated to show a meagre +1%QoQ growth to PKR 14.1bn, led by +3%QoQ growth in total revenue and negated by higher NPL provisioning expected during the quarter. Nevertheless, on a yearly basis bank's net income is estimated to increase by +1%YoY, driven by robust fee income growth and lower NPL provision charge.

NIMs to remain under pressure due to falling banking spreads

For the quarter, despite fall in WALR (Average WALR: 7.42% in 2QCY17 compared to 7.49% in 1QCY17), higher growth witnessed in sector advances (up by +6.9%QoQ, HBL share in 1QCY17 13.4%) will help lift interest earning income assuming no major change in bank's investment profile. However, growth expected in interest earning assets will be achieved at the behest of robust deposit growth (Deposit growth of 6.8% in 2QCY17 compared to 4.4% in 1QCY17), with a slightly higher WADR witnessed during the quarter. Although higher WADR and lower WALR will suppress NIMs, yet, increasing quantum will lead to growth in net interest income overall. For HBL, we estimate interest income to rise by +4%QoQ to PKR 20.2bn, with annualized NIMs declining by ~4bps on quarterly basis.

Fee income growth to counteract fall in income from joint ventures

On non-interest income, we expect relatively flattish growth on quarterly basis since we anticipate slowdown in income from associated companies and FX. To





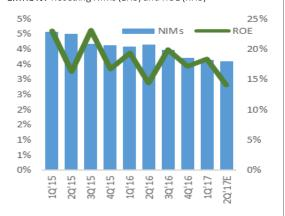
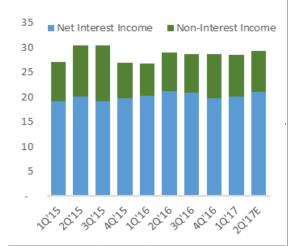
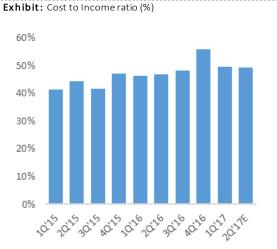


Exhibit: Non-Interest Income and Interest Income (PKR bn)





recall, bank income from associated companies increased substantially whereby bank registered average income of PKR ~1.2bn in the past 3 quarters. This was primarily led by robust performance from HBL AMC. Henceforth, despite an +8%QoQ growth in fee income and steady capital gains expected, we estimate non-interest income to show negligible growth.

Super –tax takes off major chunk from profitability

Major profitability drag during the quarter comes from higher operating expense, increase in provision charge and one-time provision of super-tax. We expect operating expenses to grow by 2%QoQ as expenses related to consolidation of First Microfinance bank tone down. We also foresee doubling of provisioning charge to dent total profitability. However, the major cut in profitability is expected to be a result of super-tax provision wherein, effective tax rate will be up to 51% (vs 52% in 2QCY16) as compared to 35% in 1QCY17 and profit after tax will fall by 22%QoQ as compared to pretax profit that is expected to rise by 1%QoQ.

Recommendation

HBL showed growth in yearly profitability despite the competitive environment in the banking space. Thus, based on sound fundamentals and attractive valuation, with a forward CY17/CY18 P/B of 1.7x/1.6x and dividend yield of 5.7%/6.1%, we recommend "BUY" call with our Dec-17 target price of PKR 305/share, offering +33% upside from its last closing.



Important Disclaimer and Disclosures

Research Analyst(s) Certification: The Research Analyst(s) hereby certify that the views about the company/companies and the security/securities discussed in this report accurately reflect his or her or their personal views and that he/she has not received and will not receive direct or indirect compensation in exchange for expressing specific recommendations or views in this report. The analyst(s) is principally responsible for the preparation of this research report and that he/she or his/her close family/relative does not own 1% or more of a class of common equity securities of the following company/companies covered in this report.

Disclaimer: The information and opinions contained herein are prepared by IGI Finex Securities Limited and is for information purposes only. Whilst every effort has been made to ensure that all the information (including any recommendations or opinions expressed) contained in this document (the information) is not misleading or unreliable, IGI Finex Securities Limited makes no representation as to the accuracy or completeness of the information. Neither, IGI Finex Securities Limited nor any director, officer or employee of IGI Finex Securities Limited shall in any manner be liable or responsible for any loss that may be occasioned as consequence of a party relying on the information. This document takes no account of the investment objectives, financial situation and particular needs of investors, who shall seek further professional advice before making any investment decision. This document and the information may not be reproduced, distributed or published by any recipient for any purpose. This report is not directed or intended for distribution to, or use by any person or entity not a client of IGI Finex Securities Limited, else directed for distribution.

Rating system: IGI Finex Securities employs three tier ratings system, depending upon expected total return (return is defined as capital gain exclusive of tax) of the security in stated time period, as follows:

Recommendation	Rating System
Buy	If target price on aforementioned security(ies) is more than 10%, from its last closing price(s)
Hold	If target priceon aforementioned security(ies) is in between -10% and 10%, from its last closing price(s)
Sell	If target price on aforementioned security(ies) is less than -10%, from its last closing price(s)

Risk: Investment in securities are subject to economic risk, market risk, interest rate risks, currency risks, credit risks, political and geopolitical risks. The performance of company(ies) covered herein mightunfavorably be affected by multiple factors including, business, economic, and political conditions. Hence, there is no assurance or guarantee that estimates, recommendation, opinion, etc. given about the security(ies)/company(ies) in the report will be achieved.

Basic Definitions and Terminologies used: Target Price: A price target is the projected price level of a financial security stated by an investment analyst or advisor. It represents a security's price that, if achieved, results in a trader recognizing the best possible outcome for his investment. Market Cap.: Market capitalization is calculated by multiplying a company's shares outstanding by current trading price. ROE: Return on equity is the amount of net income returned as a percentage of shareholders' equity. P/E: Price to Earnings ratio of a company's share price to its per-share earnings. P/B: Price to Book ratio used to compare a stock's market value to its book value. DY: The dividend yield is dividend per share, divided by the price per share.

IGI Finex Securities Limited Research Analyst(s)

Research Identity Number: BRP009 © Copyright 2016 IGI Finex Securities Limited





Contact Details

Research Team

Head of Research saad.khan@igi.com.pk Saad Khan Tel: (+92-21) 111-234-234 Ext: 810 Abdullah Farhan Senior Analyst Tel: (+92-21) 111-234-234 Ext: 912 abdullah.farhan@igi.com.pk Tel: (+92-21) 111-234-234 Ext: 973 daniyal.adil@igi.com.pk Syed Daniyal Adil Research Analyst Tanweer Kabeer Research/Fund Select Tel: (+92-21) 111-234-234 Ext: 966 tanweer.kabeer@igi.com.pk Umesh Solanki Database Manager Tel: (+92-21) 111-234-234 Ext: 974 umesh.solanki@igi.com.pk

Equity Sales

Faisal Jawed Khan Head of Equities Tel: (+92-21) 35301779 faisal.jawed@igi.com.pk Zaeem Haider Khan Regional Head (North) Tel: (+92-42) 35777863-70 zaeem.haider@igi.com.pk Muhammad Naveed Regional Manager (Islamabad & Upper North) Tel: (+92-51) 2604861-62 muhammad.naveed@igi.com.pk Ejaz Rana Regional Manager (Faisalabad) Tel: (+92-41) 2540843-45 ejaz.rana@igi.com.pk Branch Manager (Faisalabad) Gul Hussain Tel: (+92-41) 2540843-45 gul.hussain@igi.com.pk Asif Saleem Branch Manager (RY Khan) Tel: (+92-68) 5871652-56 asif.saleem@igi.com.pk Mehtab Ali Branch Manager (Multan) Tel: (+92-61) 4512003 mahtab.ali@igi.com.pk Tel: (+92-992) 408243-44 Zeeshan Kayani Branch Manager (Abbottabad) zeeshan.kayani@igi.com.pk Ihsan Mohammad Branch Manager (Peshawar) Tel: (92-91) 5253035 ihsan.mohammad@igi.com.pk

IGI Finex Securities Limited

Trading Rights Entitlement Certificate (TREC) Holder of Pakistan Stock Exchange Limited |
Corporate member of Pakistan Mercantile Exchange Limited

Head Office

Suite No 701-713, 7th Floor, The Forum, G-20, Khayaban-e-Jami Block-09, Clifton, Karachi-75600 UAN: (+92-21) 111-444-001 | (+92-21) 111-234-234 Fax: (+92-21) 35309169, 35301780

Website: www.igisecurities.com.pk

Stock Exchange Office

Room # 719, 7th Floor, PSX Building, Stock Exchange Road, Karachi. Tel: (+92-21) 32429613-4, 32462651-2 , Fax: (+92-21) 32429607

Lahore Office	Islamabad Office
5-F.C.C. Ground Floor, Syed Maratib Ali Road,	Mezzanine Floor, Office 5, 6 & 7, Kashmir Plaza,
Gulberg II, Lahore	Block- B, Jinnah Avenue, Blue Area, Islamabad
Tel: (+92-42) 35777863-70, 35876075-76	Tel: (+92-51) 2604861-2, 2604864, 2273439
Fax: (+92-42) 35763542	Fax: (+92-51) 2273861
Faisalabad Office	Rahim Yar Khan Office
Room #: 515-516, 5th Floor, State Life	Plot # 12, Basement of Khalid Market,
Building, 2- Liaqat Road, Faisalabad	Model Town, Town Hall Road, Rahim Yar Khan
Tel: (+92-41) 2540843-45	Tel: (+92-68) 5871653-6, 5871652
Fax: (+92-41) 2540815	Fax: (+92-68) 5871651
Multan Office	Abbottabad Office
Mezzanine Floor, Abdali Tower,	Ground Floor, Al Fatah Shoppinig Center , Opp. Rad
Abdali Road, Multan	Station, Mansehra Road, Abbottabad
Phone: (92-992) 408243 - 44	Phone: (+92-99) 2408243 - 44
Peshawar Office	
2nd Floor, The Mall Tower,	
35 The Mall Peshawar Cantt.	
Phone: (92-91) 5253035, 5278448	

