# **Day Break**

Monday, 24 February 2020



## COMPANY UPDATE

Oil & Gas Exploration Companies

•		•
Recommendat	ion	BUY
Target Price: D	ec/20	197.0
Last Closing: 2	1-Feb-20	128.5
Upside:		53.4
Valuation Method	dology:	Reserve based - Discounted
		Cash Flow (DCF)
Time Horizon:		10M

Mar	ket	Data

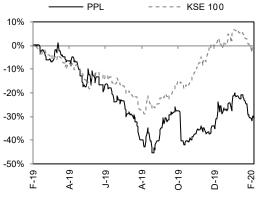
wai ket Data					
Bloomberg Tkr.			PPL PA		
Shares (mn)			2,721.0		
Free Float Shares (mn)			666.1		
Free Float Shares (%)		24.5%			
Market Cap (PKRbn   USDmn)		349.5	2,264.7		
Exchange		•	KSE 100		
Price Info.	90D	06M	12M		
Abs. Return	7.2	15.4	(30.9)		
Lo	118.4	103.4	103.4		
Hi	151.8	151.8	191.5		
Voy Company Financials					

### **Key Company Financials**

Period End: Jun

Perioa Eria. Juri					
PKRbn	2019e	2020f	2021f	2022f	
Total Revenue	163.9	176.2	177.8	191.5	
Net Income	61.6	61.9	60.0	64.5	
EPS (PKR)	22.7	22.7	22.0	23.7	
DPS (PKR)	2.0	4.0	8.5	9.0	
Total Assets	458.3	478.3	520.0	558.6	
Total Equity	298.6	355.1	391.1	429.8	
Key Financial Ratios					
ROE(%)	20.4	22.9	18.9	16.1	
P/E (x)	5.7	5.7	5.8	5.4	
P/B (x)	1.5	1.2	1.0	0.9	
DY (%)	1.6	3.1	6.6	7.0	

#### Relative Price Performance



Source: Bloomberg, PSX & IGI Research

#### Abdullah Farhan

Analyst Abdullah.farhan@igi.com.pk Tel: (+92-21) 111-234-234 Ext.: 912

## Oil & Gas Exploration Companies

# PPL: EPS to drop to PKR 5.48 amid lower production and absence of exchange gains; nil cash payout

- Pakistan Petroleum Limited's (PPL) board meeting is scheduled on 25th Feb-20 to announce financial result for 2QFY20, where we expect the company to post earnings of PKR 14.92bn (EPS PKR 5.48), down by 11%YoY,
- We estimate decline in earnings on the back a) 78%YoY drop in other income in the absence of exchange gains of PKR 4.1bn recorded in same period last year, b) lower oil and gas production down by 4%/10%YoY and, c) higher effective tax rate,
- On a quarterly basis, earnings are expected to increase by 5%QoQ on the back of 46%QoQ drop in other charges in the absence of substantial exchange losses booked in preceding quarter to the tune of PKR 1.7bn and +2%QoQ rise in net revenues on account of +2%QoQ rise in oil prices and +6%QoQ increase in oil production,
- We recommend a 'BUY" stance on PPL with our Dec-20 target price of PKR 197.0/share offering 53% upside from last close. The company is currently trading at FY20 P/E of 5.7x.

## Earnings to clock in at PKR 5.48/share for 2QFY20, down by 11%YoY

Pakistan Petroleum Limited's (PPL) board meeting is scheduled on 25th Feb-20 to announce financial result for 2QFY20, where we expect the company to post earnings of PKR 14.92bn (EPS PKR 5.48), down by 11%YoY, compared to PKR 16.85bn (EPS PKR 6.19) in the same period last year. We estimate decline in earnings on the back a) 78% YoY drop in other income in the absence of exchange gains of PKR 4.1bn recorded in same period last year, b) lower oil and gas production down by 4%/10%YoY and, c) higher effective tax rate. However exploration cost is likely to remain high due to dry well cost incurred at Nooh well (Hab Block) whereas prospecting expense is likely to remain low amid negligible data acquisition. We do not expect any cash dividend payout for the 2QFY20 on account of cash constraints due to elevated receivables.

Exhibit: PPL Financial Highlights						
PKRmn	2QFY20E	2QFY19	YoY	1HFY20E	1HFY19	YoY
Net Sales	42,726	40,594	5%	84,485	78,810	7%
Operating Expense	10,324	10,369	0%	19,535	19,456	0%
Royalty & Other Levies	6,258	5,974	5%	12,398	11,611	7%
Gross Profit	26,143	24,251	8%	52,552	47,744	10%
Exploration Expense	3,344	4,811	-30%	6,208	7,998	-22%
Other Income	1,071	4,883	-78%	1,952	6,867	-72%
Other Expense	2,369	2,201	8%	6,725	4,301	56%
EBIT	20,719	21,573	-4%	40,177	41,233	-3%
Finance Cost	275	130	111%	546	264	107%
PBT	20,444	21,443	-5%	39,631	40,969	-3%
PAT	14,924	16,851	-11%	29,161	31,039	-6%
EPS (PKR)	5.48	6.19		10.72	11.41	
DPS (PKR)	-	-		-	-	
Source: IGI Research and Company Financials			No of S	Shares: 2,72	20.97mn	



#### Absence of exchange losses to boost earnings on sequential basis

On a quarterly basis, earnings are expected to increase by 5%QoQ on the back of 46%QoQ drop in other charges in the absence of substantial exchange losses booked in preceding quarter to the tune of PKR 1.7bn and +2%QoQ rise in net revenues on account of +2%QoQ rise in oil prices and +6%QoQ increase in oil production. However, higher tax rate, lower gas production due to lower flows from Kandhkot and 2%QoQ appreciation of PKR against USD is likely to keep earnings growth limited.

# Oil and Gas production down by 4%/10%YoY during 2QFY20

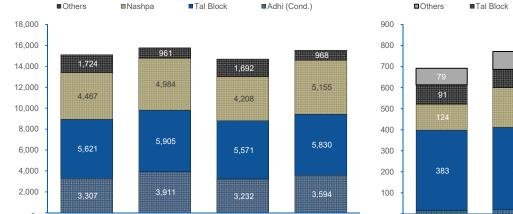
Total gas production for the Company fell down by 10%YoY on the back of nearly lower production from Kandhkot and Tal Block. This brings total gas production for 1HFY20 to 699mmcfd down by 10%YoY. Oil production also fell by 4%YoY on account of lower production from Nashpa, Adhi and Tal block however addition of Dhok Sultan in Nov-19 limited decline in oil production. This brings total oil production to 14,702bopd down by 5%YoY.

#### Exhibit: PPL oil production (bopd)

2QFY20

2QFY19

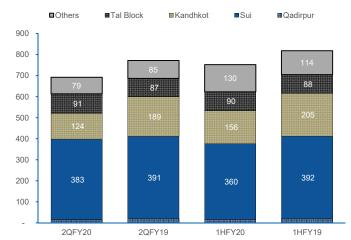
Oil production remained low due to lower production from Nashpa and Adhi



1HFY20

#### Exhibit: PPL gas production (mmcfd)

Gas production remained low due to lower production from Kandhkot and Tal Block



#### Recommendation

1HFY19

We recommend a 'BUY" stance on PPL with our Dec-20 target price of PKR 197.0/share offering 53% upside from last close. The company is currently trading at FY20 P/E of 5.7x.



# **Important Disclaimer and Disclosures**

Research Analyst(s) Certification: The Research Analyst(s) hereby certify that the views about the company/companies and the security/securities discussed in this report accurately reflect his or her or their personal views and that he/she has not received and will not receive direct or indirect compensation in exchange for expressing specific recommendations or views in this report. The analyst(s) is principally responsible for the preparation of this research report and that he/she or his/her close family/relative does not own 1% or more of a class of common equity securities of the following company/companies covered in this report.

Disclaimer: The information and opinions contained herein are prepared by IGI Finex Securities Limited and is for information purposes only. Whilst every effort has been made to ensure that all the information (including any recommendations or opinions expressed) contained in this document (the information) is not misleading or unreliable, IGI Finex Securities Limited makes no representation as to the accuracy or completeness of the information. Neither, IGI Finex Securities Limited nor any director, officer or employee of IGI Finex Securities Limited shall in any manner be liable or responsible for any loss that may be occasioned as consequence of a party relying on the information. This document takes no account of the investment objectives, financial situation and particular needs of investors, who shall seek further professional advice before making any investment decision. The subject Company (ies) is a client of the IGI Finex Securities Limited and IGI Finex Securities offers brokerage services to subject company (ies) on a regular basis, in line with industry practice. This document and the information may not be reproduced, distributed or published by any recipient for any purpose. This report is not directed or intended for distribution to, or use by any person or entity not a client of IGI Finex Securities Limited, else directed for distribution.

Rating system: IGI Finex Securities employs three tier ratings system, depending upon expected total return (return is defined as capital gain exclusive of tax) of the security in stated time period, as follows:

Recommendation	Rating System
Buy	If target price on aforementioned security(ies) is more than 10%, from its last closing price(s)
Hold	If target price on aforementioned security(ies) is in between -10% and 10%, from its last closing price(s)
Sell	If target price on aforementioned security(ies) is less than -10%, from its last closing price(s)

**Time Horizon:** Dec – 2020

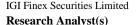
Valuation Methodology: The analyst(s) has used following valuation methodology to arrive at the target price of the said

security (ies):

(Discounted Cash Flow)

**Risk:** Investment in securities are subject to economic risk, market risk, interest rate risks, currency risks, and credit risks, political and geopolitical risks. The performance of company (ies) covered herein might unfavorably be affected by multiple factors including, business, economic, and political conditions. Hence, there is no assurance or guarantee that estimates, recommendation, opinion, etc. given about the security (ies)/company (ies) in the report will be achieved.

Basic Definitions and Terminologies used: Target Price: A price target is the projected price level of a financial security stated by an investment analyst or advisor. It represents a security's price that, if achieved, results in a trader recognizing the best possible outcome for his investment, Last Closing: Latest closing price, Market Cap.: Market capitalization is calculated by multiplying a company's shares outstanding by current trading price. EPS: Earnings per Share. DPS: Dividend per Share. ROE: Return on equity is the amount of net income returned as a percentage of shareholders' equity. P/E: Price to Earnings ratio of a company's share price to its per-share earnings. P/B: Price to Book ratio used to compare a stock's market value to its book value. DY: The dividend yield is dividend per share, divided by the price per share.



Research Identity Number: BRP009 © Copyright 2018 IGI Finex Securities Limited







# **Contact Details**

#### Research Team

Saad Khan Head of Research Tel: (+92-21) 111-234-234 Ext: 810 saad.khan@igi.com.pk Abdullah Farhan Senior Analyst Tel: (+92-21) 111-234-234 Ext: 912 abdullah.farhan@igi.com.pk Suleman Ashraf Research Analyst Tel: (+92-21) 111-234-234 Ext: 957 suleman.ashraf@igi.com.pk Muhammad Saad Research Analyst Tel: (+92-21) 111-234-234 Ext: 816 muhammad.saad@igi.com.pk Bharat Kishore Database Officer Tel: (+92-21) 111-234-234 Ext: 974 bharat.kishore@igi.com.pk

#### **Equity Sales**

Head of Equities	Tel: (+92-21) 35301779	faisal.jawed@igi.com.pk
Regional Head (North)	Tel: (+92-42) 38303559-68	zaeem.haider@igi.com.pk
Regional Manager (Islamabad & Upper North)	Tel: (+92-51) 2604861-62	muhammad.naveed@igi.com.pk
Branch Manager - Karachi, PSX	Tel: (+92 21) 32462651-52	zaid.farook@igi.com.pk
Regional Manager (Faisalabad)	Tel: (+92-41) 2540843-45	irfan.ali@igi.com.pk
Branch Manager (RY Khan)	Tel: (+92-68) 5871652-56	asif.saleem@igi.com.pk
Branch Manager (Multan)	Tel: (+92-61) 4512003	mahtab.ali@igi.com.pk
	Regional Head (North) Regional Manager (Islamabad & Upper North) Branch Manager – Karachi, PSX Regional Manager (Faisalabad) Branch Manager (RY Khan)	Regional Head (North)       Tel: (+92-42) 38303559-68         Regional Manager (Islamabad & Upper North)       Tel: (+92-51) 2604861-62         Branch Manager – Karachi, PSX       Tel: (+92 21) 32462651-52         Regional Manager (Faisalabad)       Tel: (+92-41) 2540843-45         Branch Manager (RY Khan)       Tel: (+92-68) 5871652-56

### **IGI Finex Securities Limited**

Trading Rights Entitlement Certificate (TREC) Holder of Pakistan Stock Exchange Limited |
Corporate member of Pakistan Mercantile Exchange Limited

#### **Head Office**

Suite No 701-713, 7th Floor, The Forum, G-20, Khayaban-e-Jami Block-09, Clifton, Karachi-75600 UAN: (+92-21) 111-444-001 | (+92-21) 111-234-234

Fax: (+92-21) 35309169, 35301780 Website: www.igisecurities.com.pk

#### **Stock Exchange Office**

Room # 134, 3rd Floor, Stock Exchange Building, Stock Exchange Road, Karachi.

Tel: (+92-21) 32429613-4, 32462651-2

Fax: (+92-21) 32429607

# Lahore OfficeIslamabad OfficeShop # G-009, Ground Floor,Mezzanine Floor, Office 5, 6 & 7,

Mezzanine Floor, Office 5, 6 & 7, Kashmir Plaza, Block- B, Jinnah Avenue, Blue Area Tel: (+92-51) 2604861-2, 2604864, 2273439 Fax: (+92-51) 2273861

# Faisalabad Office Rahim Yar Khan Office

Room #: 515-516, 5th Floor, State Life
Building, 2- Liaqat Road
Tel: (+92-41) 2540843-45
Fax: (+92-41) 2540815

Plot # 12, Basement of Khalid Market,
Model Town, Town Hall Road
Tel: (+92-68) 5871652-3
Fax: (+92-68) 5871651

#### **Multan Office**

Packages Mall

Tel: (+92-42) 38303560-69

Fax: (+92-42) 38303559

Mezzanine Floor, Abdali Tower, Abdali Road Tel: (92-61) 4512003, 4571183

IGI Finex Securities Limited

Research Analyst(s)

Research Identity Number: BRP009 © Copyright 2019 IGI Finex Securities Limited



