Day Break

Friday, 19 October 2018



COMPANY UPDATE

Pow er Generation & Distribution	
Recommendation	BU

Recommendation	n	BUY
Target Price:		130.9
Last Closing: 18	-Oct-18	83.5
Upside:		56.7
Valuation Methodol	ogy:	Dividend Discount Model
		(DDM)

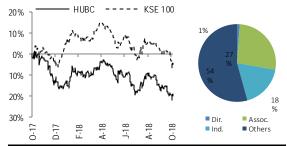
Time Horizon:			Jun-19
Market Data			
Bloomberg Tkr.		Н	UBC PA
Shares (mn)			1,157.2
Free Float Shares (mn)			694.3
Free Float Shares (%)			60.0%
Market Cap (PKRbn USDmn)		96.7	737.3
Exchange		K	SEALL
Price Info.	90D	06M	12M
Abs. Return	(1.7)	(16.9)	(19.9)
Lo	84.4	84.4	84.4
Hi	98.1	104.9	109.0

Key Company Financials

Period	End:	Jun
--------	------	-----

Period End: Jun					
PKRbn	FY18A	FY19E	FY20F	FY21F	
Total Revenue	100.0	85.3	80.4	84.3	
Net Income	11.1	12.9	19.4	19.9	
EPS (PKR)	9.6	11.2	16.7	17.2	
DPS (PKR)	7.4	8.0	12.0	14.0	
Total Assets	159.6	186.0	158.3	127.8	
Total Equity	35.4	36.4	37.2	38.0	
Key Financial R	Key Financial Ratios				
ROE(%)	31.2	35.5	52.1	52.3	
P/E (x)	8.7	7.5	5.0	4.9	
P/B (x)	1.4	2.7	2.7	2.6	
DY (%)	8.9	9.6	14.4	16.8	

Relative Price Performance



About the Company

The Company was incorporated in Pakistan on August 01, 1991 as a public limited company. Its GDR are listed on the Luxembourg Stock Exchange. The principal activities of the Company are to develop, own, operate and maintain power stations.

Source: Bloomberg, PSX & IGI Research

Abdullah Farhan

Senior Research Analyst

Tel: (+92-21) 111-234-234 Ext.: 912 Abdullah.farhan@igi.com.pk

Power Generation & Distribution

HUBC: Estimates trimmed as reliance on ST borrowings rises, maintain Buy

- The Hub Power Company Limited's (HUBC) reported 4QFY18 consolidated earnings of PKR 2.78bn (EPS PKR 2.41) down 11%YoY, resultantly taking FY18 PAT to PKR 11.06bn (EPS PKR 9.56), up +3%YoY. FY18 DPS came in at PKR 7.40/share.
- We have marginally trimmed our EPS estimates for HUBC by 1% on average due to greater reliance on ST borrowings and higher long term borrowings for investments in growth project CPHGC. In other developments, HUBC has announced intention to commence due diligence of ThalNova Power Thar Private Limited, to acquire ~37% equity stake in the business.
- We take this opportunity to roll over our Target Price to FY19, while revising upward our Risk-free rate to 9.0% (from 8.5% previously). This is owing to 275bps CY18TD rise in interest rates. Our new June' 19 TP for HUBC is PKR130.9/share (down by 6%). HUBC has dropped 8% from its CYTD high which implies a "BUY" stance on the name. HUBC offers upside of +56.7% and trades at an FY19E D/Y of 9.6%.

Flat earnings in FY18 at PKR 9.56/share, DPS clocks in at PKR 7.4

The Hub Power Company Limited's (HUBC) reported 4QFY18 consolidated earnings of PKR 2.78bn (EPS PKR 2.41) down 9%YoY, resultantly taking FY18 NPAT to PKR 11.06bn (EPS PKR 9.56), flattish growth of +3%YoY. Results were accompanied with final cash dividend of PKR 2.80/share, taking full-year payout to PKR 7.4/share (payout ratio: 77%). Strain on dividend payouts is evident, particularly as HUBC looks towards internal financing for equity stake in its associated undertakings (namely: CPHGCL).

We attribute decline in 4QFY18 earnings largely to 19%YoY rise in finance costs to PKR 1.19bn due to greater reliance on ST borrowings to fund working capital needs. This was in addition to lower dispatch (FY18: 49.5%, against 65% SPLY) at Hub plant on lower demand by WAPDA which was partially tempered by 64%/99% utilization at Narowal and Laraib respectively (FY17: 71%/98%). FY18 receivable position deteriorated further to PKR 82bn (Overdue: PKR 74bn compared to PKR 66bn in SPLY), levels last seen in FY12 (pre-PML-N) when circular debt ballooned to PKR 480bn.

Financial Highlights (Consolidated)

PKR mn	4QFY18	4QFY17	YoY	FY18	FY17	YoY
Turnover	26,213	27,049	-3%	99,999	101,188	-1%
Operating Costs	21,325	22,220	-4%	81,720	83,929	-3%
Gross Profit	4,889	4,829	1%	18,279	17,260	6%
General & Admin expenses	412	385	7%	1,525	1,365	12%
Financing Cost	1,185	998	19%	4,432	4,081	9%
PBT	3,246	3,407	-5%	12,150	11,708	4%
PAT	3,022	3,284	-8%	11,665	11,348	3%
PAT - Attributable to HUBC	2,779	3,061	-9%	11,057	10,689	3%
EPS (PKR)	2.41	2.64		9.56	9.24	
DPS (PKR)	2.80	2.50		7.40	7.50	

Source: Company Financials & IGI Research

No of Shares: 1,157.15 mn





Exhibit: Ti	me line o	f Proiects
-------------	-----------	------------

Project	Financial close	Commerical Operation
CPHGC	Jun-17	Aug-19
TEL	Sep-18	Dec-20
SECMC	Apr-16	Jun-19

Exhibit: Segment-wi	se Profita	bility (PK	R/share)	
Segment	4QFY18	4QFY17	FY18	FY17
Hub Plant	1.46	1.84	6.48	7.39
Narowal Plant	0.74	0.70	2.47	1.86
Laraib	0.64	0.58	1.58	1.71
HPSL	0.04	0.02	0.36	0.10
Elimination/Unallocated	(0.48)	(0.50)	(1.34)	(1.82)
HUBC Earnings	2.40	2.64	9.56	9.24

Exhibit: Generation Plant-wise (Gwh)

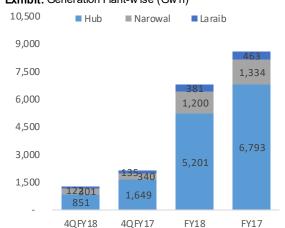
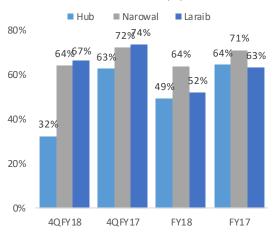


Exhibit: Load Factor - Plant-wise (%)



Reliance on debt financing spikes in FY18

HUBC witnessed a significant 19%YoY rise in finance costs to PKR 1.18bn during FY18. This was largely due to higher utilization of short term borrowings because of delay in payment from CPPA-G and higher long term borrowings for investments in growth project CPHGC (via HPHL), TEL and SECMC. With no meaningful resolution of circular debt in sight, we expect cashflows to remain constrained in the medium-term, with reliance on ST borrowings to remain elevated.

Demand from WAPDA continues to decline for Hub Base and Narowal plants

With gradual phase-out of RFO based energy, we expect HUBC's base plant and Narowal plant's contribution to the national grid to inevitably decline. HUBC's plant utilization have dropped from. 65% in FY17 to as low as 49.5% in FY18. This was particularly affected by COD of two new hydel power plants -Neelum Jhelum Hydro Power Project: 969MW and Tarbela Extension 4: 1,410MW. Although this is also partially due to shut down of RFO based plants in Nov'17 in order to contain oil imports. HUBC's utilization levels dropped to 27% during this period (2QFY18). We expect demand from WAPDA to remain sporadic depending on availability of cheaper alternatives going forward.

Macro-economic adjustments have little bearing on IPPs, Risk Free Rate revised upwards

Amid dollar denominated returns, IPP's tend to ride out any bouts of swift currency devaluations. The PKR has depreciated 27% Dec'17-to-date which has resulted in ROE expansion for all IPPs. The central bank has raised interest rates 275bps CY18TD to 8.5%. We have therefore adjusted our Policy Rate to 8.50% and Risk-free rate to 9.0% from 8.0% previously.

Outlook

Concerns on dividend payout for RFO based IPPs should continue in the medium term, in our view. HUBC's payout ratio has dropped from 98% over the last 10 years to 77% in FY18 and we expect this to contract further in FY19f (72%). The inflection point is expected to appear as CPHGC achieves COD which should unburden HUBC's internal cashflows, currently being utilized for equity financing of the same. At current price of PKR 83/share we see limited downside risk in HUBC. Primarily we say this due to attractive dividend yield in offing in year 2020. For year 2018, current yield stands at 9.6% which is roughly equal to 12M T-Bill at xx%. However, considering CPHGC commencing operation in 2020, we see dividends propping up to 12/share, which at current rate offers a healthy 14% DY. Given further monetary tightening on cards in 2020, we see 100-150bps rise in policy rate, this will jack up 12M T-bill in the region of 11-12%, compared to HUBC 14% dividend yield in 2020.

Recommendation

We have taken the opportunity to roll over our TP to Jun'19, however, adjustment in Risk Free Rate brings our new TP to PKR 130.9/share (down 6% from previous estimates). Despite near term headwinds, we maintain our "BUY" call on the company as the stock has corrected 8% from its CYTD high and offers +56.7% upside from its last closing. The company is currently trading at a FY19F P/E of 7.5x and offers a healthy dividend yield of 9.6%.

Source: Company Financials, IGI Research



Important Disclaimer and Disclosures

Research Analyst(s) Certification: The Research Analyst(s) hereby certify that the views about the company/companies and the security/securities discussed in this report accurately reflect his or her or their personal views and that he/she has not received and will not receive direct or indirect compensation in exchange for expressing specific recommendations or views in this report. The analyst(s) is principally responsible for the preparation of this research report and that he/she or his/her close family/relative does not own 1% or more of a class of common equity securities of the following company/companies covered in this report.

Disclaimer: The information and opinions contained herein are prepared by IGI Finex Securities Limited and is for information purposes only. Whilst every effort has been made to ensure that all the information (including any recommendations or opinions expressed) contained in this document (the information) is not misleading or unreliable, IGI Finex Securities Limited makes no representation as to the accuracy or completeness of the information. Neither, IGI Finex Securities Limited nor any director, officer or employee of IGI Finex Securities Limited shall in any manner be liable or responsible for any loss that may be occasioned as consequence of a party relying on the information. This document takes no account of the investment objectives, financial situation and particular needs of investors, who shall seek further professional advice before making any investment decision. This document and the information may not be reproduced, distributed or published by any recipient for any purpose. This report is not directed or intended for distribution to, or use by any person or entity not a client of IGI Finex Securities Limited, else directed for distribution.

Rating system: IGI Finex Securities employs three tier ratings system, depending upon expected total return (return is defined as capital gain exclusive of tax) of the security in stated time period, as follows:

Recommendation	Rating System
Buy	If target price on aforementioned security(ies) is more than 10%, from its last closing price(s)
Hold	If target price on aforementioned security(ies) is in between -10% and 10%, from its last closing price(s)
Sell	If target price on aforementioned security(ies) is less than -10%, from its last closing price(s)

Time Horizon: Jun - 2019

Valuation Methodology: The analyst(s) has used following valuation methodology to arrive at the target price of the said security (ies):

DDM (Dividend Discount Model)

Risk: Investment in securities are subject to economic risk, market risk, interest rate risks, currency risks, and credit risks, political and geopolitical risks. The performance of company (ies) covered herein might unfavorably be affected by multiple factors including, business, economic, and political conditions. Hence, there is no assurance or guarantee that estimates, recommendation, opinion, etc. given about the security (ies)/company (ies) in the report will be achieved.

Basic Definitions and Terminologies used: Target Price: A price target is the projected price level of a financial security stated by an investment analyst or advisor. It represents a security's price that, if achieved, results in a trader recognizing the best possible outcome for his investment, Last Closing: Latest closing price, Market Cap.: Market capitalization is calculated by multiplying a company's shares outstanding by current trading price. EPS: Earnings per Share. DPS: Dividend per Share. ROE: Return on equity is the amount of net income returned as a percentage of shareholders' equity. P/E: Price to Earnings ratio of a company's share price to its per-share earnings. P/B: Price to Book ratio used to compare a stock's market value to its book value. DY: The dividend yield is dividend per share, divided by the price per share. CY/FY: Calendar/Fiscal/Financial Year. YoY/ QoQ/ MoM: Year-on-Year, Quarter-on-Quarter, Month-on-Month. Th /Mn /Bn /Tn: Thousands/Million/Trillion.

IGI Finex Securities Limited

Research Analyst(s)

Research Identity Number: BRP009 © Copyright 2018 IGI Finex Securities Limited







Contact Details

Resea	rch	Taam	
resea	rcn	ream	

Saad Khan	Head of Research	Tel: (+92-21) 111-234-234 Ext: 810	saad.khan@igi.com.pk
Abdullah Farhan	Senior Analyst	Tel: (+92-21) 111-234-234 Ext: 912	abdullah.farhan@igi.com.pk
Suleman Ashraf	Research Analyst	Tel: (+92-21) 111-234-234 Ext: 957	suleman.ashraf@igi.com.pk
Muhammad Saad	Research Analyst	Tel: (+92-21) 111-234-234 Ext: 816	muhammad.saad@igi.com.pk
Umesh Solanki	Database Manager	Tel: (+92-21) 111-234-234 Ext: 974	umesh.solanki@igi.com.pk

Equity Sales

Faisal Jawed Khan	Head of Equities	Tel: (+92-21) 35301779	faisal.jawed@igi.com.pk
Zaeem Haider Khan	Regional Head (North)	Tel: (+92-42) 35777863-70	zaeem.haider@igi.com.pk
Muhammad Naveed	Regional Manager (Islamabad & Upper North)	Tel: (+92-51) 2604861-62	muhammad.naveed@igi.com.pk
Ejaz Rana	Regional Manager (Faisalabad)	Tel: (+92-41) 2540843-45	ejaz.rana@igi.com.pk
Asif Saleem	Branch Manager (RY Khan)	Tel: (+92-68) 5871652-56	asif.saleem@igi.com.pk
Mehtab Ali	Branch Manager (Multan)	Tel: (+92-61) 4512003	mahtab.ali@igi.com.pk
Zeeshan Kayani	Branch Manager (Abbottabad)	Tel: (+92-992) 408243-44	zeeshan.kayani@igi.com.pk
Ihsan Mohammad	Branch Manager (Peshawar)	Tel: (92-91) 5253035	ihsan.mohammad@igi.com.pk

IGI Finex Securities	Limited
-----------------------------	---------

Trading Rights Entitlement Certificate (TREC) Holder of Pakistan Stock Exchange Limited | Corporate member of Pakistan Mercantile Exchange Limited

Head Office

Suite No 701-713, 7th Floor, The Forum, G-20, Khayaban-e-Jami Block-09, Clifton, Karachi-75600 UAN: (+92-21) 111-444-001 | (+92-21) 111-234-234 Fax: (+92-21) 35309169, 35301780

Stock Exchange Office

Room # 134, 3rd Floor, PSX Building, Stock Exchange Road, Karachi. Tel: (+92-21) 32429613-4, 32462651-2, Fax: (+92-21) 32429607

Website: www.igisecurities.com.pk

Lahore Office

Shop # G-009, Ground Floor, Packages Mall Tel: (+92-42) 35777863-70, 35876075-76 Fax: (+92-42) 35763542

Faisalabad Office

Room #: 515-516, 5th Floor, State Life Building, 2- Liaqat Road Tel: (+92-41) 2540843-45 Fax: (+92-41) 2540815

Multan Office

Mezzanine Floor, Abdali Tower, Abdali Road Tel: (92-992) 408243 - 44

Peshawar Office

2nd Floor, The Mall Tower, 35 The Mall Peshawar Cantt. Tel: (92-91) 5253035, 5278448

Islamabad Office

Mezzanine Floor, Office 5, 6 & 7, Kashmir Plaza, Block- B, Jinnah Avenue, Blue Area Tel: (+92-51) 2604861-2, 2604864, 2273439 Fax: (+92-51) 2273861

Rahim Yar Khan Office

Plot # 12, Basement of Khalid Market, Model Town, Town Hall Road Tel: (+92-68) 5871653-6, 5871652 Fax: (+92-68) 5871651

Abbottabad Office

Ground Floor, Al Fatah Shoppinig Center, Opp. Radio Station, Mansehra Road Tel: (+92-99) 2408243 - 44

Sialkot Office

Suite No. 10 & 11, 1st Floor, Soni Square, Mubarik Pura Tel: (+92-52) 3258437, 3258762

IGI Finex Securities Limited Research Analyst(s)

Research Identity Number: BRP009 © Copyright 2018 IGI Finex Securities Limited



