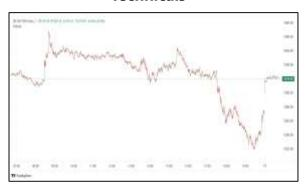
## **Commodities and Indices Market View**

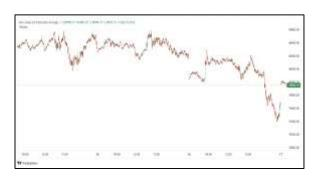
Tuesday, July 22, 2025



### **Technicals**



S&P	RSI (20:80)	Sto Fast
500	69.75%	86.36% 87.99%



Dow	RSI (20:80)	Sto Fast
Jones	59.03%	61.45% 57.48%

### **US Stock Market**

DJIA	S&P 500	NASDAQ
44,323.07	6,305.60	20,974.17
-0.04%	0.14%	0.38%

The S&P 500 and the Nasdaq notched record high closes on Monday, lifted by Alphabet and other megacaps ahead of several earnings reports this week, while investors bet on potential trade deals to blunt economic damage from the Trump administration's global tariffs.

The Nasdaq gained 0.38% to 20,974.18 points, while the Dow Jones Industrial Average declined 0.04% to 44,323.07 points.

The S&P 500 climbed 0.14% to end the session at 6,305.60 points. Seven of the 11 S&P 500 sector indexes rose, led by communication services (.SPLRCL), up 1.9%, followed by a 0.6% gain in consumer discretionary (.SPLRCD)

Volume on U.S. exchanges was relatively heavy, with 19.7 billion shares traded, compared to an average of 17.7 billion shares over the previous 20 sessions.

The S&P 500 posted 17 new highs and 9 new lows; the Nasdaq recorded 97 new highs and 56 new lows.

Major Economic Releases for Today						
Period	Event	GMT	Forecast	Previous		
JUN	ECB Bank Lending Survey	13:00				
JUN	BoE's Governor Bailey speech	14:15				
JUN	Consumer Price Index (MoM) (Jun)	17:30	0.30%	0.10%		
JUN	JN Imports (Jun)					
JUN	Exports (Jun)	3:45				



### **Dow Jones Industrial Average**

At the close in NYSE, the Dow Jones Industrial Average fell 0.04%. The best performers of the session on the Dow Jones Industrial Average were Verizon Communications Inc (NYSE:VZ), which rose 4.04% or 1.65 points to trade at 42.49 at the close. Meanwhile, Nike Inc (NYSE:NKE) added 2.20% or 1.60 points to end at 74.07 and Amazon.com Inc (NASDAQ:AMZN) was up 1.41% or 3.18 points to 229.31 in late trade.

The worst performers of the session were American Express Company (NYSE:AXP), which fell 1.62% or 4.98 points to trade at 302.97 at the close. Travelers Companies (NYSE:TRV) declined 1.03% or 2.73 points to end at 263.24 and Caterpillar Inc (NYSE:CAT) was down 0.88% or 3.64 points to 410.07.

### NASDAQ 100

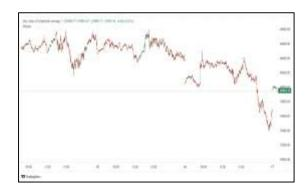
At the close in NYSE, the NASDAQ Composite index climbed 0.38%. The top performers on the NASDAQ Composite were reAlpha Tech Corp (NASDAQ:AIRE) which rose 347.21% to 0.85, INVO Fertility Inc (NASDAQ:IVF) which was up 202.49% to settle at 2.55 and ProMIS Neurosciences Inc (NASDAQ:PMN) which gained 148.89% to close at 1.12.

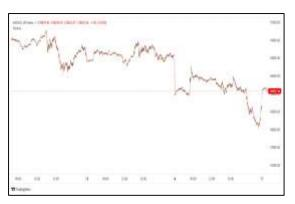
The worst performers were Erayak Power Solution Group Inc (NASDAQ:RAYA) which was down 94.77% to 0.16 in late trade, Garden Stage Ltd (NASDAQ:GSIW) which lost 87.06% to settle at 0.22 and Oceanpal Inc (NASDAQ:OP) which was down 61.59% to 0.63 at the close.

### OIL

Oil prices declined on Tuesday as concerns the brewing trade war between major crude consumers the U.S. and the European Union will curb fuel demand growth by lowering economic activity weighed on investor sentiment.

Brent crude futures fell 52 cents, or 0.75%, to \$68.69 a barrel by 0325 GMT. U.S. West Texas Intermediate crude was at \$66.69 a barrel, down 51 cents, or 0.76%. Both benchmarks settled slightly lower on Monday.













#### **Precious and Base Metals**

Gold prices climbed on Tuesday to their highest point in more than a month, supported by a weaker U.S. dollar and lower Treasury yields, as investors looked for progress in trade talks ahead of an August 1 deadline.

Spot gold was unchanged at \$3,390.69 per ounce, as of 0258 GMT. Earlier in the session, bullion hit its highest level since June 17.

Gold, often considered a safe haven during times of economic uncertainty, tends to do well in a low-interest-rate environment.

Spot silver eased 0.2% to \$38.84 per ounce, platinum added 0.8% to \$1,449.11 and palladium fell 0.2% to \$1,262.89.

## **Traditional Agricultures**

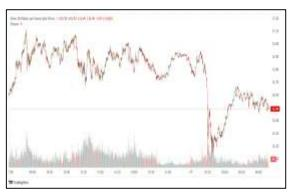
Soybeans failed to see much buying out of the weekend, as contracts were down 9 to 13 cents at the close.

Corn futures closed out the Monday session seeing some slight buying off the midsession lows, though contracts were still 4 to 5 ½ cents in the red. The CmdtyView national average new crop Cash Corn price this morning is \$3.80.

Wheat pushed lower across the three markets on Monday, led by spring wheat. CBT prices were 3 to 4 cents lower across most nearbys. KC contracts were 3 to 4 cents in the red at the close MPLS spring wheat was down 8 to 9 cents.

The Wheat Quality Council Tour is this week and will generate some social media reports on spring wheat prospects.











Future Settlement Price Tuesday, July 22nd , 2 0 2 5					
Instrument	Last	<b>Net Change</b>	High	Low	Volume
S & P 500	6,341.00	-3.75	6,352.00	6,340.50	27,694.00
NASDAQ 100	23,304.50	-37.50	23,367.00	23,297.00	21,689.00
Dow Jones	44,565.00	18.00	44,626.00	44,563.00	2,466.00
Gold	3,401.60	-4.80	3,416.30	3,399.60	28,217.00
Silver	39.06	-0.28	39.32	39.05	6,003.00
Copper	5.64	0.03	5.67	5.56	21,517.00
Crude Oil	65.24	-0.71	65.86	65.19	9,922.00
Platinum	1,495.70	39.10	1,511.40	1,451.30	28,579.00
Palladium	1,302.40	-0.60	1,323.50	1,278.00	4,289.00
Natural Gas	3.34	-0.02	3.36	3.34	1,771.00
Wheat	539-0	-5.00	541-6	538-6	1,206.00
Soy Beans	1026-6	-6.00	1029-4	1026-0	8,754.00
Corn	422-6	-4.00	424-6	422-4	5,752.00

Daily Swings (ThePivotLevels)							
	Trading Range						
Instrument	S3	S2	<b>S1</b>	Pivot	R1	R2	R3
Dow Jones	43,840.21	44,032.40	44,187.30	44379.9	44,534.39	44,726.58	44,881.48
S & P 500	6,252.49	6,268.88	6,282.83	6299.22	6,313.17	6,329.56	6,343.51
NASDAQ 100	22,869.95	22,944.15	23,004.81	23079.43	23,139.66	23,213.87	23,274.52
Gold	3,303.08	3,327.04	3,368.98	3392.4	3,434.88	3,458.84	3,500.78
Silver	37.63	38.00	38.65	39.40	39.66	40.03	40.68
Copper	5.47	5.52	5.57	5.58	5.68	5.73	5.78
Crude Oil	63.99	64.60	65.22	65.22	66.45	67.06	67.68
Platinum	1,401.04	1,426.17	1,461.14	1,486.2	1,521.24	1,546.37	1,581.34
Palladium	1,238.16	1,258.08	1,283.66	1,303.5	1,329.16	1,349.08	1,374.66
Natural Gas	3.07	3.18	3.25	3.36	3.44	3.55	3.63
Wheat	530.16	535.58	538.66	544.08	547.16	552.58	555.66
Cotton	66.76	67.34	67.72	68.30	68.68	69.26	69.64
Corn	412.34	416.17	420.09	423.92	427.84	431.67	435.59

### **Source:** - News & Quotes (Reuters, Investing, Bloomberg, FXStreet, Barchart)

**Disclaimer:** This document has been prepared by IGI Finex Securities Limited and is for information purposes only. Whilst every effort has been made to ensure that all the information (including any recommendations or opinions expressed) contained in this document (the information) is not misleading or unreliable, IGI Finex Securities Limited makes no representation as to the accuracy or completeness of the information. Neither IGI Finex Securities Limited nor any director, officer or employee of IGI Finex Securities Limited shall in any manner be liable or responsible for any loss that may be occasioned as consequence of a party relying on the information. This document takes no account of the investment objectives, financial situation and particular needs of investors, who shall seek further professional advice before making any investment decision. This document and the information may not be reproduced, distributed or published by any recipient for any purpose.





# **Contact Details**

Commodity	v Team
-----------	--------

Mahtab Ali	Branch Manager – Multan	Tel: (+92-61) 4512003	mahtab.ali@igi.com.pk
Asif Saleem	Branch Manager – Rahim Yar Khan	Tel: (+92-68) 5871652-6	asif.saleem@igi.com.pk
Sheikh Muhammad Imran	Trader – Karachi	Tel: (+92-21) 35301684	imran.ahmed@igi.com.pk
Inamullah Shakir	Trader – Islamabad	Tel: (+92-21) 32429613-14	inam.ullah@igi.com.pk
Dil Muhammad	Trader – Lahore	Tel: (+92-41) 2540843-45	dil.muhammad@igi.com.pk
Ehsan Ul Haq	Trader – Lahore	Tel: (+92-42) 3830559-68	ehsan.haq@igi.com.pk
Shakeel Ahmad	Branch Manager – Faisalabad	Tel: (+92-41) 2540843-45	shakeel.ahmad1@igi.com.pk
Zaeem Haider Khan	Head of Commodities	Tel: (+92-21) 35301405	zaeem.haider@igi.com.pk

### **Research Team**

Abdullah Farhan	Head of Research	Tel: (+92-21) 111-234-234	abdullah.farhan@igi.com.pk
		Ext: 912	abdulian.raman@igi.com.pk
Sakina Makati	Research Analyst	Tel: (+92-21) 111-234-234	sakina.makati@igi.com.pk
Sakina iviakati	Research Analyst	Ext: 810	Sakiila.iiiakati@igi.coiii.pk
Laraib Nisar	December Amelyat	Tel: (+92-21) 111-234-234	lamaih minam@ini nama ml
rai ain ivisal	Research Analyst	Ext: 974	laraib.nisar@igi.com.pk

## **IGI Finex Securities Limited**

Trading Rights Entitlement Certificate (TREC) Holder of Pakistan Stock Exchange Limited | Corporate member of Pakistan Mercantile Exchange Limited Website: www.igisecurities.com.pk

### **Head Office**

Suite No 701-713, 7th Floor, The Forum, G-20, Khayaban-e-Jami Block-09, Clifton, Karachi-75600

UAN: (+92-21) 111-444-001 | (+92-21) 111-234-234

Fax: (+92-21) 35309169, 35301780

Lahore	Office
--------	--------

Shop # G-009, Ground Floor, Packages Mall

Tel: (+92-42) 38303560-69

Fax: (+92-42) 38303559

## **Islamabad Office**

3<sup>rd</sup> Floor, Kamran Centre, Block- B, Jinnah Avenue, Blue Area Tel: (+92-51) 2604861-2, 2604864,

2273439

Fax: (+92-51) 2273861

### Faisalabad Office

Office No. 2, 5 & 8, Ground Floor, The Regency International 949, The Mall Faisalabad

Tel: (+92-41) 2540843-45

### **Rahim Yar Khan Office**

Plot # 12, Basement of Khalid Market, Model Town, Town Hall Road Tel: (+92-68) 5871652-3 Fax: (+92-68) 5871651

### **Multan Office**

Mezzanine Floor, Abdali Tower,

Abdali Road

Tel: (92-61) 4512003, 4571183

IGI Finex Securities Limited
© Copyright 2024 IGI Finex Securities Limited

