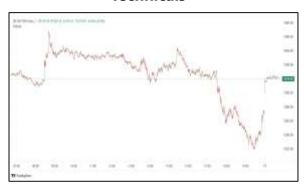
# **Commodities and Indices Market View**

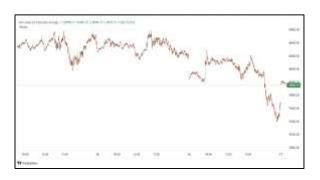
Wednesday, July 23, 2025



### **Technicals**



S&P	RSI (20:80)	Sto Fast
500	70.10%	86.42% 83.44%



Dow	RSI (20:80)	Sto Fast
Jones	61.28%	58.60% 55.80%

# **US Stock Market**

DJIA	S&P 500	NASDAQ
44,502.44	6,309.62	20,892.68
0.40%	0.06%	-0.39%

The S&P 500 eked out a record-high close on Tuesday, following steep losses in General Motors and a gain in Tesla as investors focused on recent and upcoming quarterly reports and watched for signs of progress in U.S. trade discussions.

The S&P 500 climbed 0.06% to end the session at 6,309.62 points. The Nasdaq declined 0.39% to 20,892.69 points, while the Dow Jones Industrial Average rose 0.40% to 44,502.44 points.

Nine of the 11 S&P 500 sector indexes rose, led by healthcare (.SPXHC), up 1.9%, followed by a 1.78% gain in real estate (.SPLRCR).

Volume on U.S. exchanges was relatively heavy, with 18.8 billion shares traded, compared with an average of 17.7 billion shares over the previous 20 sessions.

The S&P 500 posted 21 new highs and 1 new low; the Nasdaq recorded 73 new highs and 41 new lows.

Major Economic Releases for Today						
Period	Event	GMT	Forecast	Previous		
JUL	Existing Home Sales Change (MoM) (Jun)	21:00		18.00%		
JUL	Consumer Confidence (Jul) Prel	21:00	-15.00%	-15.30%		
JUN	Consumer Price Index (MoM) (Jun)	17:30	0.30%	0.10%		
JUN	Imports (Jun)	3:45				
JUN	Exports (Jun)	3:45				



#### **Dow Jones Industrial Average**

At the close in NYSE, the Dow Jones Industrial Average added 0.40%. The best performers of the session on the Dow Jones Industrial Average were Amgen Inc (NASDAQ:AMGN), which rose 3.32% or 9.82 points to trade at 305.69 at the close. Meanwhile, Merck & Company Inc (NYSE:MRK) added 2.90% or 2.30 points to end at 81.61 and Johnson & Johnson (NYSE:JNJ) was up 2.14% or 3.52 points to 167.88 in late trade.

The worst performers of the session were NVIDIA Corporation (NASDAQ:NVDA), which fell 2.55% or 4.37 points to trade at 167.01 at the close. 3M Company (NYSE:MMM) declined 1.13% or 1.72 points to end at 151.10 and International Business Machines (NYSE:IBM) was down 0.97% or 2.75 points to 281.96.

#### **NASDAQ 100**

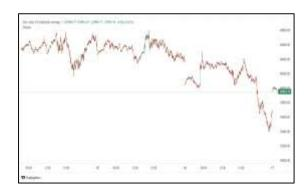
At the close in NYSE, the NASDAQ Composite index declined 0.39%. The top performers on the NASDAQ Composite were Premium Catering Holdings Ltd (NASDAQ:PC) which rose 835.48% to 5.80, Dragonfly Energy Holdings Corp (NASDAQ:DFLI) which was up 95.12% to settle at 0.52 and Fusion Fuel Green PLC (NASDAQ:HTOO) which gained 59.81% to close at 6.84.

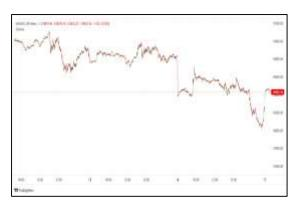
The worst performers were Replimune Group Inc (NASDAQ:REPL) which was down 77.24% to 2.81 in late trade, Oriental Rise Holdings Ltd (NASDAQ:ORIS) which lost 65.82% to settle at 0.16 and reAlpha Tech Corp (NASDAQ:AIRE) which was down 46.82% to 0.45 at the close.

#### OIL

Oil prices edged up in Asian trade on Wednesday after falling for three consecutive sessions as a U.S. trade deal, with Japan signalled progress on tariffs, though gains were capped by fading hopes for a breakthrough at an EU-China summit.

Brent crude futures rose 21 cents, or 0.31%, to \$68.80 a barrel by 0351 GMT. U.S. West Texas Intermediate crude futures gained 17 cents, or 0.26%, at \$65.48 per barrel.









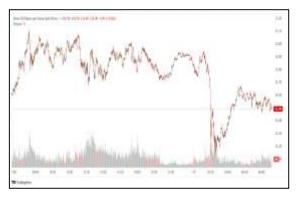


#### **Precious and Base Metals**

Gold eased on Wednesday as risk appetite improved after U.S. President Donald Trump announced a trade deal with Japan ahead of an impending tariff deadline, though a soft dollar and lower Treasury yields capped losses for greenback-priced bullion.

Spot gold was down 0.2% at \$3,423.44 per ounce, as of 0136 GMT, after hitting its highest point since June 16 earlier in the session. U.S. gold futures also slipped 0.2% to \$3,437.70.

Elsewhere, spot silver fell 0.3% to \$39.15 per ounce, platinum dropped 0.3% to \$1,437.83 and palladium slipped 0.8% to \$1,264.96.

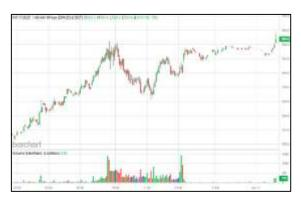


# **Traditional Agricultures**

Soybean futures were off their intraday lows on Tuesday but still settled with losses of fractionally in the new crop months as 2 ½ to 4 ¾ cents in the nerabys. The cmdtyView national average new crop Cash Bean price was down 1/2 cent today at \$9.76 3/4.

Corn futures edged back towards their intraday lows at the Tuesday close, settling with 4 to 5 cent losses. The CmdtyView national average new crop Cash Corn price was down 4 ½ cents on Tuesday at \$3.765.

All three wheat markets closed with gains on Tuesday. Chicago SRW saw gains of 6 to as much as 7 ¼ cents to close out the session. KC contracts were 6 to 7 ½ cents in the green on Turnaround Tuesday. MPLS spring wheat got a recovery on the Tuesday session, with contracts up 3 to 5 ¼ cents at the close.







Fι	Future Settlement Price Wednesday, July 23rd , 2 0 2 5					
Instrument	Last	<b>Net Change</b>	High	Low	Volume	
S & P 500	6,361.75	15.00	6,364.25	6,342.75	47,430.00	
NASDAQ 100	23,244.75	18.50	23,268.00	23,170.25	35,289.00	
Dow Jones	44,842.00	131.00	44,850.00	44,718.00	5,528.00	
Gold	3,436.10	-7.60	3,451.70	3,433.30	34,383.00	
Silver	39.66	0.11	39.80	39.51	9,268.00	
Copper	5.72	0.08	5.77	5.58	26,954.00	
Crude Oil	65.49	0.18	65.78	65.40	10,371.00	
Platinum	1,482.00	-13.70	1,502.00	1,465.90	23,270.00	
Palladium	1,324.40	22.00	1,334.50	1,280.50	3,735.00	
Natural Gas	3.29	0.00	3.30	3.28	2,342.00	
Wheat	549-6	-2.00	551-2	547-6	1,588.00	
Soy Beans	1032-2	0.00	1033-6	1025-4	12,023.00	
Corn	419-0	1.00	419-4	417-4	4,862.00	

Daily Swings (ThePivotLevels)							
	Trading Range						
Instrument	S3	S2	<b>S1</b>	Pivot	R1	R2	R3
Dow Jones	43,931.94	44,121.68	44,222.37	44412.1	44,512.80	44,702.54	44,803.23
S & P 500	6,261.95	6,282.87	6,294.24	6315.16	6,326.53	6,347.45	6,358.82
NASDAQ 100	22,972.33	23,047.63	23,113.85	23113.85	23,255.37	23,330.67	23,396.88
Gold	3,354.48	3,374.69	3,407.08	3427.2	3,459.68	3,479.89	3,512.28
Silver	38.50	38.76	39.19	39.46	39.89	40.15	40.58
Copper	5.44	5.51	5.63	5.70	5.83	5.90	6.03
Crude Oil	63.98	64.40	65.02	65.44	66.06	66.48	67.10
Platinum	1,424.60	1,445.25	1,460.70	1,481.3	1,496.80	1,517.45	1,532.90
Palladium	1,233.34	1,256.92	1,287.34	1,310.9	1,341.34	1,364.92	1,395.34
Natural Gas	3.08	3.14	3.20	3.27	3.32	3.39	3.44
Wheat	522.75	529.75	538.75	545.75	554.75	561.75	570.75
Cotton	67.26	67.53	67.89	68.16	68.52	68.79	69.15
Corn	406.91	411.83	414.91	419.83	422.91	427.83	430.91

### **Source:** - News & Quotes (Reuters, Investing, Bloomberg, FXStreet, Barchart)

**Disclaimer:** This document has been prepared by IGI Finex Securities Limited and is for information purposes only. Whilst every effort has been made to ensure that all the information (including any recommendations or opinions expressed) contained in this document (the information) is not misleading or unreliable, IGI Finex Securities Limited makes no representation as to the accuracy or completeness of the information. Neither IGI Finex Securities Limited nor any director, officer or employee of IGI Finex Securities Limited shall in any manner be liable or responsible for any loss that may be occasioned as consequence of a party relying on the information. This document takes no account of the investment objectives, financial situation and particular needs of investors, who shall seek further professional advice before making any investment decision. This document and the information may not be reproduced, distributed or published by any recipient for any purpose.





# **Contact Details**

Commodity	v Team
-----------	--------

Mahtab Ali	Branch Manager – Multan	Tel: (+92-61) 4512003	mahtab.ali@igi.com.pk
Asif Saleem	Branch Manager – Rahim Yar Khan	Tel: (+92-68) 5871652-6	asif.saleem@igi.com.pk
Sheikh Muhammad Imran	Trader – Karachi	Tel: (+92-21) 35301684	imran.ahmed@igi.com.pk
Inamullah Shakir	Trader – Islamabad	Tel: (+92-21) 32429613-14	inam.ullah@igi.com.pk
Dil Muhammad	Trader – Lahore	Tel: (+92-41) 2540843-45	dil.muhammad@igi.com.pk
Ehsan Ul Haq	Trader – Lahore	Tel: (+92-42) 3830559-68	ehsan.haq@igi.com.pk
Shakeel Ahmad	Branch Manager – Faisalabad	Tel: (+92-41) 2540843-45	shakeel.ahmad1@igi.com.pk
Zaeem Haider Khan	Head of Commodities	Tel: (+92-21) 35301405	zaeem.haider@igi.com.pk

#### **Research Team**

Abdullah Farhan	Head of Research	Tel: (+92-21) 111-234-234	abdullah.farhan@igi.com.pk
Abdullali Falliali		Ext: 912	abdulian.raman@igi.com.pk
Sakina Makati	Research Analyst	Tel: (+92-21) 111-234-234	sakina.makati@igi.com.pk
Sakiiia iviakati	Research Analyst	Ext: 810	Sakiila.iiiakati@igi.coiii.pk
Laraib Nisar	December Amelyst	Tel: (+92-21) 111-234-234	lamaih minam@ini nama ml
Lai div ivisdi	Research Analyst	Ext: 974	laraib.nisar@igi.com.pk

# **IGI Finex Securities Limited**

Trading Rights Entitlement Certificate (TREC) Holder of Pakistan Stock Exchange Limited | Corporate member of Pakistan Mercantile Exchange Limited Website: www.igisecurities.com.pk

#### **Head Office**

Suite No 701-713, 7th Floor, The Forum, G-20, Khayaban-e-Jami Block-09, Clifton, Karachi-75600

UAN: (+92-21) 111-444-001 | (+92-21) 111-234-234

Fax: (+92-21) 35309169, 35301780

Lahore	Office
--------	--------

Shop # G-009, Ground Floor, Packages Mall

Tel: (+92-42) 38303560-69

Fax: (+92-42) 38303559

# **Islamabad Office**

3<sup>rd</sup> Floor, Kamran Centre, Block- B, Jinnah Avenue, Blue Area Tel: (+92-51) 2604861-2, 2604864,

2273439

Fax: (+92-51) 2273861

#### Faisalabad Office

Office No. 2, 5 & 8, Ground Floor, The Regency International 949, The Mall Faisalabad

Tel: (+92-41) 2540843-45

#### **Rahim Yar Khan Office**

Plot # 12, Basement of Khalid Market, Model Town, Town Hall Road Tel: (+92-68) 5871652-3 Fax: (+92-68) 5871651

## **Multan Office**

Mezzanine Floor, Abdali Tower,

Abdali Road

Tel: (92-61) 4512003, 4571183

IGI Finex Securities Limited
© Copyright 2024 IGI Finex Securities Limited

