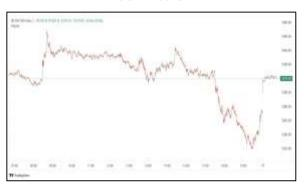
Commodities and Indices Market View

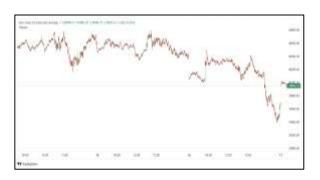
Friday, July 25, 2025



Technicals



S&P 500	RSI (20:80)	Sto Fast
	74.37%	87.01% 90.35%



Dow	RSI (20:80)	Sto Fast
Jones	60.97%	69.15% 79.88%

US Stock Market

DJIA	S&P 500	NASDAQ
44,693.91	6,363.35	21,057.96
-0.70%	+0.07%	+0.18%

The S&P 500 and the Nasdaq notched record high closes on Thursday as robust results from Google parent Alphabet fueled optimism about other heavyweight artificial intelligence stocks, while Tesla slumped after the electric vehicle maker's results disappointed investors.

The S&P 500 crept up 0.07% to end the session at 6,363.35 points. The Nasdaq gained 0.18% to 21,057.96 points, while the Dow Jones Industrial Average declined 0.70% to 44,693.91 points.

Volume on U.S. exchanges was relatively heavy, with 19.9 billion shares traded, compared to an average of 17.8 billion shares over the previous 20 sessions.

Eight of the 11 S&P 500 sector indexes declined, led lower by consumer discretionary (.SPLRCD), down 1.23%, followed by a 0.75% loss in materials (.SPLRCM.

The S&P 500 posted 46 new highs and 6 new lows; the Nasdaq recorded 81 new highs and 44 new lows.

Major Economic Releases for Today						
Period	Event	GMT	Forecast	Previous		
JUL	GfK Consumer Confidence (Jul)	11:05	20.00%	18.00%		
JUL	Tokyo Consumer Price Index (YoY) (Jul)	4:30	2.90%	3.10%		
JUL	Tokyo CPI ex Food, Energy (YoY) (Jul)	4:30	2.90%	3.10%		
JUN	Retail Sales (MoM) (Jun)	11:00	1.20%	-2.70%		
JUL	ECB Main Refinancing Operations Rate	20:15	2.15%	2.15%		



Dow Jones Industrial Average

At the close in NYSE, the Dow Jones Industrial Average fell 0.70%. The best performers of the session on the Dow Jones Industrial Average were Chevron Corp (NYSE:CVX), which rose 1.77% or 2.71 points to trade at 155.83 at the close. Meanwhile, NVIDIA Corporation (NASDAQ:NVDA) added 1.76% or 3.00 points to end at 173.78 and Amazon.com Inc (NASDAQ:AMZN) was up 1.73% or 3.94 points to 232.23 in late trade.

The worst performers of the session were International Business Machines (NYSE:IBM), which fell 7.61% or 21.46 points to trade at 260.56 at the close. Honeywell International Inc (NASDAQ:HON) declined 6.18% or 14.79 points to end at 224.48 and Unitedhealth Group (NYSE:UNH) was down 4.76% or 13.93 points to 278.58.

NASDAQ 100

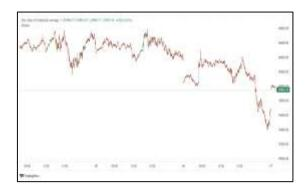
At the close in NYSE, the NASDAQ Composite index climbed 0.18%. The top performers on the NASDAQ Composite were Aeye Inc (NASDAQ:LIDR) which rose 158.41% to 2.92, Healthcare Triangle Inc (NASDAQ:HCTI) which was up 115.48% to settle at 0.05 and Incannex Healthcare Ltd ADR (NASDAQ:IXHL) which gained 60.29% to close at 1.62.

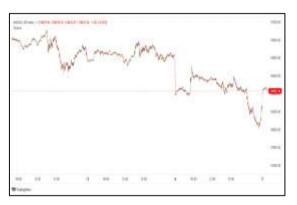
The worst performers were Ten League International Hold Ltd (NASDAQ:TLIH) which was down 75.61% to 1.61 in late trade, DEFSEC Technologies Inc (NASDAQ:DFSC) which lost 41.94% to settle at 4.50 and Garden Stage Ltd (NASDAQ:GSIW) which was down 38.14% to 0.11 at the close.

OIL

Oil prices rose on Friday as trade talk optimism supported the outlook for both the global economy and oil demand, outweighing news of the potential for more oil supply from Venezuela.

Brent crude futures touched a one-week high and was up 29 cents, or 0.42%, at \$69.47 a barrel as of 0310 GMT. U.S. West Texas Intermediate crude futures climbed 29 cents, or 0.44%, to \$66.32.













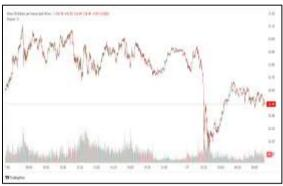
Precious and Base Metals

Gold prices edged lower on Friday, as signs of progress in trade negotiations between the U.S. and its trading partners weighed on safe-haven demand, although an overall weaker dollar limited losses for bullion.

Spot gold was down 0.1% at \$3,363.91 per ounce, as of 0243 GMT. However, bullion has gained 0.4% so far this week. U.S. gold futures fell 0.2% to \$3,365.50.

Spot silver rose 0.2% at \$39.14 per ounce and was on track for a weekly gain, up 2.5% for the week. Platinum eased 0.2% to \$1,407.10 and palladium climbed 0.9% to \$1,238.73.

The state of the s



Traditional Agricultures

Soybeans saw mixed trade at Thursday's close with August down 1 ½ cents and other contracts fractionally to 2 cents higher. The cmdtyView national average new crop Cash Bean price was up 1 1/4 cents at \$9.73 1/4.

Corn futures rounded out the Thursday session with contracts up 3 to 4 cents at the close. The CmdtyView national average new crop Cash Corn price was up 3 cents at \$3.78. Export Sales data showed a total of 643,060 MT of 2024/25 corn sold in the week ending on July 17.

The wheat complex posted mixed trade on Thursday. Chicago SRW futures were steady to a penny higher at the close. KC contracts were the strong point for the complex, up 3 to 5 cents higher. MPLS spring wheat saw weakness on Thursday, with contracts down 2 to 3 cents.







Future Settlement Price Friday, July 25th , 2 0 2 5						
Instrument	Last	Net Change	High	Low	Volume	
S & P 500	6,411.75	10.25	6,421.25	6,404.75	30,065.00	
NASDAQ 100	23,399.75	22.25	23,441.75	23,385.00	20,459.00	
Dow Jones	44,980.00	81.00	45,035.00	44,922.00	2,389.00	
Gold	3,362.90	-10.60	3,376.60	3,360.00	22,954.00	
Silver	39.24	0.02	39.52	39.20	7,042.00	
Copper	5.82	0.10	5.93	5.72	37,274.00	
Crude Oil	66.16	0.13	66.49	66.05	11,175.00	
Platinum	1,453.80	-28.20	1,492.50	1,450.00	26,473.00	
Palladium	1,326.90	2.50	1,356.00	1,308.00	4,005.00	
Natural Gas	3.15	0.01	3.17	3.14	2,168.00	
Wheat	540-4	-1.00	544-0	539-6	1,436.00	
Soy Beans	1023-6	-4.00	1028-2	1023-0	4,604.00	
Corn	420-2	-4.00	422-0	420-0	4,393.00	

Daily Swings (ThePivotLevels)							
	Trading Range						
Instrument	S3	S2	S1	Pivot	R1	R2	R3
Dow Jones	44,381.98	44,510.21	44,760.25	44888.8	45,138.52	45,266.75	45,516.79
S & P 500	6,287.57	6,302.53	6,330.72	6345.68	6,373.87	6,388.83	6,417.02
NASDAQ 100	22,884.37	22,942.42	23,052.41	23110.45	23,220.44	23,278.48	23,388.47
Gold	3,305.06	3,330.13	3,350.96	3376.03	3,396.86	3,421.93	3,442.76
Silver	38.23	38.58	38.96	39.31	39.69	40.04	40.42
Copper	5.58	5.68	5.75	5.86	5.93	6.03	6.11
Crude Oil	64.51	64.92	65.57	65.98	66.63	67.04	67.69
Platinum	1,388.80	1,404.10	1,427.40	1,442.7	1,466.00	1,481.30	1,504.60
Palladium	1,211.84	1,249.17	1,270.84	1,308.1	1,329.84	1,367.17	1,388.84
Natural Gas	2.96	3.01	3.06	3.11	3.16	3.21	3.26
Wheat	524.34	529.67	535.34	540.67	546.34	551.67	557.34
Cotton	67.56	67.90	68.31	68.65	69.06	69.40	69.81
Corn	412.34	414.92	417.84	420.42	423.34	425.92	428.84

Source: - News & Quotes (Reuters, Investing, Bloomberg, FXStreet, Barchart)

Disclaimer: This document has been prepared by IGI Finex Securities Limited and is for information purposes only. Whilst every effort has been made to ensure that all the information (including any recommendations or opinions expressed) contained in this document (the information) is not misleading or unreliable, IGI Finex Securities Limited makes no representation as to the accuracy or completeness of the information. Neither IGI Finex Securities Limited nor any director, officer or employee of IGI Finex Securities Limited shall in any manner be liable or responsible for any loss that may be occasioned as consequence of a party relying on the information. This document takes no account of the investment objectives, financial situation and particular needs of investors, who shall seek further professional advice before making any investment decision. This document and the information may not be reproduced, distributed or published by any recipient for any purpose.





Contact Details

Commodity Team

Zaeem Haider Khan	Head of Commodities	Tel: (+92-21) 35301405	zaeem.haider@igi.com.pk
Shakeel Ahmad	Branch Manager – Faisalabad	Tel: (+92-41) 2540843-45	shakeel.ahmad1@igi.com.pk
Ehsan Ul Haq	Trader – Lahore	Tel: (+92-42) 3830559-68	ehsan.haq@igi.com.pk
Dil Muhammad	Trader – Lahore	Tel: (+92-41) 2540843-45	dil.muhammad@igi.com.pk
Inamullah Shakir	Trader – Islamabad	Tel: (+92-21) 32429613-14	inam.ullah@igi.com.pk
Sheikh Muhammad Imran	Trader – Karachi	Tel: (+92-21) 35301684	imran.ahmed@igi.com.pk
Asif Saleem	Branch Manager – Rahim Yar Khan	Tel: (+92-68) 5871652-6	asif.saleem@igi.com.pk
Mahtab Ali	Branch Manager – Multan	Tel: (+92-61) 4512003	mahtab.ali@igi.com.pk

Research Team

Abdullah Farhan	Head of Research	Tel: (+92-21) 111-234-234	abdullah.farhan@igi.com.pk	
ADUUIIdii Fallidii	nead of Research	Ext: 912		
Sakina Makati	Research Analyst	Tel: (+92-21) 111-234-234	sakina makati@isi sam ak	
Sakifia iviakati		Ext: 810	sakina.makati@igi.com.pk	
Laraib Nisar	December Analyst	Tel: (+92-21) 111-234-234	laraih nisar@igi sam nk	
Lai ain ivisai	Research Analyst	Ext: 974	laraib.nisar@igi.com.pk	

IGI Finex Securities Limited

Trading Rights Entitlement Certificate (TREC) Holder of Pakistan Stock Exchange Limited | Corporate member of Pakistan Mercantile Exchange Limited Website: www.igisecurities.com.pk

Head Office

Suite No 701-713, 7th Floor, The Forum, G-20, Khayaban-e-Jami Block-09, Clifton, Karachi-75600

UAN: (+92-21) 111-444-001 | (+92-21) 111-234-234

Fax: (+92-21) 35309169, 35301780

La	no	re	UT	TI	ce

Shop # G-009, Ground Floor, Packages Mall

Tel: (+92-42) 38303560-69

Fax: (+92-42) 38303559

: Islamabad Office

3rd Floor, Kamran Centre, Block- B, Jinnah Avenue, Blue Area Tel: (+92-51) 2604861-2, 2604864,

2273439

Fax: (+92-51) 2273861

Faisalabad Office

Office No. 2, 5 & 8, Ground Floor, The Regency International 949, The Mall Faisalabad

Tel: (+92-41) 2540843-45

Rahim Yar Khan Office

Plot # 12, Basement of Khalid Market, Model Town, Town Hall Road Tel: (+92-68) 5871652-3 Fax: (+92-68) 5871651

Multan Office

Mezzanine Floor, Abdali Tower,

Abdali Road

Tel: (92-61) 4512003, 4571183

IGI Finex Securities Limited
© Copyright 2024 IGI Finex Securities Limited

